

Monthly Digest- September 2022

**Contact Statistician:** Zibo Albert **Email:** zalbert@statsbots.org.bw

Private Bag 0024 Gaborone

Tel: 3671300 Fax: 3952201 Toll Free: 0800 600 200 Private Bag F193, City of Francistown

Tel: 241 5848, Fax: 241 7540 Private Bag 32 Ghanzi

**Tel:** 371 5723 **Fax:** 659 7506

Private Bag 47 Maun

**Tel:** 371 5716 **Fax:** 686 4327

**E-mail:** info@statsbots.org.bw Website: http://www.statsbots.org.bw



# **TABLE OF CONTENTS**

Pre	face		3
Exe	cutive Su	ummary	4
1.0	1.1 Data 1.2 Impo	ade 1 Revisions orts Exports	5 5
2.0	2.1 Princ	y Principal Commodity Groups ipal Importsipal Exports	7
3.0	3.1 Imp	n Of Tradeorts by Major Trading Partner Countries and Regions	9
4.0	Imports	and Exports by Top Imported and Exported Commodities	11
5.0	Imports o	and Exports by Mode of Transport	11
	-		
6.0	Annexur	e	∠
	7.1 Tim 7.2 Co	e of Recording of Trade	23 23
Tab	ole A:	Data Revision: April and May 2022 (Million Pula)	5
Tab Tab Tab Tab Tab	ole B: ole 1.0: ole 2.1: ole 2.2: ole 2.3: ole 3.1A:	Imports and Total Exports by Mode of Transport – June 2022 (Million Pula)	11 .12 13 14
Tab	le 3.1B:	Principal Imports Commodity Groups as a percentage of Total Imports at Country and Regional Level – June 2022	17
Tab	le 3.2A:	Total Exports by Country, Region and Principal Commodity Groups – June 2022 (Million Pula)	
	le 3.2B:	Principal Exports Commodity Groups as a Percentage of Total Exports at Country and Regional Level – June 2022	.19
	le 4.1 A:	Top 100 Imported Goods- June 2022 (Million Pula)	
	le 4.1 B:	· · · · · · · · · · · · · · · · · · ·	

# LIST OF CHARTS

Chart	1.0: Total International Merchandise Trade – January 2020 to June 2022 (Million Pula)	6
	2.1: Composition of Principal Imports- June 2022.	
	2.2: Composition of Principal Exports– June 2022	
	3.1: Imports by Major Trading Partner Countries – June 2022	
	3.2: Exports by Major Trading Partner Countries – June 2022	
	B: Imports and Total Exports by Mode of Transport – June 2022	

#### **Preface**

This report is a revision of the original. The revision is in Table 2.3: Diamonds Trade – January 2020 to June 2022 in Million Pula. It was realised that the labels for exports and imports were swapped, hence the need for correction.

International Merchandise Trade Statistics play a crucial role in the world economy. It is an account of all transactions of goods between a country and its trading partners. The account measures the value and quantity of goods that add to or subtract from the stock of material resources of a country, by entering (imports) or leaving (exports) its economic territory. Therefore, trade statistics remain one of the major indicators of the performance of a country's economy and its competitiveness in the world market.

The monthly International Merchandise Trade Statistics are used extensively in the compilation of national accounts and balance of payments. Furthermore, these statistics are used by government institutions and other stakeholders for trade negotiations and other various purposes.

This publication outlines Botswana's monthly International Merchandise Trade Statistics (IMTS) for June 2022. It shows summaries of total international merchandise trade as presented in **Table 1.0**. Trade by principal commodity groups is presented in **Table 2.1** for imports and **Table 2.2** for exports, while **Table 2.3** gives trade on diamonds only. The direction of trade appears in **Table 3.1A** (imports) and **Table 3.2A** (total exports). Major trading partner countries by commodity groups, as a percentage of trade at region or country level, for June 2022 are presented in **Table 3.1B** for imports and **Table 3.2B** for exports. **Table 4.1A** presents statistics on most imported commodities during June 2022, while exports are given in **Table 4.1B**.

Changes in data for the corresponding months in the current versus previous digests may be attributed to data from transactions that had deferred customs duty assessments. The data for such transactions would only be available at a later stage after customs duty assessments have been completed.

For more information, contact the Directorate of Stakeholder Relations at 3671300. All Statistics Botswana publications are available on the website at www.statsbots.org.bw and at the Statistics Botswana Information Resource Centre (Head Office, Gaborone).

I sincerely thank all stakeholders involved in the formulation of this monthly digest, for their continued support and feedback, as we strive to serve users of our products and services.

Dr Burton S. Mguni Statistician General September 2022

## **Executive Summary**

This International Merchandise Trade Statistics (IMTS) monthly digest provides a summary of trade statistics on Botswana's total imports and exports of goods for June 2022.

Total imports were valued at P8, 419.4 million during June 2022, giving a decrease of 1.6 percent from the revised May 2022 value of P8, 552.0 million. Total exports during the same month stood at P10, 354.9 million, displaying an increase of 14.7 percent from the revised May 2022 value of P9, 031.5 million

The leading import commodity groups during the reporting period were Food, Beverages & Tobacco with 26.7 percent, followed by Fuel with 20.4 percent contribution to total imports. These were followed by Machinery & Electrical Equipment and Diamonds with contributions of 12.2 percent and 10.9 percent, to total imports respectively, during the month under review. Diamonds, Copper and Machinery & Electrical Equipment contributed 89.4 percent, 2.4 percent and 2.1 percent to total exports in that order, during the reference month.

In June 2022, imports from **SACU** made a contribution of 64.1 percent, whilst those from **Asia** and the **EU** accounted for 11.9 percent and 2.5 percent of total imports respectively. Imports from South Africa accounted for 58.8 percent of total imports. Brazil, Namibia, India, and Canada provided imports representing 11.4 percent, 5.0 percent, 4.9 percent and 4.6 percent, respectively.

In June 2022, exports destined to Asia, the **EU** and **SACU** accounted for 67.0 percent, 17.4 percent and 12.3 percent of the total exports, respectively. The **UAE**, Belgium and India received exports representing 28.3 percent, 17.3 percent and 15.9 percent of the monthly total, respectively. South Africa received exports accounting for 10.5 percent of the monthly total.

During the current period, imports by Road accounted for 81.1 percent whereas those entering the country by Air and Rail represented 10.5 percent and 8.4 percent, respectively. Exports by Air accounted for 90.4 percent of total exports, while those by Road and Rail transport represented 9.1 percent and 0.4 percent, respectively.

#### 1.0 Total Trade

Total merchandise trade refers to imports, domestic exports, re-exports and trade balance. Discussions are based on June 2022, which is also referred to as the reference period, the period under review or the current month, throughout the digest.

#### 1.1 Data Revision

The current monthly digests are based on preliminary figures as regards the reference period. Revisions on the monthly data are subsequently made when new information becomes available. Revisions are made on a monthly basis, when monthly data files are uploaded into the database, bringing additional information for previous months. In some instances, revisions are negligible while significant in others.

In June 2022, transactions for April 2022 and May 2022 had late customs duty assessments. **Table A** shows revised data for the affected months, comparing figures as at the May 2022 Digest and the current. May 2022 imports were revised up by 2.0 percent (P171.2 million). Total Exports for May 2022 rose by 1.9 percent (P167.4 million). Revisions for April data were minimal as displayed in **Table A**.

Table A: Data Revision: April and May 2022 (Million Pula)

Period	As at	May 2022	Digest	As at J	une 2022 [	Digest		Difference		Difference as %				
Indicators	Imports (CIF)	Total Exports	Trade Balance											
April	6,971.1	6,528.2	(442.9)	6,974.9	6,584.6	(390.3)	3.8	56.4	52.5	0.1	0.9	(11.9)		
May	8,380.9	8,864.2	483.3	8,552.0	9,031.5	479.5	171.2	167.4	(3.8)	2.0	1.9	(0.8)		

<sup>()</sup> denotes negative

## 1.2 Imports

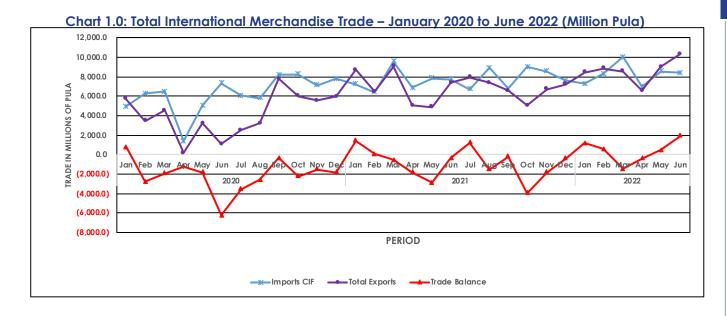
Imports are valued at Cost, Insurance & Freight (CIF), which includes the cost of the commodity, insurance and freight charges, but excludes customs or any other duties paid on arrival. During June 2022, imports were valued at P8, 419.4 million, representing a decline of 1.6 percent (P132.7 million) from the revised May 2022 figure of P8, 552.0 million. The decline was mainly due to a decrease in Diamonds imports by P1, 826.9 million (66.6 percent), as displayed in Table 2.1.

## 1.3 Total Exports

In June 2022, Botswana's total export value went up by 14.7 percent (P1, 323.3 million), from the revised May 2022 figure of P9, 031.5 million to P10, 354.9 million. The increase is attributed largely to the rise in Diamonds exports, by 17.4 percent (P1, 372.8 million) from the revised May 2022 value of P7, 883.0 million to P9, 255.8 million.

#### 1.4 Trade Balance

Botswana recorded a trade surplus of P1, 935.5 million in June 2022. **Chart 1.0** displays the graphical presentation of the trade balance from January 2020 to June 2022. This is the third consecutive surplus and by far the highest since January 2022.



## 2.0 Trade By Principal Commodity Groups

Principal commodity groups refer to selections of related commodities grouped together to form major groups. Commodities forming a group may be of related chapters or commodities, for example 'Vehicles & Transport Equipment' combines vehicles and other equipment used for transport purposes.

In cases where it becomes a challenge to come up with further groups of related chapters or commodities, the remaining commodities are grouped together under the general category called 'Other'. This occurs when a commodity group's contribution to the total is minimal.

### 2.1 Principal Imports

Botswana received imports valued at P8, 419.4 million in June 2022. During this period Botswana's top imports were Food, Beverages & Tobacco; Fuel; Machinery & Electrical Equipment and Diamonds. Food, Beverages & Tobacco imports represented 26.7 percent (P2, 250.5 million) of total imports, while Fuel and Machinery & Electrical Equipment imports accounted for 20.4 percent (P1, 719.9 million) and 12.2 percent (P1, 029.9 million) respectively. Diamonds imports represented 10.9 percent (P915.8 million) of total imports. Contributions made by other commodity groups are illustrated in **Table 2.1** and **Chart 2.1**.

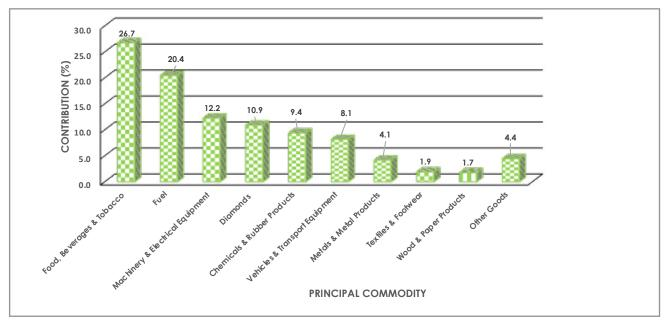


Chart 2.1: Composition of Principal Imports-June 2022

Note: 'Other Goods' here includes any other goods not displayed as in Table 2.1

# 2.2 Principal Exports

In June 2022, Botswana exported merchandise valued at P10, 354.9 million. The Diamonds group accounted for 89.4 percent (P9, 255.8 million), followed by Copper with 2.4 percent (P252.0 million). Machinery & Electrical Equipment contributed 2.1 percent (P219.7 million) of monthly total exports. Contributions made by other commodity groups are presented in **Table 2.2** and **Chart 2.2**.

90.0 0.08 70.0 CONTRIBUTION (%) 0.06 50.0 40.0 30.0 0.9 3.9 10.0 TTTV 0.0 Machinery & Electrical Live Cattle Salt & Soda Ash Other Goods Diamonds Copper PRINCIPAL COMMODITY

Chart 2.2 Composition of Principal Exports – June 2022

Note: 'Other Goods' here includes any other goods not displayed as in Table 2.2

The direction of Trade analyses the value of merchandise trade between the compiling country and the major trading partners. As a result the direction of trade discusses the last known destination for exports and sources of imports. Only major trading partners are considered individually, while smaller trading partners are grouped together under a general category. Trade by major trading partner countries, regions and principal commodity groups for imports and exports, during June 2022 appears in **Table 3.1A** and **Table 3.2A**, respectively. **Table 3.1B** (imports) and **Table 3.2B** (exports) show percentage distributions for major sources and destinations by principal commodity groups during the same month.

### 3.1 Imports by Major Trading Partner Countries and Regions

Botswana imported goods worth P8, 419.4 million in June 2022, with the **SACU** region contributing 64.1 percent (P5, 400.2 million) to the total. The top most imported commodity groups from the customs union were; Fuel and Food, Beverages & Tobacco with contributions of 31.2 percent (P1, 683.7 million) and 21.8 percent (P1, 177.5 million) respectively. Machinery & Electrical Equipment contributed 13.1 percent (P708.6 million) to imports from the region during the period, refer to **Table 3.1A** and **Table 3.1B**.

South Africa supplied imports representing 58.8 percent (P4, 950.8 million) of total imports during the current month. Fuel; Food, Beverages & Tobacco and Machinery & Electrical Equipment contributed 26.9 percent (P1, 329.7 million), 23.2 percent (P1, 148.1 million) and 14.3 percent (P705.6 million) respectively, to total imports from that country. Chemicals & Rubber Products, followed with 11.9 percent (P588.1 million). Namibia contributed 5.0 percent (P419.6 million) to the overall imports during the period under review. Imports from Namibia were mostly Fuel at 84.2 percent (P353.4 million) of imports from that country.

Imports from Asia were valued at P1, 000.8 million, accounting for 11.9 percent of total imports during the reference period. The major commodity groups imported from the block were Diamonds, Machinery & Electrical Equipment and Food, Beverages & Tobacco with contributions of 38.2 percent (P381.8 million), 18.9 percent (P189.6 million) and 16.9 percent (P169.1 million) of total imports, respectively (tables 3.1A & 3.1B). India and Japan contributed 4.9 percent (P416.5 million) and 2.7 percent (P229.4 million) of total imports respectively.

In June 2022, Botswana received imports worth P211.0 million from the **EU**, translating to 2.5 percent of total imports. The major commodity group imported from the **EU** was Diamonds, at 47.3 percent (P99.8 million) of all imports from the union. Machinery & Electrical Equipment and Chemicals & Rubber Products contributed 26.9 percent (P56.8 million) and 15.3 percent (P32.4 million) respectively.

Brazil supplied imports worth P957.6 million, representing 11.4 percent of Botswana's total imports during the current period. Imports from Brazil were mainly Food, Beverages & Tobacco, specifically Sugars & sugar confectionery at 91.2 percent (P873.7 million) of imports from that country. Canada contributed 4.6 percent (P389.3 million) of total imports, of which 97.2 percent (P378.5 million) were diamonds. Sources of imports during June 2022 can be viewed in **Table 3.1 A** and **Chart 3.1**.

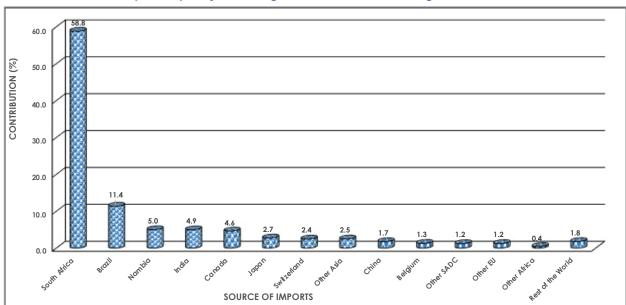


Chart 3.1: Imports by Major Trading Partner Countries & Regions – June 2022

'Rest of the World' includes all other Countries or Regions not specified as in Table 3.1

## 3.2 Exports by Major Trading Partner Countries and Regions

Export destinations for Botswana lie in Asia, Europe as well as the **SACU** region. During the reference period Asia was the top destination for Botswana exports, having received 67.0 percent (P6, 942.0 million) of total exports. These exports were mainly destined for the **UAE** and India, having received 28.3 percent (P2, 926.8 million) and 15.9 percent (P1, 642.4 million) of total exports, respectively. Diamonds and Copper were the major commodity groups exported to Asia during the current period as shown in **Table 3.2A** and **Table 3.2B**.

The **EU** received exports amounting to P1, 802.0 million, accounting for 17.4 percent of total exports. Belgium received almost all the exports destined to the union, acquiring 99.2 percent (P1, 787.6 million) of total exports destined for the **EU** during the month. The Diamonds group was the main commodity group exported to the **EU**, at 99.2 percent (P1, 787.2 million) as displayed in **Table 3.2A** and **Table 3.2B**.

In June 2022, exports destined to the **SACU** region amounted to P1, 269.1 million, accounting for 12.3 percent of total exports. Diamonds, Machinery & Electrical Equipment and Live Animals accounted for 44.0 percent (P559.0 million), 15.2 percent (P192.9 million) and 10.5 percent (P133.7 million) of total exports to the customs union (**Table 3.2A** and **Table 3.2B**). South Africa and Namibia received 10.5 percent (P1, 091.7 million) and 1.7 percent (P176.6 million) of total exports respectively, during the month under review (**Table 3.2A**).

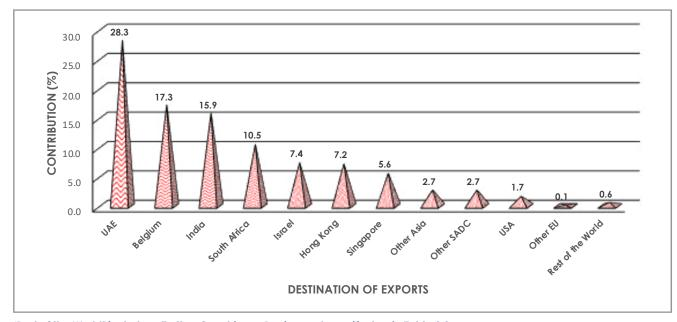


Chart 3.2: Exports by Major Trading Partner Countries & Regions – June 2022

'Rest of the World' includes all other Countries or Regions not specified as in Table 3.2

## 4.0 Imports and Exports by Top imported and Exported Commodities

The top traded commodities for both flows are presented in **Table 4.1A** for imports and **Table 4.1B** for exports. This is intended to present the most traded goods with a view to guiding users on opportunities to produce commodities for import substitution or possible exportation.

# 5.0 Imports and Exports by Mode of Transport

For the purposes of compilation of International Merchandise Trade Statistics, mode of transport refers to the method used for the carriage of goods in and out of the country. These statistics are predominantly collected to be used as guidance in formulating transport policy and monitoring international transport routes, as transport is critical for trade facilitation. Modes of transport mainly used in Botswana for international merchandise trade are Air, Road and Rail. Table B presents statistics relating to modes of transport while **Chart** B gives the graphical illustration.

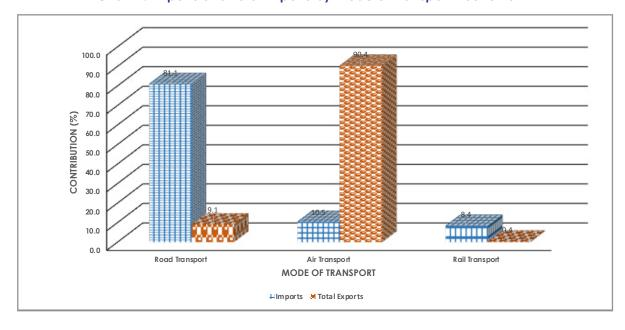
In June 2022, goods exported by Air amounted to P9, 365.5 million, representing 90.4 percent of total exports. Those transported by Road and Rail accounted for 9.1 percent (P945.9 million) and 0.4 percent (P42.6 million) respectively.

During the month under review, Imports representing 81.1 percent (P6, 826.2 million) of the monthly total were transported into the country by Road while those conveyed by Air and Rail accounted for 10.5 percent (P882.1 million) and 8.4 percent (P710.4 million) respectively.

Table B: Imports and Total Exports by Mode of Transport – June 2022 (Million Pula)

	Imports		Total Exp	orts
Mode of Transport	Value	%	Value	%
Road	710.4	8.4	42.6	0.4
Air	6,826.2	81.1	945.9	9.1
Rail	882.1	10.5	9,365.5	90.4
Other	0.6	0.0	0.8	0.0
Total	8,419.4	100.0	10,354.9	100.0

Chart B: Imports and Total Exports by Mode of Transport – June 2022



# **6.0 ANNEXURE**

Table 1.0 : Total Merchandise Trade - January 2020 to June 2022 (Million Pula)

Period \ Indicators	Imports CIF	Imports FOB	Freight	Insurance	Domestic Exports	Re-Exports	Total Exports	Trade Balance
Jan_2020	4,959.8	4,736.7	222.2	0.9	5,707.4	9.2	5,716.7	756.9
Feb	6,270.6	5,999.2	270.0	1.4	3,465.9	0.6	3,466.5	(2,804.1)
Mar	6,445.2	6,179.5	264.2	1.4	4,517.8	0.2	4,518.0	(1,927.2)
Q1	17,675.6	16,915.4	756.5	3.7	13,691.1	10.1	13,701.1	(3,974.4)
Apr	1,383.2	1,295.1	87.7	0.4	173.0	0.1	173.0	(1,210.2)
May	5,030.6	4,792.5	237.5	0.6	3,198.2	0.1	3,198.3	(1,832.3)
Jun	7,335.5	7,082.8	251.7	1.0	1,071.6	0.2	1,071.8	(6,263.7)
Q2	13,749.3	13,170.5	576.8	2.0	4,442.8	0.3	4,443.1	(9,306.2)
Jul	6,039.9	5,747.9	290.7	1.3	2,471.5	0.2	2,471.7	(3,568.1)
Aug	5,786.7	5,564.8	220.6	1.4	3,196.2	1.1	3,197.3	(2,589.4)
Sep	8,171.6	7,932.4	238.0	1.1	7,798.8	0.4	7,799.2	(372.4)
Q3	19,998.2	19,245.2	749.3	3.7	13,466.6	1.7	13,468.3	(6,529.9)
Oct	8,258.5	7,994.7	262.7	1.0	6,007.7	0.7	6,008.4	(2,250.0)
Nov	7,099.5	6,824.7	272.6	2.1	5,552.0	0.0	5,552.0	(1,547.4)
Dec	7,783.4	7,485.0	296.6	1.8	5,941.9	0.6	5,942.5	(1,840.9)
Q4	23,141.3	22,304.4	832.0	5.0	17,501.6	1.4	17,502.9	(5,638.4)
Total_2020	74,564.4	71,635.5	2,914.6	14.4	49,102.0	13.5	49,115.5	(25,448.9)
Jan_2021	7,250.7	6,987.7	261.6	1.4	8,688.2	0.3	8,688.5	1,437.8
Feb	6,401.9	6,130.6	269.7	1.6	6,443.6	0.0	6,443.6	41.7
Mar	9,580.1	9,228.0	350.7	1.4	9,039.6	0.0	9,039.6	(540.5)
Q1	23,232.8	22,346.3	882.0	4.5	24,171.4	0.4	24,171.7	939.0
Apr	6,856.3	6,563.8	291.2	1.3	5,030.5	0.0	5,030.5	(1,825.8)
May	7,815.4	7,523.5	290.5	1.4	4,898.1	0.0	4,898.1	(2,917.3)
Jun	7,723.4	7,451.1	270.7	1.6	7,367.8	0.9	7,368.8	(354.7)
Q2	22,395.1	21,538.4	852.4	4.3	17,296.4	0.9	17,297.3	(5,097.8)
Jul	6,705.5	6,428.4	275.9	1.3	7,930.1	0.2	7,930.3	1,224.8
Aug	8,903.5	8,561.0	340.8	1.7	7,367.5	0.0	7,367.5	(1,536.0)
Sep	6,751.3	6,473.1	276.6	1.6	6,553.6	1.9	6,555.5	(195.8)
Q3	22,360.3	21,462.5	893.4	4.5	21,851.3	2.0	21,853.3	(507.0)
Oct	9,002.9	8,649.4	351.0	2.5	5,029.7	0.7	5,030.5	(3,972.4)
Nov	8,545.1	8,193.0	349.8	2.3	6,700.6	4.3	6,704.9	(1,840.3)
Dec	7,607.0	7,263.8	341.6	1.7	7,199.2	5.5	7,204.7	(402.3)
Q4	25,155.1	24,106.2	1,042.5	6.4	18,929.5	10.5	18,940.0	(6,215.0)
Total_2021	93,143.3	89,453.3	3,670.3	19.7	82,248.6	13.9	82,262.4	(10,880.8)
Jan_2022	7,285.4	6,971.6	311.9	1.9	8,445.3	0.0	8,445.3	1,159.9
Feb	8,273.8	7,933.5	338.0	2.3	8,840.3	0.1	8,840.3	566.6
Mar	10,008.3	9,614.0	391.8	2.4	8,544.1	0.3	8,544.4	(1,463.9)
Q1	25,567.5	24,519.1	1,041.8	6.6	25,829.6	0.3	25,830.0	262.5
Apr	6,974.9	6,668.3	304.7	1.9	6,584.6	0.0	6,584.6	(390.3)
May	8,552.0	8,230.3	320.1	1.7	9,031.5	0.1	9,031.5	479.5
Jun	8,419.4	7,906.4	511.2	1.8	10,354.7	0.2	10,354.9	1,935.5
Q2	23,946.3	22,805.0	1,136.0	5.4	25,970.7	0.3	25,971.0	2,024.7

Table 2.1 : Principal Imports Commodity Groups - January 2020 toJune 2022 (Million Pula)

Period \ HS	Chemicals & Rubber Products	Diamonds	Food, Beverages & Tobacco	Fuel	Furniture	Machinery & Electrical Equipment	Metal & Metal Products	Salt Ores & Related Products	Textiles & Footwear	Vehicles & Transport Equipment	Wood & Paper Products	Other Goods	Total Goods
Jan_2020	520.6	751.4	801.1	1,037.3	54.6	761.7	207.1	60.6	93.8	382.7	116.8	172.0	4,959.8
Feb	527.0	1,144.8	823.5	731.1	71.8	868.0	282.3	71.5	154.3	820.2	149.6	626.5	6,270.6
Mar	619.2	1,672.4	865.8	1,080.7	65.3	864.0	249.2	53.9	148.9	466.2	128.5	231.2	6,445.2
Q1	1,666.8	3,568.6	2,490.4	2,849.1	191.7	2,493.8	738.6	186.0	397.0	1,669.0	394.9	1,029.7	17,675.6
Apr	273.4	0.0	521.2	208.9	5.8	193.3	34.8	5.7	32.7	18.2	34.7	54.4	1,383.2
May	537.8	974.1	573.8	1,011.8	33.8	486.6	148.1	30.6	117.0	792.6	86.5	237.8	5,030.6
Jun	665.6	3,426.7	670.4	548.0	65.8	766.5	229.3	59.4	122.9	462.3	126.0	192.8	7,335.5
Q2	1,476.8	4,400.8	1,765.4	1,768.7	105.5	1,446.4	412.2	95.7	272.6	1,273.1	247.2	485.1	13,749.3
Jul	639.4	942.4	783.8	1,725.3	57.2	664.4	263.0	62.0	105.8	467.5	129.6	199.4	6,039.9
Aug	556.3	1,734.4	786.0	722.3	69.3	633.4	241.1	71.5	128.8	396.3	125.6	321.7	5,786.7
Sep	686.1	3,848.5	912.0	613.9	73.5	723.0	273.5	65.0	146.5	438.5	148.7	242.4	8,171.6
Q3	1,881.7	6,525.3	2,481.9	3,061.5	200.0	2,020.7	777.6	198.6	381.1	1,302.3	403.9	763.5	19,998.2
Oct	633.4	3,545.1	942.8	737.8	89.0	887.0	349.9	72.6	150.1	437.1	145.1	268.5	8,258.5
Nov	667.5	2,255.0	943.2	652.7	80.1	829.0	390.6	65.5	173.5	618.1	163.4	260.9	7,099.5
Dec	673.0	2,775.8	897.5	599.6	70.6	625.5	333.9	62.7	121.0	1,155.4	151.2	317.2	7,783.4
Q4	1,973.9	8,575.9	2,783.6	1,990.1	239.6	2,341.5	1,074.4	200.9	444.6	2,210.6	459.7	846.6	23,141.3
Total_2020	6,999.2	23,070.6	9,521.2	9,669.4	736.8	8,302.4	3,002.8	681.2	1,495.3	6,455.0	1,505.7	3,124.9	74,564.4
Jan_2021	550.6	3,348.0	852.0	653.8	42.7	611.9	274.7	75.1	123.3	381.4	117.7	219.6	7,250.7
Feb	550.5	2,086.4	795.1	784.4	68.2	738.7	345.3	65.7	152.6	438.2	129.8	246.8	6,401.9
Mar	998.0	3,691.6	890.7	903.9	90.4	929.0	399.4	69.1	174.6	918.2	194.2	321.1	9,580.1
Q1	2,099.1	9,126.1	2,537.8	2,342.1	201.3	2,279.6	1,019.3	209.9	450.5	1,737.8	441.7	787.5	23,232.8
Apr	653.1	1,925.5	806.3	853.8	64.4	738.7	346.9	69.2	177.1	836.0	148.7	236.8	6,856.3
May	658.9	2,883.7	837.9	812.3	62.2	868.0	412.0	70.9	135.8	8.886	159.8	225.0	7,815.4
Jun	773.3	2,846.3	866.5	860.0	67.5	876.8	384.4	78.8	133.6	459.9	147.7	228.6	7,723.4
Q2	2,085.2	7,655.5	2,510.8	2,526.1	194.1	2,483.5	1,143.3	219.0	446.4	1,984.7	456.2	690.4	22,395.1
Jul	634.4	2,181.2	842.7	899.5	53.8	810.6	358.0	74.7	118.5	359.1	154.0	219.0	6,705.5
Aug	748.7	3,563.0	831.4	1,074.2	81.9	962.8	432.1	75.8	156.6	517.1	195.8	264.1	8,903.5
Sep	724.1	1,616.2	954.4	865.9	85.3	957.0	389.7	76.2	189.6	454.6	181.8	256.5	6,751.3
Q3	2,107.2	7,360.3	2,628.5	2,839.6	221.0	2,730.4	1,179.8	226.7	464.7	1,330.8	531.7	739.6	22,360.3
Oct	881.1	3,413.6	1,041.3	1,091.0	86.4	960.9	321.8	70.4	236.5	511.9	162.9	225.2	9,002.9
Nov	796.2	3,014.2	1,036.0	1,108.3	85.1	931.0	392.2	67.9	224.9	480.1	174.4	234.8	8,545.1
Dec	814.7	2,090.8	966.8	1,212.7	61.4	832.4	307.2	61.6	153.7	724.7	151.6	229.4	7,607.0
Q4	2,492.0	8,518.6	3,044.1	3,412.1	232.9	2,724.2	1,021.2	199.9	615.1	1,716.6	488.9	689.4	25,155.1
Total_2021	8,783.5	32,660.5	10,721.1	11,119.9	849.1	10,217.7	4,363.7	855.5	1,976.8	6,769.9	1,918.5	2,906.9	93,143.3
Jan_2022	1,075.4	2,225.2	877.0	1,086.7	39.3	788.9	281.1	60.4	132.0	429.6	130.8	159.0	7,285.4
Feb	628.7	3,295.7	876.5	1,044.6	61.9	1,001.9	351.1	58.9	185.0	428.9	142.2	198.3	8,273.8
Mar	859.1	3,702.5	1,183.1	1,436.5	68.3	1,053.0	509.5	63.7	212.2	513.2	165.7	241.5	10,008.3
Q1	2,563.2	9,223.4	2,936.6	3,567.8	169.4	2,843.8	1,141.8	183.0	529.3	1,371.7	438.7	598.8	25,567.5
Apr	672.8	1,674.8	902.9	1,409.7	61.4	930.0	373.0	58.3	165.3	391.8	140.8	194.2	6,974.9
May	847.9	2,742.7	897.3	1,439.1	105.0	1,094.8	400.2	70.1	181.6	387.8	150.8	234.6	8,552.0
Jun	792.4	915.8	2,250.5	1,719.1	69.3	1,029.9	349.2	67.4	159.1	684.2	146.3	236.2	8,419.4
Q2	2,313.0	5,333.2	4,050.8	4,567.9	235.7	3,054.7	1,122.4	195.8	506.0	1,463.8	437.9	665.0	23,946.3
% Contributio													1000
2020	9.4	30.9	12.8	13.0	1.0	11.1	4.0	0.9	2.0	8.7	2.0	4.2	100.0
2021	9.4	35.1	11.5	11.9	0.9	11.0	4.7	0.9	2.1	7.3	2.1	3.1	100.0
May	9.9	32.1	10.5	16.8	1.2	12.8	4.7	0.8	2.1	4.5	1.8	2.7	100.0
June	9.4	10.9	26.7	20.4	0.8	12.2	4.1	0.8	1.9	8.1	1.7	2.8	100.0

Period \ HS	Copper	Diamonds	Gold	Hides & Skins	Iron & Steel- Products	Live Cattle	Machinery & Electrical Equipment	Meat & Meat Products	Plastic & Plastic Products	Salt & Soda Ash	Textiles	Vehicles & Transport Equipment	Other Goods	Total Goods
Jan_2020	0.2	5,239.7	20.5	0.1	13.0	35.4	159.9	12.5	23.1	64.1	15.6	28.1	104.5	5,716.7
Feb	1.7	2,914.7	46.7	0.1	17.1	72.8	169.2	14.8	25.4	65.8	14.9	30.9	92.6	3,466.5
Mar	280.3	3,778.3	22.6	0.1	12.0	110.8	128.4	8.3	19.4	53.9	12.9	33.9	57.1	4,518.0
Q1	282.2	11,932.6	89.8	0.2	42.1	219.0	457.5	35.6	67.9	183.8	43.4	92.9	254.2	13,701.1
Apr	3.7	0.0	76.7	0.0	0.7	0.3	3.0	12.9	2.5	41.4	0.0	0.0	31.8	173.0
May	3.5	2,931.6	46.5	0.0	4.5	0.0	71.0	18.3	12.0	46.5	7.2	3.6	53.7	3,198.3
Jun	2.1	643.3	23.9	0.1	13.1	1.3	117.7	19.1	27.5	77.9	11.1	27.0	107.7	1,071.8
Q2	9.2	3,574.9	70.0	0.1	18.2	1.5	191.7	50.3	42.1	165.9	18.2	30.7	193.2	4,443.1
Jul	2.2	1,988.4	70.2	0.0	15.3	0.0	137.0	32.9	20.9	52.5	12.7	33.0	106.6	2,471.7
Aug	3.3	2,604.5	48.1	0.1	10.5	0.0	254.1	34.7	37.7	56.5	12.8	36.5	98.5	3,197.3
Sep	0.7	7,297.6	56.5	0.1	17.6	0.0	180.1	22.1	31.9	56.4	15.7	28.1	92.4	7,799.2
Q3	6.3	<b>11,890.4</b> 5,417.3	174.9	1.0	10.5	<b>0.0</b> 67.5	<b>571.2</b> 193.5	89.6	<b>90.4</b> 37.5	<b>165.4</b> 72.4	<b>41.3</b>	<b>97.6</b> 25.0	<b>297.6</b> 87.9	6,008.4
Oct Nov	0.8	5,002.3	33.6 51.6	0.1	18.5 16.0	82.0	158.6	34.2 7.1	37.3 29.8	80.6	26.9	16.2	80.6	5,552.0
Dec	0.2	5,486.9	75.4	0.1	12.6	80.5	65.4	5.8	21.5	61.1	13.1	32.1	87.3	5,942.5
Q4	1.0	15,906.5	160.5	2.0	47.1	230.0	417.4	47.1	88.8	214.1	59.4	73.3	255.8	17,502.9
Total_2020	298.7	43,304.5	572.4	2.5	150.7	450.5	1,637.8	222.6	289.2	729.1	162.3	294.5	1,000.7	49,115.5
Jan_2021	0.2	8,205.5	44.0	0.9	12.4	56.0	169.8	0.6	18.9	65.6	14.9	22.1	77.6	8,688.5
Feb	0.0	5,991.9	16.8	0.0	12.5	60.8	151.7	2.1	29.0	51.6	12.1	20.8	94.3	6,443.6
Mar	0.9	8,455.6	51.5	1.8	25.2	96.7	156.6	9.2	32.4	54.8	18.0	48.5	88.5	9,039.6
Q1	1.1	22,653.0	112.3	2.7	50.1	213.5	478.1	11.9	80.4	172.0	44.9	91.4	260.4	24,171.7
Apr	0.1	4,471.4	0.0	1.5	20.5	63.0	182.3	9.0	33.6	54.8	15.5	30.8	148.1	5,030.5
May	0.3	4,280.0	62.1	1.4	28.6	87.1	152.4	18.2	42.2	54.9	15.3	18.0	137.5	4,898.1
Jun	0.3	6,710.0	35.8	0.1	30.7	100.4	163.3	34.8	39.0	73.9	15.2	20.4	144.8	7,368.8
Q2	0.8	15,461.5	97.9	3.0	79.8	250.5	498.0	62.1	114.8	183.6	46.0	69.2	430.4	17,297.3
Jul	86.8	7,210.0	0.0	1.5	18.3	80.5	183.3	12.7	33.8	104.5	14.6	27.2	157.0	7,930.3
Aug	396.7	6,326.1	71.7	1.8	18.1	90.0	164.1	17.8	24.9	51.3	18.5	35.7	150.9	7,367.5
Sep	247.2	5,771.1	25.3	3.3	24.0	20.3	196.0	13.3	30.6	62.7	18.4	26.0	117.4	6,555.5
Q3	730.8	19,307.2	97.0	6.6	60.4	190.8	543.4	43.7	89.3	218.5	51.5	88.9	425.2	21,853.3
Oct	159.4	4,343.6	31.3	0.6	21.9	63.9	142.5	9.8	33.5	69.4	26.5	18.5	109.7	5,030.5
Nov	170.0	5,799.1	30.4	1.4	17.2	76.0	170.7	18.5	24.5	91.6	25.5	170.2	109.7	6,704.9
Dec	161.3	6,565.1	18.8	1.3	12.7	81.4	98.1	15.0	13.9	73.4	22.2	20.0	121.6	7,204.7
Q4	490.7	16,707.8	80.5	3.3	51.7	221.2	411.3	43.3	72.0	234.4	74.2	208.7	341.0	18,940.0
Total_2021	1,223.3	74,129.5	387.7	15.7	241.9	876.0	1,930.8	161.0	356.4	808.5	216.6	458.1	1,457.0	82,262.4
January	200.7	7,702.8	35.8	2.1	24.3	106.0	94.5	3.8	21.9	68.5	16.1	22.3	146.3	8,445.3
February	208.7	8,060.0	19.2	1.5	17.4	106.0	181.0	8.4	24.5	59.8	17.5	39.4	97.0	8,840.3
March	244.0	7,525.8	47.2	1.6	20.6	105.9	296.3	15.4	24.9	76.9	20.8	34.7	130.2	8,544.4
Q1	653.5	23,288.6	102.2	5.1	62.3	318.0	571.9	27.6	71.3	205.2	54.4	96.4	373.5	25,830.0
Apr	367.3	5,586.4	31.0	0.2	21.1	88.0	211.5	12.3	26.4	42.1	23.1	51.1	123.9	6,584.6
May	314.1	7,883.0	0.0	5.4	22.7	133.9	238.4	19.4	29.6	75.2	33.3	34.1	242.4	9,031.5
Jun	252.0	9,255.8	43.8	1.5	25.8	134.7	219.7	20.5	35.3	92.8	25.3	56.5	191.2	10,354.9
Q2	933.5	22,725.2	74.8	7.1	69.6	356.5	669.6	52.3	91.3	210.1	81.7	141.7	557.5	25,971.0
% Contribution	ons													
2020	0.6	88.2	1.2	0.0	0.3	0.9	3.3	0.5	0.6	1.5	0.3	0.6	2.0	100.0
2021	1.5	90.1	0.5	0.0	0.3	1.1	2.3	0.2	0.4	1.0	0.3	0.6	1.8	100.0
May	3.5	87.3	0.0	0.1	0.3	1.5	2.6	0.2	0.3	8.0	0.4	0.4	2.7	100.0
June	2.4	89.4	0.4	0.0	0.2	1.3	2.1	0.2	0.3	0.9	0.2	0.5	1.8	100.0

Table 2.3: Diamonds Trade – January 2020 to June 2022 (Million Pula)

Flow Type			TOTAL IA	MPORTS .					TOTAL EX	(PORTS		
Period \ HS	71021000	71022100	71022900	71023100	71023900	Total	71021000	71022100	71022900	71023100	71023900	Total
Jan_2020	191.6	0.0	0.0	185.2	374.7	751.4	0.0	0.9	0.0	4,767.9	470.9	5,239.7
Feb	251.4	0.0	0.0	458.4	435.0	1,144.8	1.8	9.8	0.0	2,100.7	802.3	2,914.7
Mar	310.9	0.4	0.0	1,098.4	262.7	1,672.4	0.0	8.1	0.0	3,088.9	681.3	3,778.3
Q1	753.8	0.4	0.0	1,742.0	1,072.3	3,568.6	1.8	18.8	0.0	9,957.6	1,954.5	11,932.6
Apr	0.0	0.0	0.0	0.0	0.0	0.0	0.0	0.0	0.0	0.0	0.0	0.0
мау	0.0	0.0	0.0	900.2	73.9	974.1	0.0	0.8	0.0	2,453.7	477.0	2,931.6
Jun	267.1	1.2	0.0	2,731.8	426.6	3,426.7	0.0	0.7	0.0	264.9	377.7	643.3
Q2	267.1	1.2	0.0	3,632.1	500.4	4,400.8	0.0	1.6	0.0	2,718.6	854.7	3,574.9
Jul	236.0	0.0	0.0	388.1	318.3	942.4	0.0	3.0	0.0	1,336.6	648.8	1,988.4
Aug	53.1	0.0	0.0	1,562.4	118.9	1,734.4	0.0	1.9	0.0	2,160.5	442.1	2,604.5
Sep	0.0	12.0	0.0	3,655.1	181.4	3,848.5	0.0	5.6	0.0	6,417.1	874.9	7,297.6
Q3	289.1	12.0	0.0	5,605.6	618.7	6,525.3	0.0	10.4	0.0	9,914.2	1,965.8	11,890.4
Oct	658.4	5.3	0.0	2,717.4	164.0	3,545.1	0.1	13.7	0.0	4,940.0	463.6	5,417.3
Nov	0.0	0.1	0.0	1,948.2	306.7	2,255.0	0.0	9.4	0.0	4,325.4	667.5	5,002.3
Dec	319.7	5.4	0.0	2,361.9	88.8	2,775.8	0.0	8.3	0.0	5,010.7	468.0	5,486.9
Q4	978.1	10.8	0.0	7,027.5	559.5	8,575.9	0.1	31.3	0.0	14,276.1	1,599.1	15,906.5
Total_2020	2,288.2	24.5	0.0	18,007.1	2,750.9	23,070.6	1.8	62.2	0.0	36,866.4	6,374.1	43,304.5
Jan 2021	82.4	6.0	0.0	2,941.5	318.1	3,348.0	0.0	23.2	0.0	7,942.0	240.3	8,205.5
eb	324.7	5.1	0.0	1,366.1	390.5	2,086.4	0.0	7.1	0.0	5,304.1	680.6	5,991.9
Mar	0.0	5.3	0.0	3,006.8	679.5	3,691.6	0.0	20.0	0.0	7,897.3	538.3	8,455.6
Q1	407.2	16.4	0.0	7,314.4	1,388.1	9,126.1	0.0	50.3	0.0	21,143.4	1,459.3	22,653.0
Apr	0.0	5.5	0.0	1,443.9	476.1	1,925.5	0.0	2.0	0.0	3,630.9	838.6	4,471.4
лрі Мау	298.0	3.9	0.0	2,147.0	434.9	2,883.7	0.0	6.5	0.0	3,530.5	743.0	4,280.0
Jun	263.7	0.0	0.0	1,914.8	667.8	2,846.3	0.0	12.1	0.0	5,951.3	746.6	6,710.0
Q2	561.7	9.4	0.0	5,505.7	1,578.8	7,655.5	0.0	20.6	0.0	13,112.7	2,328.2	15,461.5
Jul	268.0	5.1	0.0	1,545.2	362.8	2,181.2	0.0	12.7	0.0	6,423.2	774.1	7,210.0
Aug	246.7	7.0	0.0	3,069.3	240.0	3,563.0	0.0	1.2	0.0	5,072.8	1,252.0	6,326.1
Sep	0.0	0.0	0.0	1,373.8	242.4	1,616.2	0.0	23.7	0.0	4,755.2	992.2	5,771.1
Q3	514.7	12.1	0.0	5,988.4	845.2	7,360.3	0.0	37.6	0.0	16,251.2	3,018.4	19,307.2
Oct	362.3	9.7	0.0	2,760.7	280.8	3,413.6	0.0	26.6	0.0	3,575.8	741.2	4,343.6
Nov	0.0	15.1	0.1	2,805.5	193.6	3,014.2	0.0	70.7	0.0	4,926.0	802.4	5,799.1
Dec	252.2	13.7	0.0	1,235.2	589.6	2,090.8	0.0	43.6	0.0	5,482.0	1,039.5	6,565.1
Q4	614.6	38.4	0.1	6,801.5	1,064.0	8,518.6	0.0	140.9	0.0	13,983.8	2,583.0	16,707.8
Total_2021	2,098.1	76.4	0.1	25,609.9	4,876.0	32,660.5	0.0	249.4	0.0	64,491.2	9,388.9	74,129.5
Jan_2022	0.0	11.8	0.0	1,922.0	291.4	2,225.2	0.0	8.2	0.0	6,726.8	967.7	7,702.8
eb	0.0	18.6	0.0	2,756.0	521.1	3,295.7	0.0	53.2	0.0	6,729.9	1,276.9	8,060.0
Mar	512.4	14.4	0.0	2,526.5	649.1	3,702.5	0.0	28.3	0.0	5,919.0	1,578.5	7,525.8
<b>Q</b> 1	512.4	44.8	0.0	7,204.5	1,461.6	9,223.4	0.0	89.8	0.0	19,375.8	3,823.1	23,288.6
Apr	0.0	0.0	0.0	851.9	822.8	1,674.8	0.0	29.1	0.0	4,311.7	1,245.5	5,586.4
лы Мау	0.0	295.3	0.0	1,619.3	828.0	2,742.7	0.0	20.7	0.0	6,034.3	1,828.0	7,883.0
Jun	374.7	1.6	0.0	147.2	392.3	915.8	0.0	41.0	0.0	7,577.3	1,637.5	9,255.8
	5, 1.,	296.9	0.0	1 17 .2	3,2.0	, 10.0	0.0	11.0	0.0	. ,5, , .0	.,507.0	,,200.0

Note: 71022100: Industrial Diamonds unworked or simply sawn, cleaved or bruited; 71022900: Industrial Diamonds, not mounted or set, NES; 71023100: Non- industrial diamonds unworked or simply sawn, cleaved or bruited; 71023900: Non-industrial diamonds, not mounted or set NES; 71021000: Unsorted diamonds; HS: Harmonised System Code; NES: Not Elsewhere Specified

Table 3.1A: Total Imports by Country, Region and Principal Import Commodity Groups –June 2022 (Million Pula)

Partner \ HS	Chemicals &Rubber Products	Diamonds	Food Beverages & Tobacco	Fuel	Furniture	Machinery & Electrical Equipment	Metal & Metal Products	Salt Ores & Related Products	Textile & Footwear (IMPORTS)	Vehicles & Transport Equipment	Wood & Paper Products	Other Goods	Total Goods	к
South Africa	588.1	6.5	1,148.1	1,329.7	63.6	705.6	315.5	57.8	128.7	309.3	131.9	166.2	4,950.8	58.8
Namibia	0.2	28.9	23.5	353.4	0.2	1.2	0.3	9.2	0.0	1.5	0.8	0.3	419.6	5.0
Eswatini	17.7	0.0	5.9	0.6	0.0	1.8	0.0	0.0	0.0	0.0	1.1	0.0	27.1	0.3
Lesotho	0.0	0.0	0.0	0.0	0.0	0.1	0.0	0.0	2.6	0.0	0.0	0.0	2.7	0.0
SACU	606.0	35.3	1,177.5	1,683.7	63.8	708.6	315.7	67.0	131.4	310.8	133.9	166.5	5,400.2	64.1
Zambia	0.0	0.0	11.7	6.7	0.1	4.7	4.9	0.1	0.2	0.0	0.0	1.9	30.3	0.4
Zimbabwe	1.5	0.0	9.1	1.3	0.6	0.1	2.4	0.0	0.1	0.4	4.1	2.1	21.8	0.3
Other SADC	0.9	0.4	3.2	7.8	0.0	0.2	2.9	0.0	0.0	0.0	0.0	0.0	15.5	0.2
SADC	608.3	35.7	1,201.5	1,699.4	64.5	713.6	326.0	67.1	131.7	311.3	138.0	170.6	5,467.8	64.9
Other Africa	15.0	0.0	0.0	19.6	0.0	1.8	0.0	0.0	0.1	0.2	0.0	0.3	37.0	0.4
Africa	623.4	35.7	1,201.5	1,719.1	64.5	715.4	326.0	67.1	131.8	311.4	138.1	170.9	5,504.8	65.4
India	81.3	287.2	0.2	0.0	0.0	39.1	2.4	0.0	1.1	0.0	3.7	1.4	416.5	4.9
Japan	4.2	0.0	165.9	0.0	0.0	9.7	0.0	0.0	0.0	49.4	0.1	0.1	229.4	2.7
China	5.1	0.0	0.1	0.0	3.9	98.5	8.8	0.3	16.6	4.9	1.0	8.0	147.1	1.7
UAE	3.3	84.8	0.0	0.0	0.3	6.0	0.1	0.0	0.1	0.2	0.0	1.4	96.1	1.1
Other Asia	11.4	9.9	2.8	0.0	0.2	36.3	7.7	0.0	1.1	5.9	0.5	36.0	111.8	1.3
Asia	105.4	381.8	169.1	0.0	4.4	189.6	18.9	0.3	18.8	60.4	5.2	46.9	1,000.8	11.9
Belgium	2.7	99.8	0.0	0.0	0.0	4.4	0.1	0.0	0.0	0.0	0.0	0.6	107.5	1.3
Other EU	29.7	0.0	5.0	0.0	0.0	52.4	2.1	0.0	7.8	1.7	2.1	2.5	103.4	1.2
EU	32.4	99.8	5.0	0.0	0.0	56.8	2.1	0.0	7.8	1.7	2.1	3.1	211.0	2.5
Brazil	0.0	0.0	873.7	0.0	0.0	0.8	0.3	0.0	0.0	82.8	0.0	0.0	957.6	11.4
Canada	1.4	378.5	0.0	0.0	0.0	3.9	0.0	0.0	0.0	0.0	0.0	5.6	389.3	4.6
Switzerland	2.1	0.0	0.0	0.0	0.0	10.7	0.5	0.0	0.0	192.2	0.0	0.5	206.1	2.4
USA	23.8	4.9	0.7	0.0	0.0	15.8	0.1	0.0	0.3	31.4	0.6	7.6	85.4	1.0
Rest of the World	4.0	15.1	0.5	0.0	0.3	36.9	1.1	0.0	0.4	4.3	0.3	1.6	64.4	0.8
Total World	792.4	915.8	2,250.5	1,719.1	69.3	1,029.9	349.2	67.4	159.1	684.2	146.3	236.2	8,419.4	100.0

Table 3.1B: Principal Imports Commodity Groups as a Percentage of Total Imports at Country and Regional Level – June 2022

Regional Level	- Julie 202	_											
Partner \ HS	Chemicals &Rubber Products	Diamonds	Food Beverages & Tobacco	Fuel	Furniture	Machinery & Electrical Equipment	Metal & Metal Products	Salt Ores & Related Products	Textile & Footwear (IMPORTS)	Vehicles & Transport Equipment	Wood & Paper Products	Other Goods	Total Goods
South Africa	11.9	0.1	23.2	26.9	1.3	14.3	6.4	1.2	2.6	6.2	2.7	3.4	100.0
Namibia	0.1	6.9	5.6	84.2	0.0	0.3	0.1	2.2	0.0	0.4	0.2	0.1	100.0
Eswatini	65.1	0.0	21.9	2.1	0.0	6.6	0.0	0.0	0.0	0.0	4.2	0.0	100.0
Lesotho	0.4	0.0	0.0	0.0	0.0	2.1	0.0	0.0	97.5	0.0	0.0	0.0	100.0
SACU	11.2	0.7	21.8	31.2	1.2	13.1	5.8	1.2	2.4	5.8	2.5	3.1	100.0
Zambia	0.1	0.0	38.6	22.0	0.3	15.4	16.2	0.3	0.6	0.1	0.1	6.4	100.0
Zimbabwe	6.8	0.0	42.0	5.9	2.9	0.2	11.2	0.0	0.4	1.9	19.0	9.7	100.0
Other SADC	5.7	2.3	20.7	50.5	0.0	1.3	19.0	0.0	0.2	0.1	0.0	0.2	100.0
SADC	11.1	0.7	22.0	31.1	1.2	13.1	6.0	1.2	2.4	5.7	2.5	3.1	100.0
Other Africa	40.5	0.0	0.0	53.0	0.0	4.9	0.0	0.0	0.3	0.4	0.0	0.7	100.0
Africa	11.3	0.6	21.8	31.2	1.2	13.0	5.9	1.2	2.4	5.7	2.5	3.1	100.0
India	19.5	68.9	0.1	0.0	0.0	9.4	0.6	0.0	0.3	0.0	0.9	0.3	100.0
Japan	1.8	0.0	72.3	0.0	0.0	4.2	0.0	0.0	0.0	21.5	0.0	0.0	100.0
China	3.4	0.0	0.1	0.0	2.6	67.0	6.0	0.2	11.3	3.4	0.7	5.4	100.0
UAE	3.4	88.2	0.0	0.0	0.3	6.2	0.1	0.0	0.1	0.2	0.0	1.4	100.0
Other Asia	10.2	8.9	2.5	0.0	0.2	32.4	6.9	0.0	1.0	5.3	0.4	32.2	100.0
Asia	10.5	38.2	16.9	0.0	0.4	18.9	1.9	0.0	1.9	6.0	0.5	4.7	100.0
Belgium	2.5	92.8	0.0	0.0	0.0	4.1	0.1	0.0	0.0	0.0	0.0	0.6	100.0
Other EU	28.7	0.0	4.9	0.0	0.0	50.7	2.0	0.0	7.6	1.7	2.1	2.4	100.0
EU	15.3	47.3	2.4	0.0	0.0	26.9	1.0	0.0	3.7	0.8	1.0	1.5	100.0
Brazil	0.0	0.0	91.2	0.0	0.0	0.1	0.0	0.0	0.0	8.6	0.0	0.0	100.0
Canada	0.4	97.2	0.0	0.0	0.0	1.0	0.0	0.0	0.0	0.0	0.0	1.4	100.0
Switzerland	1.0	0.0	0.0	0.0	0.0	5.2	0.3	0.0	0.0	93.3	0.0	0.3	100.0
USA	27.9	5.8	8.0	0.0	0.0	18.5	0.2	0.0	0.4	36.8	0.7	8.9	100.0
Rest of the World	6.2	23.4	0.8	0.0	0.4	57.3	1.8	0.0	0.6	6.6	0.4	2.5	100.0
Total World	9.4	10.9	26.7	20.4	0.8	12.2	4.1	0.8	1.9	8.1	1.7	2.8	100.0

Table 3.2A: Total Exports by Country, Region and Principal Import Commodity Groups –June 2022 (Million Pula)

		30113 Dy		,, nog.			pai iiiipc			0.0000		.022 (/////		~ <i>,</i>	
Partner \ HS	Copper	Diamonds	Gold	Hides & Skins	Iron & Steel Products	Live Caffle	Machinery & Electrical Equipment	Meat & Meat Products	Plastic & Plastic Products	Salt & Soda Ash	Textiles	Vehicles & Transport Equipment	Other Goods	Total Goods	У.
South Africa	0.2	411.2	43.8	0.0	21.2	133.7	188.6	17.6	27.1	68.4	13.5	31.1	135.1	1,091.7	10.5
Namibia	0.0	147.8	0.0	0.0	1.7	0.0	4.3	0.1	0.9	0.0	0.9	4.5	16.4	176.6	1.7
Eswatini	0.0	0.0	0.0	0.0	0.0	0.0	0.0	0.0	0.0	0.0	0.0	0.0	0.3	0.3	0.0
Lesotho	0.0	0.0	0.0	0.0	0.0	0.0	0.0	0.0	0.0	0.0	0.0	0.3	0.3	0.6	0.0
SACU	0.2	559.0	43.8	0.0	22.9	133.7	192.9	17.7	28.0	68.4	14.4	35.9	152.1	1,269.1	12.3
Zimbabwe	0.0	0.0	0.0	0.0	0.4	0.0	10.7	0.0	2.0	8.4	10.2	3.6	23.1	58.4	0.6
Zambia	0.0	0.0	0.0	0.0	1.3	0.0	5.1	0.2	1.9	14.7	0.3	1.1	0.9	25.4	0.2
Other SADC	0.0	0.0	0.0	0.0	0.2	1.0	5.7	2.7	3.3	1.3	0.0	3.8	4.2	22.2	0.2
SADC	0.2	559.0	43.8	0.0	24.9	134.7	214.4	20.5	35.2	92.8	24.9	44.3	180.3	1,375.2	13.3
Other Africa	0.0	0.0	0.0	0.8	0.0	0.0	0.0	0.0	0.0	0.0	0.3	0.0	0.3	1.4	0.0
Africa	0.2	559.0	43.8	0.8	24.9	134.7	214.5	20.5	35.2	92.8	25.3	44.3	180.6	1,376.6	13.3
UAE	0.0	2,923.8	0.0	0.0	0.1	0.0	1.0	0.0	0.0	0.0	0.0	0.0	1.8	2,926.8	28.3
India	0.0	1,642.4	0.0	0.0	0.0	0.0	0.0	0.0	0.0	0.0	0.0	0.0	0.1	1,642.4	15.9
Israel	0.0	765.2	0.0	0.0	0.0	0.0	0.0	0.0	0.0	0.0	0.0	0.0	0.1	765.3	7.4
Hong Kong	0.0	746.3	0.0	0.0	0.0	0.0	0.0	0.0	0.0	0.0	0.0	0.0	0.0	746.3	7.2
Singapore	4.7	573.1	0.0	0.0	0.0	0.0	0.0	0.0	0.0	0.0	0.0	0.0	0.0	577.8	5.6
Other Asia	196.1	85.0	0.0	0.8	0.0	0.0	0.0	0.0	0.0	0.0	0.0	0.0	1.6	283.4	2.7
Asia	200.8	6,735.7	0.0	0.8	0.1	0.0	1.0	0.0	0.0	0.0	0.0	0.0	3.5	6,942.0	67.0
Belgium	0.0	1,787.2	0.0	0.0	0.0	0.0	0.0	0.0	0.0	0.0	0.0	0.0	0.3	1,787.6	17.3
Other EU	0.0	0.0	0.0	0.0	0.3	0.0	3.3	0.0	0.1	0.0	0.0	9.4	1.4	14.5	0.1
EU	0.0	1,787.2	0.0	0.0	0.3	0.0	3.3	0.0	0.1	0.0	0.0	9.4	1.8	1,802.0	17.4
USA	0.0	168.0	0.0	0.0	0.0	0.0	0.7	0.0	0.0	0.0	0.0	2.1	2.4	173.2	1.7
Anguilla	50.9	0.0	0.0	0.0	0.0	0.0	0.0	0.0	0.0	0.0	0.0	0.0	0.0	50.9	0.5
Rest of the World	0.0	5.9	0.0	0.0	0.4	0.0	0.2	0.0	0.0	0.0	0.0	0.7	2.9	10.1	0.1
Total World	252.0	9,255.8	43.8	1.5	25.8	134.7	219.7	20.5	35.3	92.8	25.3	56.5	191.2	10,354.9	100.0

Table 3.2B: Principal Export Commodity Groups as a percentage of Total Imports at Country and Regional Level – June 2022

30110 2022														
Partner \ HS	Copper	Diamonds	Gold	Hides & Skins	Iron & Steel Products	Live Cattle	Machinery & Electrical Equipment	Meat & Meat Products	Plastic & Plastic Products	Salt & Soda Ash	Textiles	Vehicles & Transport Equipment	Other Goods	Total Goods
South Africa	0.0	37.7	4.0	0.0	1.9	12.2	17.3	1.6	2.5	6.3	1.2	2.9	12.4	100.0
Namibia	0.0	83.7	0.0	0.0	1.0	0.0	2.4	0.0	0.5	0.0	0.5	2.5	9.3	100.0
Eswatini	0.0	0.0	0.0	0.0	0.0	0.0	0.0	0.0	0.0	0.0	1.7	8.2	90.1	100.0
Lesotho	0.0	0.0	0.0	0.0	0.0	0.0	0.0	0.0	0.0	0.0	0.0	50.5	49.5	100.0
SACU	0.0	44.0	3.5	0.0	1.8	10.5	15.2	1.4	2.2	5.4	1.1	2.8	12.0	100.0
Zimbabwe	0.0	0.0	0.0	0.0	0.7	0.0	18.4	0.0	3.4	14.5	17.5	6.1	39.5	100.0
Zambia	0.0	0.0	0.0	0.0	5.3	0.0	20.1	0.7	7.6	57.6	1.1	4.2	3.4	100.0
Other SADC	0.0	0.0	0.0	0.0	1.1	4.4	25.7	12.0	14.9	5.8	0.1	16.9	19.1	100.0
SADC	0.0	40.6	3.2	0.0	1.8	9.8	15.6	1.5	2.6	6.7	1.8	3.2	13.1	100.0
Other Africa	0.0	0.0	0.0	54.8	0.1	0.0	1.4	0.0	0.1	0.0	22.0	0.0	21.7	100.0
Africa	0.0	40.6	3.2	0.1	1.8	9.8	15.6	1.5	2.6	6.7	1.8	3.2	13.1	100.0
UAE	0.0	99.9	0.0	0.0	0.0	0.0	0.0	0.0	0.0	0.0	0.0	0.0	0.1	100.0
India	0.0	100.0	0.0	0.0	0.0	0.0	0.0	0.0	0.0	0.0	0.0	0.0	0.0	100.0
Israel	0.0	100.0	0.0	0.0	0.0	0.0	0.0	0.0	0.0	0.0	0.0	0.0	0.0	100.0
Hong Kong	0.0	100.0	0.0	0.0	0.0	0.0	0.0	0.0	0.0	0.0	0.0	0.0	0.0	100.0
Singapore	0.8	99.2	0.0	0.0	0.0	0.0	0.0	0.0	0.0	0.0	0.0	0.0	0.0	100.0
Other Asia	69.2	30.0	0.0	0.3	0.0	0.0	0.0	0.0	0.0	0.0	0.0	0.0	0.5	100.0
Asia	2.9	97.0	0.0	0.0	0.0	0.0	0.0	0.0	0.0	0.0	0.0	0.0	0.1	100.0
Belgium	0.0	100.0	0.0	0.0	0.0	0.0	0.0	0.0	0.0	0.0	0.0	0.0	0.0	100.0
Other EU	0.0	0.0	0.0	0.0	2.4	0.0	22.5	0.0	0.4	0.0	0.0	64.9	9.9	100.0
EU	0.0	99.2	0.0	0.0	0.0	0.0	0.2	0.0	0.0	0.0	0.0	0.5	0.1	100.0
USA	0.0	97.0	0.0	0.0	0.0	0.0	0.4	0.0	0.0	0.0	0.0	1.2	1.4	100.0
Anguilla	100.0	0.0	0.0	0.0	0.0	0.0	0.0	0.0	0.0	0.0	0.0	0.0	0.0	100.0
Rest of the World	0.0	58.0	0.0	0.0	4.1	0.0	2.0	0.0	0.0	0.0	0.1	6.8	28.9	100.0
Total World	2.4	89.4	0.4	0.0	0.2	1.3	2.1	0.2	0.3	0.9	0.2	0.5	1.8	100.0

Table 4.1 A: Top 100 Imported Goods – June 2022 (Million Pula)

Rank	HS	HS Description	Value	%
l	27101230	Distillate fuel, as defined in Additional Note 1(g)	918.3	10.9
2	17019900	Other Cane or beet sugar and chemically pure sucrose, in solid form Containing added flavouring or colouring matter	829.8	9.9
3	27101202	Petrol, as defined in Additional Note 1 (b)	618.7	7.3
1	71023900	Other Diamonds, whether or not worked, but not mounted or set:	392.3	4.7
5	71021000	Unsorted diamonds	374.7	4.5
•	10019900	Other (of Wheat (excluding durum wheat) and Meslin )	340.8	4.0
	17011200	Beet sugar	198.6	2.4
3	87100000	Tanks and other armoured fighting vehicles, motorised, whether or not fitted with weapons, and parts of such vehicles	192.9	2.3
)	71023100	Non- Industrial Diamonds, Unworked or simply sawn, cleaved or bruted	147.2	1
0	30049099	Other medicaments consisting of mixed or unmixed products for therapeutic or prophylactic uses	134.3	1.
1	84314990	Other Parts suitable for use solely or principally with the machinery of headings 8 4.25 to 84.30:	133.2	1.
2	87032390	Other Motor cars and other motor vehicles principally designed for the transport of persons (excluding those of heading 87.02), including station wagons and racing cars:	96.0	1.
13	87032490	Other vehicles, of a cylinder capacity exceeding 3000cm	92.1	1.
4	27160000	Electrical energy	62.1	0.
5	25232900	Other Portland cement	59.5	0.
6	87089990	Other Parts and accessories of the motor vehicles of headings 87.01 to 87.05:	58.8	0.
7	15121910	Sunflower-seed or safflower oil and fractions thereof, Marketed and supplied for use in the process of cooking food	49.4	0.
18	90189000	Other instruments and appliances	46.4	0.
9	10059010	Dried Maize (Corn) kernels or grains fit for human consumption, not further prepared or processed and not packaged as seeds (excluding pop corn (ZEA MAYS EVERTA))	44.2	0.
20	85444990	Other electric conductors, for a voltage not exceeding 1 000 V:	41.7	0.
21 22	85177900 84713090	Other Telephone sets, Other portable automatic data processing machines, of a mass not exceeding 10 kg, consisting of at least a cen-	38.6 34.1	0. 0.
^	000 41000	tral processing unit, a keyboard and a display	01.0	
3	39041000	Poly(vinyl chloride), not mixed with any other substances	31.0	0.
4	84749000	Parts of Mixing or kneading machines  Other Parts of which are realized in properties and properties a fact the parts of the plain (athor them madic greents)	29.7	0.
5	33049990	Other Beauty or make-up preparations and preparations for the care of the skin (other than medicaments), including sunscreen or sun tan preparations	29.3	0.
!6 _	31023000	Ammonium nitrate, whether or not in aqueous solution	28.6	0.
7	88022000	Aeroplanes and other aircraft, of an unladen mass not exceeding 2 000 kg	28.1	0.
8	10063000	Semi-milled or wholly milled rice, whether or not polished or glazed	27.0	0.
9	84295900	Other Front-end shovel loaders:	26.8	0.
80	27101252	Other prepared lubricating oils	25.5	0.
1 2	85171310 84139100	Designed for use when carried in the hand or on the person  Parts: Of pumps	25.3 25.3	0.
3	73089099	Other Structures and parts of structures	25.0	0.
4	17011400	Other cane sugar	24.4	0.
5	39269090	Other articles of plastics and articles of other materials of headings .39.01 to 39.14	23.5	0.
6	34029000	Other (surface-active preparations, washing preparations (including auxiliary washing preparations) and cleaning preparations, whether or not containing soap, other than those of heading 34.01)	23.4	0.
7	38221900	Other Diagnostic or laboratory reagents on a backing, prepared diagnostic or laboratory reagents whether or not on a backing (excluding those of heading 30.02 or 30.06); certified reference materials	23.0	0.
88	23040000	Oil-cake and other solid residues, whether or not ground or in the form of pellets, resulting from the extraction of soya-bean oil	22.8	0.
39	27111390	Other Butanes, Liquefied	22.5	0.
10	34012000	Soap in other forms	22.2	0.
11	22030090	Other Beer made from malt, With an alcohol content of 5 per cent or less	21.1	0.
12	44071100	Coniferous Wood sawn or chipped lengthwise, sliced or peeled, whether or not planed, sanded or finger-jointed, of a thickness exceeding 6 mm, Of pine (Pinus spp.)	20.8	0.
43	10059090	Other (Maize (Corn))	20.7	0.3
14	30039090	Other - Medicaments (excluding goods of heading 30.02,	20.1	0.3
15	87041090	Other dumpers designed for off - highway use	19.9	0.:
-6	17049000	Other Sugar confectionery (including white chocolate), not containing cocoa	19.2	0.
47	40118010	New pneumatic tyres, of rubber, of a kind used on construction, mining or industrial handling vehicles and machines, Having a rim size of less than 91 cm	18.7	0.1
48	27101201	Aviation spirit, as defined in Additional Note 1(a)	18.4	0.2
49	22021010	Waters, including mineral waters and aerated waters, In sealed containers holding 2,5 li or less (excluding those in collapsible plastic tubes)	18.4	0.2
		Other fermented apple or pear beverages, unfortified, with an alcoholic strength of at least 2.5 per cent by vol-	17.9	0.2

Table 4.1 A: Top 100 Imported Goods – June 2022 (Million Pula) Continued

Rank	HS	Description	Value	%
51	85176290	Other Machines for the reception	17.8	0.2
52	29161900	Other Unsaturated acyclic monocarboxylic acids, their anhydrides, halides, peroxides, peroxyacids and their derivatives	17.7	0.2
53	87032290	Other vehicles, of a cylinder capacity exceeding 1000cm³ but not exceeding 1500cm³:	17.7	0.2
54	87012920	Road tractors for semi-trailers: Of a vehicle mass exceeding 1 600 kg	15.8	0.2
55	84295190	Other Front-end shovel loaders:	15.8	0.2
56	17019100	Other Cane or beet sugar and chemically pure sucrose, in solid form Containing added flavouring or colouring matter	15.1	0.2
57	23099092	Other Preparations of a kind used in animal feeding	14.7	0.2
58	21069090	Other Food preparations not elsewhere specified or included	14.5	0.2
59	87043190	Other Motor vehicles for the transport of goods:	14.3	0.2
60	16041317	Sardines (pilchards) (SARDINOPS SPP.), in airtight metal containers for human consumption	14.3	0.2
61	38229000	Other Diagnostic or laboratory reagents on a backing, prepared diagnostic or laboratory reagents whether or not on a backing (excluding those of heading 30.02 or 30.06); certified reference materials	14.2	0.2
62	84439900	Other parts and acessories of printing machinery	14.1	0.2
63	94035000	Wooden furniture of a kind used in the bedroom	14.1	0.2
64	84439100	Parts and accessories of printing machinery used for printing by means of plates, cylinders and other printing components of heading 84.42	14.1	0.2
65	39201090	Other plates, sheets, film, foil and strip, Of polymers of ethylene	14.0	0.2
66	36020000	Prepared explosives (excluding propellent powders)	13.7	0.2
67	24022090	Other Cigarettes containing tobacco	13.6	0.2
68	21032000	Tomato Ketchup and other Tomato sauces	13.6	0.2
69	19049090	Other (cereals (other than maize (corn), in grain form or in the form of flakes or other worked grains (except flour, groats and meal), pre-cooked or otherwise prepared, not elsewhere specified or included)	13.6	0.2
70	19041000	Prepared foods obtained by the swelling or roasting of cereals or cereal products	13.4	0.2
71	87163100	Tanker trailers and tanker semi-trailers	13.2	0.2
72 73	73090000	Reservoirs, tanks, vats and similar containers for any material (excluding compressed or liquefied gas), of iron or steel, of a capacity exceeding 300 li, whether or not lined or heat-insulated, but not fitted with mechanical or thermal equipment	13.1	0.2
73	19053100	Sweet biscuits  Other milk whether or not containing added minorals vitamins on who and similar additives calculates the purpose of increase.	13.1	0.2
74	04012009	Other milk, whether or not containing added minerals, vitamins, enzymes and similar additives solely for the purpose of increasing the nutritional value and provided these additives do not exceed 1 per cent by volume of the final product	13.0	0.2
75	09109900	Other spices	12.6	0.1
76	87042181	Other, double-cab, of a vehicle mass not exceeding 2 000 kg or a G.V.M. not exceeding 3 500 kg, or of a mass not exceeding 1 600 kg or a G.V.M. not exceeding 3 500 kg per chassis fitted with a cab	12.2	0.1
77	19023000	Other pasta	11.9	0.1
78	76129040	Cans of a capacity not exceeeding 500ML	11.8	0.1
79	39012000	Polyethylene having a specific gravity of 0,94 or more	11.6	
30	84082000	Engines of a kind used for the propulsion of Vehicles of Chaptere 87	11.6	0.1
31	87033390	Other vehicles,Of a cylinder capacity exceeding 2 500 cm³:	11.3	0.1
32	48181000	Toilet paper	11.0	0.1
33	84169000	Parts for Furnace burners for liquid fuel, for pulverised solid fuel or for gas; mechanical stokers, including their mechanical grates, mechanical ash dischargers and similar appliances	10.9	0.1
34	21039091	Mayonnaise, put up in packaging for retail sale	10.9	0.1
35	34011900	Other Soap and organic surface-active products and preparations, in the form of bars, cakes, moulded pieces or shapes, and paper, wadding, felt and nonwovens, impregnated, coated or covered with soap or detergent	10.4	0.1
36	69074000	Finishing ceramics	10.4	0.1
7	64059090	Other footwear	10.4	0.1
8	85015390	Other motors with cylindical frame of which the length exceeds 5 times the outside diameter	10.0	0.1
39	04011090	Other (milk and cream, not concentrated nor containing added sugar or other sweetening matter of a fat content, by weight, not exceeding 1 per cent)	9.7	0.1
0	22029990	Other non-alcoholic beverages, not including fruit or vegetable juices of heading 20.09)	9.6	0.1
1	84314300	Parts for boring or sinking machinery of subheading 8430.41 or 8430.49	9.4	0.1
2	42034000	Other clothing accessories	9.4	0.1
3	38249999	Other mixtures	9.4	0.1
4	39019090	Other Polymers of ethylene	9.2	0.1
5	84179000	Parts of Other Industrial or laboratory furnaces and ovens, including incinerators, non-electric	9.1	0.1
J	85369090	Other apparatus connectors; switch cover plates	9.0	0.1
		Other parts of compression -ingnition internal combustion piston engines	9.0	0.
6	87084070			
6 7	87084070 68129100	Clothing, clothing accessories, footwear and headgear	8.9	0.1
6 7 8		Clothing, clothing accessories, footwear and headgear  Tableware and kitchenware, of plastics	8.9 8.8	
6 7 8 9	68129100			0.1
6 7 8 9	68129100 39241000	Tableware and kitchenware, of plastics	8.8	0.1 0.1
-	68129100 39241000 22030005	Tableware and kitchenware, of plastics	8.8 8.6	0.1 0.1 0.1 <b>73.4</b> <b>26.6</b>

## Table 4.1 B: Top 50 Exported Goods- June 2022 (Million Pula)

Processing   Pro	Velor	\/_l	97
2         71023900         Other Diamonds, whether or not worked, but not mounted or set:           3         2000000         Coppore oes and concentrations           4         85440000         Pure based breeding antimotic cattled;           5         01027100         Pure based breeding antimotic cattled;           6         2830000         Discolution commons, Unwanted or simply sown, cloavood or brutod           7         71081200         Other cocil           10         1022900         Other cocil           11         6544200         Other electric conductors, for a valtage net accessing 1 000 V:           12         28010000         Other electric conductors, for a valtage net accessing 1 000 V:           12         28010000         Other social pairs admin elimination or see water           13         3917200         Other social pairs admin elimination or see water           14         2010102         Bluminous coord           15         0700000         Beans (NICAS APP, PLASTOLUS SPP), selled or unableful, thesin or childed           16         9713010         Other clother time and alcheminant, or fairst viewling or similar heavy fatorics, of contan           17         0700000         Dime clother time and alcheminant, or fairst viewling or similar heavy fatorics, of contan           18         1900000         Ot		<b>Value</b> 7,577.3	% 73.2
3         2630000000         Compere ones and consentrates           4         85400000         Ignifican winking sets and other wing sets of a kind used in vehicles, circraft or thips           5         01002100         Description controlled           6         28300000         Disea universally coming of certifications           8         71021000         Other condition           8         71021000         Other condition           10         01022000         Other (certification)           11         85442200         Other (certification)           12         29010000         Other Sociation scorol controlled on relate where           13         9712200         Ibbsis, pipes and hoses, rigid, Of polymors of vinyl chloride           16         9733100         Tohic processes meant of booke animals, frozeny           17         0200000         Senry (Vicina, 84P.*P. PMASEQUUS SPY.), shelled or runshelled, fresh or chiled           18         1200000         Sofficial or Chiefe (boneless meant of booke animals, frozeny)           19         12000000         Chiefe (boneless meant of booke animals, frozeny)           19         12000000         Chiefe (boneless meant of booke animals, frozeny)           20         12000000         Chiefe (boneless meant of booke animals, frozeny)           20 <td></td> <td>1,637.5</td> <td>15.8</td>		1,637.5	15.8
4         854,40000         Injustion witing sets and other witing sets of a kind used in vehicles, alcadorf or ships           5         01020100         Pure time to beeding animals (cattle)           6         2838000         Disclaim control           7         71081200         Other cool           8         71091200         Other cool           9         27011900         Other cool           10         01022900         Other (cottle)           11         8544900         Other (cottle)           12         28010000         Other stat, pure sodium chloride or sea water           12         28010000         Bers (KINA SPR, PINASTOLIS SPR), sheeled or unshelled. If eith or chilled           15         07080000         Bers (KINA SPR, PINASTOLIS SPR), sheeled or unshelled. If eith or chilled           16         8714100         Britania or oliver file internal chlories or internal chlories.           17         0202090         Other (bornelists meet of bovine animals, frozen)           18         1200000         Sunflavor speeds, whether or not stroken           19         4030000         Other (bornelist beans (Vigna spe., Phaseolus spp.))           20         2002000         Other forth a bean (Vigna spe., Phaseolus spp.)           20         2002000         Other forth a bean (		252.0	2.4
5.8         Disbutton         Disbutton controlled           6         28,950000         Disbutton controlled           7         71012010         Industrial Chambords, Unwarked or simply sawn, cleaved or bruted           8         71012010         Industrial Chambords, Unwarked or simply sawn, cleaved or bruted           10         9102990         Other (central)           10         9102990         Other (central)           11         8444290         Other (central)           12         28101000         Other Scill, pour souther childred or unshelled           13         39172200         Notes, pipes and hoses, sign. Of polymos of vinyl chloride           14         2911000         Notes (miles) and tracker small or polymos of vinyl chloride           15         9768000         Beams (VICAN SPP., PRASEQUUS SPP.), shelled or unshelled, fresh or chilled           16         9764100         Christoper trackers         Other (price reserves and of boxive carries, victorial)           18         1800000         Suntal Victorial         Christoper small scillage in an analyst carries of suntal scillage in an analyst carries and scillage of central scillage of centr		132.3	1.3
6         28,800000         Other unwought forms of Gold           7         7,001700         Other convectors, threwteed or simply sown, cleaved or bruted           8         7,001700         Other coal           10         0,009900         Other facility           11         8544970         Other electric conductors, for a voltage not exceeding 1,000 V:           12         20,00090         Other Soil, pure sodium chicride or sea water           13         3917200         Other Soil, pure sodium chicride or sea water           14         20011200         Stems (VCNA-SPE, PRASEOUS SPE), thelited or unshelled, firsth or chilled           15         0762000         Secons (VCNA-SPE, PRASEOUS SPE), thelited or unshelled, firsth or chilled           16         6763100         Clinical broads are smeat of boxine criminals, frozant)           17         0702399         Other foreit inten and kitchen lines, of tent towelling or similar teny fabrics, of control           18         2000000         Other foreit inten and kitchen lines, of tent towelling or similar teny fabrics, of control           20         2001000         Other fabric fabrics mas not exceeding 2000s, or G.Y.M. Not beceding 3500s           20         2001000         Other fabric fabrics or six frozant plants are children and six frozant plants are children and six frozant plants.           20         2001000		107.4	1.0
7         71081/200         Other unwrought forms of Gold           8         71022100         Industrial Domonds, Unworked or simply sown, cleaved or builded           9         27011000         Other cold           10         1022900         Other clearing           11         8544090         Other electric conductors, for a voltage not exceeding 1 000 V:           12         29310000         Other Soft, poes south noise, rigid, Of polymos of vinyl chloride           14         29711000         Shares, poes and house, rigid, Of polymos of vinyl chloride           15         29712000         Shares, poes and house, rigid, Of polymos of vinyl chloride           16         87613100         Torrise frolles and house, rigid, Of polymos of vinyl chloride           17         2020000         Shares for troites some of receive some includes           18         1206000         Shares for troites some of receive some includes           19         2020000         Other folder lines not rolled to make increasing 2000 go a G.V.M. Not Exceeding 3000kg           10         13791290         Other politic lines not rolled to make increasing 2000 go a G.V.M. Not Exceeding 3000kg           11         27189900         Other politic lines not rolled to make increasing 2000 go a G.V.M. Not Exceeding 3000kg           12         28024900         Other bours of the species Visit sown and		68.4	0.7
97         2011900         Other cocle           10         10122200         Other (criter)           11         8544500         Other electric conductors, for a voltage not exceeding 1 000 V:           12         2501009         Other Salt, pure sodium chierato or sea water           13         3717200         Tubes, pipes and horse, rigid, Of polymers of viryl chloride           15         67082000         Beans (VICNA SPL, PHASEOUS SPP), shalled or unshalled, fresh or chilled           16         8713100         Torke trailers and torker semi-trailers           17         8709000         Chher flooriesis mend of bovine ominals, frome)           18         12090000         Sufficient and officers in most of exceeding 2000kg or a G.Y.M. Not baceding 3500kg           19         4902500         Other floories beans (Vigna spp., Proseotis spp)           20         87042100         Other parts of relaying via prun. Proseotis spp)           21         87013399         Other floories of relay vo transvoy of transvoy becomelves or relingatock:           23         87042100         Other parts of relaying voil prunsvoy of transvoy of tr	43.8	43.8	0.4
10         01022900         Other (cattle)           11         85444290         Other sale, bure social on thirding or sea water           12         2901090         Other Sale, bure social on thirding or sea water           13         39172300         tables, pipes and house, rigid, Of polymers of vinyl chloride           14         27011200         Brunninous cool           16         87143100         Seans (ViCAN A SPL, PHASEOLUS SPR), shelled or unshelled, fresh or chilled           16         87143100         Tanker trailers and tonker semi-trailers           17         02023979         Other Tolled Intended the provision of the	41.0	41.0	0.4
11         85444290         Other electric conductors, for a voltage not exceeding 1 000 V:           12         25000000         Other soll, our sold with childride or sea water           14         27011200         Billuminous coal           14         27012100         Billuminous coal           15         07052000         Book yi (NGAN SPP., PHASEQUUS SPP.), shelled or unshelled, fresh or chilled           17         07052000         Other Diselles meant of bowine animatis, frazen)           18         17000000         Other Diselles meant of bowine animatis, frazen)           18         17000000         Other Diselles meant of bowine animatis, frazen)           20         87042190         Other, of o vehicle most and rotic fresh inen, of terry towelling or similar terry fobrias, of cotton           21         07133990         Other Potas for Iving a spp., Phoseous spp.) †           22         8807000         Other Potas for olivery or formway becompting stock:           23         30002400         Other botas for tollway or formway becompting stock:           24         7714900         Other botas and rotic of iron or non-alloy stock, not further worked Not Esowhere Specified           25         87032900         Other motar cas and other motar vehicles principally designed for the thrasport of persons (excluding those of hecoding 87.02)           26         87284910	28.5	28.5	0.3
12         25010099         Other Salt, pure sodium chloride or sea water           13         39172300         Tubus, pipes and hotas; rijed. Of polymers of vinyl chloride           14         27011200         Bittuminous col           15         07082000         Beans (VIGNA SPP., PHASEOLUS SPP.), shelled or unshelled. If eith or chilled           16         87183100         Tonker frailers and tracker semi-frailers           17         0702309         Other (broneles mean of boxine an almost, frozen)           18         1206000         Shard Frailer           19         38022090         Other Total line mand kitchen linen, of trary towalling or similar terry fabrics, of cothon           21         0713399         Other fold linen and kitchen linen, of trary towalling or similar terry fabrics, of cothon           21         0713399         Other Pats of fallway or framway locamothics or rolling-stock:           22         38007000         Other Pats of fallway or framway locamothics or rolling-stock:           23         3002209         Other bas and rods of kno or non-alloy steel, not further worked Not Exewhere Specified           24         7214990         Other bas and rods of kno or non-alloy steel, not further worked Not Exewhere Specified           25         80022090         Other fall steel steel steel steel steel, steel	27.3	27.3	0.3
13         39172300         Tubes, pipes and hoses, rigid. Of polymers of vinyl chloride           14         27011200         Bill minimous coal           15         7078200         Beans (NCNA SPP, PHASEOLUS SPP), shelled or unshelled, fresh or chilled           16         87163100         Tanker trailers and tranker semi-trailers           17         020232900         Other [Joneless meet of bovine animols, frozen]           18         1260000         Sunflowers seeds, whether or not broken           19         63024090         Other follet linen and kitchen linen, of terry towelling or similar terry fobrics, of cofton           20         87042190         Other , of a vehicle mass not exceeding 2000kg or a G.V.M. Not Exceeding 3500kg           21         107133990         Other forts of railway or trammacy locatematives or railling-stock:           23         390024200         Other forts of railway or trammacy locatematives or railling-stock:           24         721.9900         Other bots or and rods of iron or non-alloy steel, not further worked Not Esswhere Specified           25         890384910         Other fore bears and rods of iron or non-alloy steel, not further worked Not Esswhere Specified           26         89384910         Other fore bears of the species Vigna munga.           27         843100         Other fore leads to the species Vigna munga.           28 <td>26.0</td> <td>26.0</td> <td>0.3</td>	26.0	26.0	0.3
14         27011200         Bituminous coal           15         07828000         Book on YREADON SPP, PHASEOUS SPP.), shelided or unshelled, fresh or chilled           16         8816100         Confect foliasers (MCNA SPP, PHASEOUS SPP.), shelided or unshelled, fresh or chilled           17         02033090         Other (Isolanes seeds, whether or not broken           18         12040000         Sunflowers seeds, whether or not broken           20         87042190         Other Tole fine non skitchen line, of tery towaling or similar tery fabrics, of cotton           21         07133990         Other (other beans (Pigna spp., Phaseolus spp.))           22         88079000         Other Ports or Graboy or transvery becomptives or rolling-stack:           23         30024200         Other bors on drods of iron or non-alloy steel, not further worked Not Elsewhere Specified           24         7214990         Other bors and rods of iron or non-alloy steel, not further worked Not Elsewhere Specified           25         8703390         Other droms care and other motor vehicles principally designed for the transport of persons (excluding those of heading 87.02)           26         8524910         Other fampling machines and road rollers           27         8472960         Other laws the seven size of the species Vigna mungo. (L.) Hepper or Vigna radiata (L.) Wilczek)           28         8274100         Other	24.2	24.2	0.2
15         07082000         Bears (YIGNA SPP., PHASECLUS SPP.), shelled or unshelled, fresh or chilled           16         87163100         Tanker froilers and tanker semi-trailers           17         0202309         Other (bloneless med) of bovine animals, frozen)           18         1206000         Sunflower seeds, whether or not broken           19         4602590         Other foller linen and kitchen linen, of tenty fowelling or similar teny fabrics, of cotton           21         0713990         Other foller linen and kitchen linen, of tenty fowelling or similar teny fabrics, of cotton           21         0713990         Other brash of railway or framway locomotives or rolling stock:           22         8807900         Other brash of railway or framway locomotives or rolling-stock:           23         30024200         Other motor cars and old fire motor vehicles principally designed for the transport of persons (excluding those of neading 87.02)           26         8702890         Other transping machines and road rollers           27         8429499         Other transping machines and road rollers           38         0713190         Other framping machines and road rollers           39         823100         Other transping machines and road rollers           40         203100         Crecases and half-carcases (med of a bovine animals, fresh or chilling animals, fresh or chilling animals, fres	21.1	21.1	0.2
16         87163100         Caraker frailers and tanker semi-trailers           17         000023990         Other (boreless med to favoire animals, frazen)           18         12060000         Sunflower seeds, whether or not broken           19         6302990         Other folder linen and kirchen linen, of tenty towelling or similar teny fabrics, of cotton           20         87042190         Other, of a vehicle mass not exceeding 2000kg or a G.V.M. Not Exceeding 3500kg           21         87073390         Other (other bars and rods of from or more) phasealos spp.) 1           22         88070000         Other forth sof rollway or framway locamotives or rolling-stock:           23         3002400         Vaccines for veterinary medicine           24         72149900         Other bars and rods of from or non-alloy steel, not further worked Not Elsewhere Specified           25         87033390         Other than and rods of from or non-alloy steel, not further worked Not Elsewhere Specified           26         8284910         Other training machines and rods of from or non-alloy steel, not further worked Not Elsewhere Specified           27         82949990         Other training machines and travelling many and steel and screan steel or steel exceeding 3 m x 4 m           28         8010110         8ulliding blocks and bricks           31         82117109         Other clothing accessories <td>16.2</td> <td>16.2</td> <td>0.2</td>	16.2	16.2	0.2
17         02023990         Other (boneless meat of bovine animals, frozen)           18         12050000         Sunflower seeds, whether or not broken           19         43025090         Other follet linen and kitchen linen, of terry towelling or similar terry fabrics, at cotton           20         87042190         Other, of a vehicle mass not exceeding 2000kg or a G.V.M. Not Exceeding 3500kg           21         88079000         Other Parts of railway or tramway locomofives or rolling-stock:           22         88079000         Other Parts of railway or tramway locomofives or rolling-stock:           24         7214900         Other boars and rods of iron or non-alloy steel, not further worked Not Blsewhere Specified           25         87032390         Other mator case and other motor vehicles principally designed for the fransport of persons (excluding those of heading 97.0 designed for the fransport of persons (excluding those of heading 97.0 designed for the fransport of persons (excluding those of heading 97.0 designed for the fransport of persons (excluding those of heading 97.0 designed for the fransport of persons (excluding those of heading 97.0 designed for the fransport of persons (excluding those of heading 97.0 designed for the fransport of persons (excluding those of heading 97.0 designed for the fransport of persons (excluding those of heading 97.0 designed for persons (excluding 1.0 designed for persons ferson of heading 97.0 designed 97.0 designed 97.0 designed 97.0 designed 97.0 designed 97.0 designed 97.0 designe	16.0	16.0	0.2
18         12860000         Sunflower seeds, whether or not broken           19         43026000         Other Tollet linen and kitchen linen, of terry towelling or similar terry fabrics, of cotton           20         87042190         Other, of a vehicle mass not exceeding 2000kg or a G.V.M. Not Exceeding 3500kg           21         07133990         Other Parts of railway or tramway locomatives or rolling-stock:           22         88079000         Other bars of railway or tramway locomatives or rolling-stock:           23         30024200         Other bars or rode for kind or nor nor-alloy steel, not further worked Not Biswhere Specified           25         87032390         Other bars and rods of fron or nor-alloy steel, not further worked Not Biswhere Specified           26         85284910         Colour, with a screen size not exceeding 3 m x 4 m           27         84294090         Other tamping machines and road rollers           28         07133190         Differ Insulated seeding 3 m x 4 m           29         4810110         Building blocks and bricks           30         0201100         Carcasses and half-carcasses (meat of bovine animals, fresh or chilled)           31         85444990         Other Insulated electric conductors nesi, not of copper, for a voltage not exceeding 1,000 V, not fitted with connectors           32         23023000         Bran, sharps and other residues, Of wheat <td>13.5</td> <td>13.5</td> <td>0.1</td>	13.5	13.5	0.1
19         63026090         Other Tollet linen and kitchen linen, of terry towelling or similar terry fabrics, of cotton           20         87042190         Other, of a vehicle mass not exceeding 2000kg or a G.V.M. Not Exceeding 3500kg           21         07133990         Other (other beans (Vigna spp., Phaseolus spp.) ]           22         88070000         Other Ports of ralway or tramway locamorlives or rolling-stock:           23         30024200         Vaccines for veterinary medicine           24         72149900         Other bors and rods of iron or non-alloy steel, not further worked Not Eksewhere Specified           25         87032390         Other motor cars and other motor vehicles principally designed for the fransport of persons (excluding those of heading 87.02)           26         85284910         Colout, with a screen size not exceeding 3 m x 4 m           27         84294090         Other tamping machines and road rollers           28         07133190         Other tamping machines and road rollers           29         48101100         Building blocks and bricks           30         20011000         Carcasses and half-carcasses (meat of bovine animals, fresh or chilled)           31         82444990         Other Insulated electric conductors nesi, not of copper, for a voltage not exceeding 1,000 v, not fitted with connectors           32         23023000         Bran, sharps and other	13.5	13.5	0.1
20         87042190         Other, of a vehicle mass not exceeding 2000kg or a G.V.M. Not Exceeding 3500kg           21         0713399         Other (other beans (Vigna spp., Phoseolus spp.) )           22         88079000         Other Parts of railway or tramway locomotives or rolling-stock:           23         3024200         Vaccines for veterinary medicine           24         7214990         Other bars and rods of iron or non-alloy steel, not further worked Not Elsewhere Specified           25         87032390         Other motor cars and other motor vehicles principally designed for the transport of persons (excluding those of heading 8702)           26         85284910         Colour, with a screen size not exceeding 3 m x 4 m           27         84294090         Other tramping machines and road rollers           28         07133190         Other tramping machines and road rollers           29         68101100         Editor screen size not exceeding 3 m x 4 m           40         20111000         Other Insulated electric conductors           30         02011000         Carcasses and half-carcasses (meat of bovive animals, fresh or chilled)           31         85444990         Other Insulated electric conductors nesi, not of copper, for a voltage not exceeding 1,000 V, not fifted with connectors           32         23023000         Bron, sharps and other residues, Of wheat	10.5	10.5	0.1
2107133790Other forther beans (Vigna spp., Phaseolus spp.).]2288079000Other Parts of railway or tramway locamolives ar rolling-stack:2330024200Vaccines for veterinary medicine247214900Other bars and rods of tran or non-allay steel, not further worked Not Eksewhere Specified2587032390Other motor cars and other motor vehicles principally designed for the transport of persons (excluding those of heading 87.02)2685284910Colour, with a careen size not exceeding 3 m x 4 m2784294090Other tamping machines and road rollers2807133190Other (Beans of the species Vigna mungo (L.) Hepper or Vigna radiata (L.) Wilczek)2968101100Building blocks and bricks3002011000Carcasses and half-carcasses (meat of bovine animals, fresh or chilled)3185444990Other Insulated electric conductors nesi, not of copper, for a voltage not exceeding 1,000 V, not fitted with connections3223023000Bran, sharps and other residues, Of wheat3362171090Other clothing accessories3443019000Other clothing accessories3576020090Other clothing accessories3611042310Chopped dried kernels, of maize(corn) not further prepared or processed3784295190Other front- and shovel loaders3884295190Other front- and shovel loaders4074040090Other front- and shovel loaders4142034000Other front- and shovel loaders4223021000Bran, sharps and ot	10.4	10.4	0.1
2288079000Other Parts of railway or tramway locomotives or roiling-stock:2330024200Vaccines for veterinary medicine2472149900Other bats and rots of iron or non-oilory steel, not further worked Not Elsewhere Specified2587032390Other motor cars and other motor vehicles principally designed for the transport of persons (excluding those of heading 87.02)2685284910Colour, with a screen size not exceeding 3 m x 4 m2784294090Other tramping machines and road rollers2807133190Other (Beans of the species Vigna munga (L.) Hepper or Vigna radiata (L.) Wilczek)2968101100Building blocks and bricks3002011000Carcasses and half-carcasses (meat of bovine animals, fresh or chilled)3185444990Other Insulated electric conductors nesi, not of copper, for a voltage not exceeding 1,000 V, not fitted with connectors3223023000Bran, sharps and other residues, Of wheat3342171090Other clothing accessories3443019000Other clothing accessories3574020090Other clothing accessories3611042310Chopped dired kernels, of maize (corn) not further prepared or processed3784295190Other font- end shovel loaders3884264190Other works trucks fitted with a crane and designed for cointainer handling3958081000Brani, sharps and other residues, Of maize (corn)4074040090Other cobining accessories4142024000Other parts and accessories of the motor vehicles of hea	10.1	10.1	0.1
2330024200Vaccines for veterinary medicine247214900Other bost and rods of irin or non-alloy steel, not further worked Not Elsewhere Specified258703239Other motor cars and other motor vehicles principally designed for the transport of persons (excluding those of heading 87.02)2685284910Colour, with a screen size not exceeding 3 m x 4 m2784294090Other tamping machines and road rollers2807133190Other (Beans of the species Vigna mungo (L.) Hepper or Vigna radiata (L.) Wilczek)2948101100Building blocks and bricks3002011000Carcasses and half-carcasses (meat of bovine animals, fresh or chilled)318544499Other Insulated electric conductors nesi, not of capper, for a voltage not exceeding 1,000 V, not fitted with connectors3223023000Bran, sharps and other residues, Of wheat3342171090Other clothing accessories3443019000Other blankets and travelling rugs3576020091Other dold winely, of malze (corn) not further prepared or processed3611042310Chapped dried kemels, of malze (corn) not further prepared or processed378425190Other front -end shovel loaders3884264190Other works trucks fitted with a crane and designed for cointainer handling3958081000Braids in the piece4074040090Other capper wasteand scrap of alloy steel4142034000Other waste and scrap of alloy steel4487089990Other moste and other residues, Of maize (corn)<	9.6	9.6	0.1
24721 49900Other bars and rods of iron or non-alloy steel, not further worked Not Elsewhere Specified2587032390Other motor cars and other motor vehicles principally designed for the transport of persons (excluding those of heading 87.02)2685284910Colour, with a screen size not exceeding 3 m x 4 m2784294090Other tomping machines and road rollers2807133190Other (Beans of the species Vigna mungo (L.) Hepper or Vigna radiata (L.) Wilczek)2968101100Building blocks and bricks3002011000Carcases and half-carcasses (meat of bovine animals, fresh or chilled)3185444990Other Insulated electric conductors nesi, not of copper, for a voltage not exceeding 1,000 V, not fitted with connectors3223023000Bran, sharps and other residues, Of wheat336217109Other clothing accessories3463019000Other blankets and travelling rugs3576020090Other diuminium waste and scrap3611042310Chopped dried kernels, of maize(corn) not further prepared or processed3784295190Other front -end shavel loaders3884264190Other mosts trucks fitted with a crane and designed for cointainer handling3958081000Braids in the piece4074040090Other clothing accessories4142034000Other clothing accessories4223021000Bran, sharps and other residues, Of maize (corn)4372042900Other waste and scrap of alloy steel4487089990Other mosts and	9.4	9.4	0.1
2587032390Other motor cars and other motor vehicles principally designed for the transport of persons (excluding those of heading 87.02)2685284910Colour, with a screen size not exceeding 3 m x 4 m2784294090Other tamping machines and road rollers2807133190Other (Beans of the species Vigna mungo (L.) Hepper or Vigna radiata (L.) Wilczek)2968101100Building blocks and bricks3002011000Carcasses and half-carcasses (meat of bovine animals, fresh or chilled)3185444990Other Insulated electric conductors nesi, not of copper, for a voltage not exceeding 1,000 V, not fitted with connectors3223023000Bran, sharps and other residues, Of wheat3362171090Other clothing accessories3463019000Other clothing accessories3576020090Other aluminium waste and scrap3611042310Chopped dried kernels, of maize(corn) not further prepared or processed3784295190Other front -end shovel loaders3884264190Other works trucks fitted with a crane and designed for cointainer handling39\$8081000Braids in the piece407404090Other copper wasteand scrap414203400Other copper wasteand scrap4372042900Other waste and scrap of alloy steel4487089990Other parts and accessories of the motor vehicles of headings 87.01 to 87.0545\$1512110Sunflower-seed or safflower oil and fractions thereof, crude oil, Marketed and supplied for use in the process of cooking food <td></td> <td>8.5</td> <td>0.1</td>		8.5	0.1
heading 87.02) heading 87.02) clover, with a screen size not exceeding 3 m x 4 m  8294090 Other tamping machines and road rollers  80133190 Other (Beans of the species Vigna mungo (L.) Hepper or Vigna radiata (L.) Wilczek)  80 02011000 Carcasses and half-carcasses (meat of bovine animals, fresh or chilled)  81 85444990 Other Insulated electric conductors nesi, not of capper, for a voltage not exceeding 1.000 V, not fitted with connectors  82 23023000 Bran, sharps and other residues, Of wheat  83 62171090 Other clothing accessories  84 63019000 Other blankets and travelling rugs  85 76020090 Other aluminium waste and scrap  86 11042310 Chopped dried kernels, of maize (corn) not further prepared or processed  87 84295190 Other front-end shovel loaders  88 84264190 Other works trucks fitted with a crane and designed for cointainer handling  89 58081000 Braids in the piece  80 74040009 Other copper wasteand scrap  81 4 2034000 Other copper wasteand scrap  81 87089990 Other copper wasteand scrap  81 87089990 Other parts and accessories of the motor vehicles of headings 87.01 to 87.05  81 8176290 Other waste and scrap of alloy steel  81 87089990 Other waste and scrap of alloy steel  81 87089990 Other waste and scrap of alloy steel  81 87089990 Other waste and scrap of alloy steel  81 87089990 Other waste and scrap of alloy steel  81 87089990 Other waste and scrap of precisious metal or of metal clad with precious metal.  81 87182990 Other waste and scrap of precisious metal or of metal clad with precious metal.  81 87182990 Other Apparatus designed for use when carried in the hand or on the person (excluding two-way radios)  81 Containing indentations, ribs, grooves or other deformations produced during the rolling process or twisted after rolling		7.9	0.1
2784294090Other tamping machines and road rollers2807133190Other (Beans of the species Vigna mungo (L.) Hepper or Vigna radiata (L.) Wilczek)2948101100Building blocks and bricks3002011000Carcasses and half-carcasses (meat of bovine animals, fresh or chilled)3185444990Other Insulated electric conductors nesi, not of copper, for a voltage not exceeding 1,000 V, not fitted with connectors3223023000Bran, sharps and other residues, Of wheat3342171090Other clothing accessories3443019000Other laulminium waste and scrap3576020090Other duminium waste and scrap3611042310Chopped dried kernels, of maize(corn) not further prepared or processed3784295190Other front- end shovel loaders3884264190Other works trucks fitted with a crane and designed for cointainer handling3958081000Braids in the piece4074040090Other copper wasteand scrap4142034000Other copper wasteand scrap4223021000Bran, sharps and other residues, Of maize (corn)4372042900Other waste and scrap of alloy steel4487089990Other parts and accessories of the motor vehicles of headings 87.01 to 87.05451512110Sunflower-seed or safflower oil and fractions thereof, crude oil, Marketed and supplied for use in the process of cooking food4671129990Other waste and scrap of precisious metal or of metal clad with precious metal.4785176290O		6.4	0.1
2807133190Other (Beans of the species Vigna mungo (L.) Hepper or Vigna radiata (L.) Wilczek)2968101100Building blocks and bricks3002011000Carcasses and half-carcasses (meat of bovine animals, fresh or chilled)3185444990Other Insulated electric conductors nesi, not of copper, for a voltage not exceeding 1,000 V, not fitted with connectors has been been been been been been been bee	6.2	6.2	0.1
2968101100Building blocks and bricks3002011000Carcasses and half-carcasses (meat of bovine animals, fresh or chilled)3185444990Other Insulated electric conductors nesi, not of copper, for a voltage not exceeding 1,000 V, not fitted with connectors3223023000Bran, sharps and other residues, Of wheat3342171090Other clothing accessories3443919000Other blonkets and travelling rugs3576020090Other aluminium waste and scrap3611042310Chopped dried kernels, of maize(corm) not further prepared or processed3784295190Other front -end shovel loaders3884264190Other works trucks fitted with a crane and designed for cointainer handling39\$8081000Braids in the piece4074040090Other copper wasteand scrap4142034000Other copper wasteand scrap4223021000Bran, sharps and other residues, Of maize (corn)4372042900Other waste and scrap of alloy steel4487089990Other parts and accessories of the motor vehicles of headings 87.01 to 87.054515121110Sunflower-seed or safflower oil and fractions thereof, crude oil, Marketed and supplied for use in the process of cooking food467112990Other waste and scrap of precisious metal or of metal clad with precious metal.4785176290Other Apparatus designed for use when carried in the hand or on the person (excluding two-way radios)488704900Other Polymers of vinyl chloride or of other halogenated olefins<		6.0	0.1
3002011000Carcasses and half-carcasses (meat of bovine animals, fresh or chilled)3185444990Other Insulated electric conductors nesi, not of capper, for a voltage not exceeding 1,000 V, not fitted with connectors3223023000Bran, sharps and other residues, Of wheat3362171090Other clothing accessories3463019000Other blankets and travelling rugs3576020090Other aluminium waste and scrap3611042310Chopped dried kernels, of maize(corn) not further prepared or processed3784295190Other mort - and shovel loaders3884264190Other works trucks fitted with a crane and designed for cointainer handling39\$6081000Braids in the piece4074040090Other copper wasteand scrap4142034000Other clothing accessories4223002100Bran, sharps and other residues, Of maize (corn)4372042900Other waste and scrap of alloy steel4487089990Other parts and accessories of the motor vehicles of headings 87.01 to 87.054515121110Sunflower-seed or safflower oil and fractions thereof, crude oil, Marketed and supplied for use in the process of cooking food4671129990Other waste and scrap of precisious metal or of metal clad with precious metal.4785176290Other Apparatus designed for use when carried in the hand or on the person (excluding two-way radios)4872142000Containing indentations, ribs, grooves or other deformations produced during the rolling process or wisted after rolling <t< td=""><td></td><td>5.4</td><td>0.1</td></t<>		5.4	0.1
3185444990Other Insulated electric conductors nesi, not of copper, for a voltage not exceeding 1,000 V, not fitted with connectors3223023000Bran, sharps and other residues, Of wheat3362171090Other clothing accessories3463019000Other blankets and travelling rugs3576020090Other aluminium waste and scrap3611042310Chopped dried kernels, of maize(corn) not further prepared or processed3784295190Other front -end shovel loaders3884264190Other works trucks fitted with a crane and designed for cointainer handling3958081000Braids in the piece4074040090Other copper wasteand scrap4142034000Other clothing accessories4223021000Bran, sharps and other residues, Of maize (corn)4372042900Other waste and scrap of alloy steel4487089990Other parts and accessories of the motor vehicles of headings 87.01 to 87.054515121110Sunflower-seed or safflower oil and fractions thereof, crude oil, Marketed and supplied for use in the process of cooking food4671129990Other waste and scrap of precisious metal or of metal clad with precious metal.4785176290Other Apparatus designed for use when carried in the hand or on the person (excluding two-way radios)488708900Other Polymers of vinyl chloride or of other halogenated olefins		5.2	0.1
tors  23023000 Bran, sharps and other residues, Of wheat  33 62171090 Other clothing accessories  34 63019000 Other blankets and travelling rugs  35 76020090 Other aluminium waste and scrap  36 11042310 Chopped dried kernels, of maize(corn) not further prepared or processed  37 84295190 Other front -end shovel loaders  38 84264190 Other works trucks fitted with a crane and designed for cointainer handling  39 58081000 Braids in the piece  40 74040090 Other copper wasteand scrap  41 42034000 Other clothing accessories  42 23021000 Bran, sharps and other residues, Of maize (corn)  43 72042900 Other waste and scrap of alloy steel  44 8708999 Other parts and accessories of the motor vehicles of headings 87.01 to 87.05  45 15121110 Sunflower-seed or safflower oil and fractions thereof, crude oil, Marketed and supplied for use in the process of cooking food  46 71129990 Other waste and scrap of precisious metal or of metal clad with precious metal.  47 85176290 Other waste and scrap of ouse when carried in the hand or on the person (excluding two-way radios)  48 72142000 Containing indentations, ribs, grooves or other deformations produced during the rolling process or twisted after rolling  49 39049000 Other Polymers of vinyl chloride or of other halogenated olefins		4.9	0.0
33 62171090 Other clothing accessories 34 63019000 Other blankets and travelling rugs 35 7602099 Other aluminium waste and scrap 36 11042310 Chopped dried kernels, of maize(corn) not further prepared or processed 37 84295190 Other front -end shovel loaders 38 84264190 Other works trucks fitted with a crane and designed for cointainer handling 39 58081000 Braids in the piece 40 74040090 Other copper wasteand scrap 41 42034000 Other clothing accessories 42 23021000 Bran, sharps and other residues, Of maize (corn) 43 72042900 Other waste and scrap of alloy steel 44 87089990 Other parts and accessories of the motor vehicles of headings 87.01 to 87.05 45 15121110 Sunflower-seed or safflower oil and fractions thereof, crude oil, Marketed and supplied for use in the process of cooking food 46 71129990 Other waste and scrap of precisious metal or of metal clad with precious metal. 47 85176290 Other Apparatus designed for use when carried in the hand or on the person (excluding two-way radios) 48 72142000 Containing indentations, ribs, grooves or other deformations produced during the rolling process or twisted after rolling	4.2	4.2	0.0
3463019000Other blankets and travelling rugs3576020090Other aluminium waste and scrap3611042310Chopped dried kernels, of maize(corn) not further prepared or processed3784295190Other front -end shovel loaders3884264190Other works trucks fitted with a crane and designed for cointainer handling3958081000Braids in the piece4074040090Other copper wasteand scrap4142034000Other clothing accessories4223021000Bran, sharps and other residues, Of maize (corn)4372042900Other waste and scrap of alloy steel4487089990Other parts and accessories of the motor vehicles of headings 87.01 to 87.054515121110Sunflower-seed or safflower oil and fractions thereof, crude oil, Marketed and supplied for use in the process of cooking food4671129990Other waste and scrap of precisious metal or of metal clad with precious metal.4785176290Other Apparatus designed for use when carried in the hand or on the person (excluding two-way radios)4872142000Containing indentations, ribs, grooves or other deformations produced during the rolling process or twisted after rolling4939049000Other Polymers of vinyl chloride or of other halogenated olefins	3.9	3.9	0.0
76020090 Other aluminium waste and scrap Chopped dried kernels, of maize(corn) not further prepared or processed Chopped dried kernels, of maize(corn) not further prepared or processed Chopped dried kernels, of maize(corn) not further prepared or processed Chopped dried kernels, of maize(corn) not further prepared or processed Chopped dried kernels, of maize (corn) Chopped dried kernels Chopped dried ker	3.6	3.6	0.0
36 11042310 Chopped dried kernels, of maize(corn) not further prepared or processed 37 84295190 Other front -end shovel loaders 38 84264190 Other works trucks fitted with a crane and designed for cointainer handling 39 58081000 Braids in the piece 40 74040090 Other copper wasteand scrap 41 42034000 Other clothing accessories 42 23021000 Bran, sharps and other residues, Of maize (corn) 43 72042900 Other waste and scrap of alloy steel 44 87089990 Other parts and accessories of the motor vehicles of headings 87.01 to 87.05 45 15121110 Sunflower-seed or safflower oil and fractions thereof, crude oil, Marketed and supplied for use in the process of cooking food 46 71129990 Other waste and scrap of precisious metal or of metal clad with precious metal. 47 85176290 Other Apparatus designed for use when carried in the hand or on the person (excluding two-way radios) 48 72142000 Containing indentations, ribs, grooves or other deformations produced during the rolling process or twisted after rolling	3.5	3.5	0.0
84295190 Other front -end shovel loaders  84264190 Other works trucks fitted with a crane and designed for cointainer handling  84264190 Other works trucks fitted with a crane and designed for cointainer handling  874040090 Braids in the piece  40 74040090 Other copper wasteand scrap  41 42034000 Other clothing accessories  42 23021000 Bran, sharps and other residues, Of maize (corn)  43 72042900 Other waste and scrap of alloy steel  44 87089990 Other parts and accessories of the motor vehicles of headings 87.01 to 87.05  45 15121110 Sunflower-seed or safflower oil and fractions thereof, crude oil, Marketed and supplied for use in the process of cooking food  46 71129990 Other waste and scrap of precisious metal or of metal clad with precious metal.  47 85176290 Other Apparatus designed for use when carried in the hand or on the person (excluding two-way radios)  48 72142000 Containing indentations, ribs, grooves or other deformations produced during the rolling process or twisted after rolling  49 39049000 Other Polymers of vinyl chloride or of other halogenated olefins	3.5	3.5	0.0
3884264190Other works trucks fitted with a crane and designed for cointainer handling3958081000Braids in the piece4074040090Other copper wasteand scrap4142034000Other clothing accessories4223021000Bran, sharps and other residues, Of maize (corn)4372042900Other waste and scrap of alloy steel4487089990Other parts and accessories of the motor vehicles of headings 87.01 to 87.054515121110Sunflower-seed or safflower oil and fractions thereof, crude oil, Marketed and supplied for use in the process of cooking food4671129990Other waste and scrap of precisious metal or of metal clad with precious metal.4785176290Other Apparatus designed for use when carried in the hand or on the person (excluding two-way radios)4872142000Containing indentations, ribs, grooves or other deformations produced during the rolling process or twisted after rolling4939049000Other Polymers of vinyl chloride or of other halogenated olefins	3.3	3.3	0.0
870 58081000 Braids in the piece  40 74040090 Other copper wasteand scrap  41 42034000 Other clothing accessories  42 23021000 Bran, sharps and other residues, Of maize (corn)  43 72042900 Other waste and scrap of alloy steel  44 87089990 Other parts and accessories of the motor vehicles of headings 87.01 to 87.05  45 15121110 Sunflower-seed or safflower oil and fractions thereof, crude oil, Marketed and supplied for use in the process of cooking food  46 71129990 Other waste and scrap of precisious metal or of metal clad with precious metal.  47 85176290 Other Apparatus designed for use when carried in the hand or on the person (excluding two-way radios)  48 72142000 Containing indentations, ribs, grooves or other deformations produced during the rolling process or twisted after rolling  49 39049000 Other Polymers of vinyl chloride or of other halogenated olefins	3.1	3.1	0.0
74040090 Other copper wasteand scrap Al 42034000 Other clothing accessories Al 23021000 Bran, sharps and other residues, Of maize (corn) Al 72042900 Other waste and scrap of alloy steel Al 87089990 Other parts and accessories of the motor vehicles of headings 87.01 to 87.05 Al 15121110 Sunflower-seed or safflower oil and fractions thereof, crude oil, Marketed and supplied for use in the process of cooking food Al 71129990 Other waste and scrap of precisious metal or of metal clad with precious metal. Al 85176290 Other Apparatus designed for use when carried in the hand or on the person (excluding two-way radios) Containing indentations, ribs, grooves or other deformations produced during the rolling process or twisted after rolling  Other Polymers of vinyl chloride or of other halogenated olefins	3.1	3.1	0.0
41 42034000 Other clothing accessories 42 23021000 Bran, sharps and other residues, Of maize (corn) 43 72042900 Other waste and scrap of alloy steel 44 87089990 Other parts and accessories of the motor vehicles of headings 87.01 to 87.05 45 15121110 Sunflower-seed or safflower oil and fractions thereof, crude oil, Marketed and supplied for use in the process of cooking food 46 71129990 Other waste and scrap of precisious metal or of metal clad with precious metal. 47 85176290 Other Apparatus designed for use when carried in the hand or on the person (excluding two-way radios) 48 72142000 Containing indentations, ribs, grooves or other deformations produced during the rolling process or twisted after rolling 49 39049000 Other Polymers of vinyl chloride or of other halogenated olefins	2.9	2.9	0.0
23021000 Bran, sharps and other residues, Of maize (corn)  72042900 Other waste and scrap of alloy steel  72042900 Other parts and accessories of the motor vehicles of headings 87.01 to 87.05  72042900 Other parts and accessories of the motor vehicles of headings 87.01 to 87.05  72042900 Other parts and accessories of the motor vehicles of headings 87.01 to 87.05  72042900 Other parts and accessories of the motor vehicles of headings 87.01 to 87.05  72042900 Other vaste and scrap of precisious metal or of metal clad with precious metal.  72042900 Other Apparatus designed for use when carried in the hand or on the person (excluding two-way radios)  72042900 Containing indentations, ribs, grooves or other deformations produced during the rolling process or twisted after rolling  72042900 Other Polymers of vinyl chloride or of other halogenated olefins	2.9	2.9	0.0
72042900 Other waste and scrap of alloy steel Other parts and accessories of the motor vehicles of headings 87.01 to 87.05  Sunflower-seed or safflower oil and fractions thereof, crude oil, Marketed and supplied for use in the process of cooking food  Other waste and scrap of precisious metal or of metal clad with precious metal.  Other Apparatus designed for use when carried in the hand or on the person (excluding two-way radios)  Containing indentations, ribs, grooves or other deformations produced during the rolling process or twisted after rolling  Other Polymers of vinyl chloride or of other halogenated olefins	2.9	2.9	0.0
44 87089990 Other parts and accessories of the motor vehicles of headings 87.01 to 87.05 45 15121110 Sunflower-seed or safflower oil and fractions thereof, crude oil, Marketed and supplied for use in the process of cooking food 46 71129990 Other waste and scrap of precisious metal or of metal clad with precious metal. 47 85176290 Other Apparatus designed for use when carried in the hand or on the person (excluding two-way radios) 48 72142000 Containing indentations, ribs, grooves or other deformations produced during the rolling process or twisted after rolling 49 39049000 Other Polymers of vinyl chloride or of other halogenated olefins	2.9	2.9	0.0
Sunflower-seed or safflower oil and fractions thereof, crude oil, Marketed and supplied for use in the process of cooking food  Other waste and scrap of precisious metal or of metal clad with precious metal.  Other Apparatus designed for use when carried in the hand or on the person (excluding two-way radios)  Containing indentations, ribs, grooves or other deformations produced during the rolling process or twisted after rolling  Other Polymers of vinyl chloride or of other halogenated olefins	2.9	2.9	0.0
cooking food  46 71129990 Other waste and scrap of precisious metal or of metal clad with precious metal.  47 85176290 Other Apparatus designed for use when carried in the hand or on the person (excluding two-way radios)  48 72142000 Containing indentations, ribs, grooves or other deformations produced during the rolling process or twisted after rolling  49 39049000 Other Polymers of vinyl chloride or of other halogenated olefins	2.9	2.9	0.0
47 85176290 Other Apparatus designed for use when carried in the hand or on the person (excluding two-way radios) 48 72142000 Containing indentations, ribs, grooves or other deformations produced during the rolling process or twisted after rolling 49 39049000 Other Polymers of vinyl chloride or of other halogenated olefins	2.8	2.8	0.0
<ul> <li>72142000 Containing indentations, ribs, grooves or other deformations produced during the rolling process or twisted after rolling</li> <li>39049000 Other Polymers of vinyl chloride or of other halogenated olefins</li> </ul>	2.6	2.6	0.0
rolling  49 39049000 Other Polymers of vinyl chloride or of other halogenated olefins	2.5	2.5	0.0
, ,	2.4	2.4	0.0
50 07102200 Beans (Vigna spp., Phaseolus spp.) (uncooked or cooked by steaming or boiling in water), frozen		2.4	0.0
		2.4	0.0
	•	10,207.3	98.6
Other Exported		147.5	1.4
Total 1	10,354.9	10,354.9	100.0

## 7.0 Concepts, Sources and Methods

IMTS are compiled by the International Merchandise Trade Statistics Section of Statistics Botswana, and uses the General Trade system. International Merchandise Trade refers to external trade in goods only. International Service Trade Statistics (ISTS) are however not compiled by this section. The primary source of international merchandise trade data is the Customs & Excise Division at the Botswana Unified Revenue Service (BURS). The Customs & Excise Division is responsible for data capture for both computerised and manual borders, and the monthly raw data files are transferred to Statistics Botswana for data processing.

Imports are valued CIF (cost, insurance & freight), while exports are valued FOB (free on board). The value of imports includes transport and insurance costs to the importing country. The Exports value consists only of the value of goods as they leave the exporting country.

## 7.1 Time of Recording of Trade

IMTS is compiled using date of recording of trade as opposed to date of assessment of goods by customs. This means that as goods cross the border, trade is recorded and this is the reference month for compilation of IMTS. Some of these goods may however be held by customs for some time pending final assessment for tax or duty purposes.

If the final assessment is done later, for example two or three months, or even more, after the goods had crossed the border, the affected trade will then update trade for the particular month when the goods crossed the border, therefore it does not form part of trade for the month during which the final assessment was done. This is mostly common with imports. Revision of data for the month preceding the one under review will normally show high values as compared to revisions for other months due to more goods (from the previous month) being released after final assessment.

## 7.2 Concepts and Definitions

- i. Domestic Exports: These are goods originating from the compiling country, being permanently exported out of the country for consumption in the outside world. This includes products from customs inwards processing; for example, if a country imports wheat, processes the wheat into bread flour and exports the bread flour and bye products from the milling process, these will all leave the country as domestic exports.
- ii. Re Exports: These are exports of foreign goods that were initially recorded as imports into the compiling country. These goods are exported in the same state that they came in except for wear and tear. An example will be re-exportation of a motor vehicle that was initially imported into the compiling country and after being used it is now being exported to a foreign country.
- iii. Total exports: This is the sum of domestic exports and re-exports
- **iv.** Imports: These are goods imported from the outside world, into the compiling country, for local consumption. This includes re-importation of locally produced goods that were initially exported and are now being imported back into the country.
- v. Trade Balance (Net Export): This refers to the total value of goods exported minus the total value of goods imported by a given economy in a given period of time. A positive trade balance (trade surplus) indicates that a country is exporting more in value terms than it is importing. A negative trade balance (trade deficit) indicates that the country is importing more than it is exporting.

#### 7.3 Exclusions from IMTS

- i. Goods in Transit This is trade that is simply passing through the compiling country solely for the purpose of being transported to another country.
- **ii. Goods temporarily admitted or dispatched** These are goods that, at the time of admission/dispatch, are intended to stay in the receiving country temporarily and that after their stay they will be returned in the same state. These goods include display equipment for trade fairs and exhibitions, commercial samples, means of transport, containers, equipment for working, etc.
- iii. Monetary Gold- This is gold to which the monetary authorities have title and is held as reserve assets.
- iv. Issued banknotes and securities and coins in circulation-These goods represent evidence of financial claims and are excluded from IMTS

The above list of exclusions from IMTS is, however, not exhaustive and only a few that are common, simple, straightforward and easy to understand have been picked as examples.