

CRIME STATISTICS *REPORT 2019*

Crime, Civil and Vital Unit Census and Demography Division.

Statistics Botswana | Private Bag 0024, Gaboronel **Tel:** 3671300 | **Fax:** 3952201 **E-mail:** info@statsbots.org.bw | **Website:** www.statsbots.org.bw



Published by

STATISTICS BOTSWANA Private Bag 0024, Gaborone Tel: 3671300 Fax: 3952201 E-mail: info@statsbots.org.bw Website: www.statsbots.org.bw

March 2021

Contact: **Crime, Civil and Vital Unit Census and Demography Division** Tel: (267)3671300 (267)3718148 Fax: (267) 3952201

ISBN No. 978-99968-907-2-7 (e-book)

Extracts may be published if source is duly acknowledged

Copyright © Statistics Botswana 2021



CRIME STATISTICS REPORT 2019

Criminal Cases an overview

A criminal case is a court proceeding in which a person who is charged with having committed or omitted an act against the community or state is brought to trial and either found not guilty or guilty and sentenced. Virtually all criminal court cases start in magistrates' courts. The less serious cases are handled entirely in magistrates courts with over 90 % of all cases being dealt with at that level. The more serious offences are passed on to the high court either for sentencing after the defendant has been found guilty in magistrate court or trial with the judge or jury. The high court deals with cases from the magistrate's court for sentencing, trial or appeal against magistrate's court decision.

Cases which are committed for sentencing are transferred to high court for sentencing only after a defendant has been convicted in magistrate's courts. This would occur where a magistrate believes that the do not have the powers to apply an appropriate sanction to defendant.

Preface

Statistics Botswana on Crime statistics produces the eleventh crime report. The report currently covers completed court cases at the magistrate courts and high court. It provides findings of the 2019 decided criminal cases from all Courts in Botswana.

The analysis is only focused on decided criminal cases and excludes other cases such as civil and matrimonial cases and all pending cases.

The report is based on data obtained from all twenty three magisterial courts. Two regional offices and three high courts in the Country. The crime classification used in the analysis of the data was adopted from the Irish Crime classification and adapted for the Botswana situation. Data was sourced electronically from the Case Information Management System (CIMS) located at the Gaborone High Court.

This Report has an introductory background followed by discussion of findings, conclusions and tables and crime classification schedule appended at the end. For analysis offences were classified into broader Crime Classifications as follows; homicide. Sexual, threat to murder, dangerous or negligent acts, kidnapping. Robbery, burglary, theft and related offences, fraud, controlled drugs, weapons and explosives, damage to property, public order and other social code, road and traffic, offences against government and justice procedures and then offences not elsewhere classified category.

I would like to acknowledge and appreciate the contributions of the Administration of Justice for providing data for the production of this report.

B. Mguni Statistician General March 2021

Contents

Criminal cases an overview	4
Preface	4
1.0 Introduction	6
1.1 Coverage	6
1.2 Challenges	7
2.0 FINDINGS	7
2.1 Trend of the total number of decided 2015-2019	7
2.2 Decided Cases by Months	7
2.4 Accused by Sex and Age	8
2.5 Decided cases by Magistrate courts	9
2.6 Offences Committed	10
2.7 Accused by Age	11
Table 1: Percentage Distribution of Offences within Age Group of Accused. 2019	11
2.8 Plea and verdict	11
Table 2a: Percentage distribution of offences by Plea and Verdict-2019	12
2.9 Verdicts and Age group	12
Table 2b: Total Number of offences by Plea and Age group-2019	13
2.10 Sentence	13
2.0 Decided cases by High Courts	14
3.1 Total number of accused by age	14
3.2 Number of Accused by Verdict and Sex	15
Table 3a. The total number of high courts Accused for the year 2019	15
4.0 Conclusion	15

Appendix A 16

Table 1: Percentage Distribution of Decided Cases and accused by Magisterial Courts – 2019	16
Table 2: Total Number of decided cases by Magistrate Courts: 2014-2019	17
Table 3: Number of Decided Cases by Magisterial Court and Month-2019	18
Table 4: Number of Accused by Magisterial Court. Sex and Age -2019	
Table 4: Number of Accused by Magisterial Court. Sex and Age-2019 (cont'd)	
Table 4: Number of Accused by Magisterial Court. Sex and Age - 2019 (cont'd)	
Table 4: Number of Accused by Magisterial Court. Sex and Age -2019 (cont'd)	22
Table 5: Total number of Offences by Magisterial Court and Sex of Accused – 2019	23
Table 5: Total number of Offences by Magisterial Court and Sex of Accused – 2019 (cont'd)	24
Table 5: Total number of Offences by Magisterial Court and Sex of Accused – 2019 (cont'd)	25
Table 5: Total number of Offences by Magisterial Court and Sex of Accused – 2019 (cont'd)	26
Table 6: Total Number of Offences by Sex and Age of Accused -2019	27
Table 6: Total Number of Offences by Sex and Age of Accused -2019 (cont'd	27
Table 6: Total Number of Offences by Sex and Age of Accused - 2019 (cont'd)	28
Table 6: Total Number of Offences by Sex and Age of Accused - 2019 (cont'd)	28
Table 7: Total Number of Offences by Sex and verdict -2019	29
Table 7: Total Number of Offences by Sex and verdict -2019 (cont'd)	30
Table 7: Total Number of Offences by Sex and verdict -2019 (cont'd)	
Table A8: Percentage distribution of accused by offence and verdict – 2019	32
Table A9: Total Number of Cases by Age group of Accused and Type of Plea-2019	32
Table 10: Percentage Distribution of Accused by Verdict and Plea-2019	33
Table A11: Percentage Distribution of Accused by Offence and Verdict-2019	33
Appendix B	34

1.0 Introduction

This report is published annually by the Crime and Vital Statistics Unit of Statistics Botswana. The data used in this report is extracted from the Case Information management System (CIMS) of the Administrative of Justice. The report highlights only decided criminal cases attended to and closed by Magistrate and high Courts in the year 2019.

Magistracy and High Court performs a very pivotal role in the Judiciary of this country. The Magistrates try the bulk of the offences committed in this country and they handle the majority of common disputes while the high court deals with referred cases and mostly Homicides offences.

The following services are obtainable at the Courts:

- Family related cases such as paternity and maintenance orders
- Adoption of children
- Restraining orders in domestic violence cases
- Civil suits; here individuals sue others for non-payment of debts, breach of contracts etc.
- Motion Court
- Criminal trials- Magistrates Courts hear the bulk of criminal cases such as rape, Robbery, Theft and assault etc.

It should however be noted that this report currently restricts itself to the analysis of criminal cases tried in these courts. Data is received from the High Court in electronic format, Edited and offences categorised according to the adopted Crime Classifications and court case statistics reports produced yearly. Magisterial Courts are categorized into two regions as follows:

- 1. The Southern region which comprises of the Broadhurst Magisterial Court consists of,, Village, Extension II,, Ramotswa, Lobatse, Jwaneng, Mochudi, Kanye, Molepolole, Hukuntsi, Tsabong, and Gantsi Magisterial Courts,
- 2. The Northern region includes the Francistown Magisterial Court consists of, Selibe- Phikwe,, Bobonong, Mahalapye, Serowe, Palapye, Letlhakane, Masunga, Maun,, Gumare and Kasane Magisterial Courts,

While the High courts are based in Gaborone and Francistown,, there will be few indications of cases found in Lobatse High court which is now closed, These would be the cases carried forward from the time the Lobatse High court was still operating,

For the purpose of analysis, offences have been classified into the broad categories of homicide, Sexual offences, threat to murder, dangerous or negligent acts, Kidnapping, Robbery, Burglary, theft and related offences, Fraud, controlled drugs, weapons and explosives, ,damage to property, public order and other social code, road and traffic, offences against government and justice procedures and the offences not elsewhere classified category. These broad classifications were adopted from the Irish Crime Classification.

The Principal Offence Rule was not applied when analysing the data, instead, at most four (4) offences committed by the accused were used. As such, the number of accused is likely to be less than the number of offences committed. The principal offence rule states that if a person commits more than one offence simultaneously, only the most serious offence is recorded and in that case the number of accused will always be equal to the number of offences committed. It is however, worth noting that for some tables such as those cross tabulated by verdict or sentence only one offence has been used and that is the first in the list of offences not necessarily the most serious.

This report provides a profile of the characteristics of the defendants and data about the offences which they have been charged with, their guilt or innocence and sentence outcomes for those proven guilty.

It should however be noted that not all decided cases were initially filed in 2019 but some had been brought forward from previous years and concluded or decided in the year 2019. Additionally, not all cases registered in 2019 were disposed of in the same year as such they were carried forward to the next year.

1.1 Coverage

Statistics Botswana (SB) analyses secondary data on criminal cases from all Courts in Botswana. The data is collected by the Administration of Justice department (AOJ) through the Case Information Management System (CIMS). All Magistrate Courts in the country are connected to the system that is housed at the Gaborone High Court and information on cases is entered directly into the system in real time. The data needed for statistical purposes is then extracted and given to SB in electronic format for analysis.

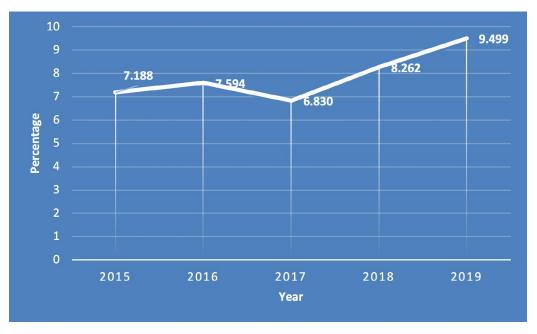
1.2 Challenges

Since the information in the system is meant largely for administrative purposes, some variables crucial for statistical purposes such as sex and age of the accused date of the initial filing date of judgement are at times omitted. In some cases offences and verdicts were not consistently entered into the system leading to a lengthened and cumbersome process of data cleaning, classification and coding.

2.0 FINDINGS

2.1 Trend of the total number of decided 2015-2019

Chart 1 below shows the distribution of decided cases from 2015 to 2019. The cases which were decided from 2015 to 2019 declined in 2017 implying that the number of decided cases increased during most of the period and declined between 2016 and 2017. There was a gradual increase from 7,188 in 2015 to 7,594 in 2016 followed by a slight drop to 6,830 in 2017. However, between 2017 and 2019 there was an increase in the number of cases that were decided or disposed of from 6,830 in 2017 to 9,499 in 2019.

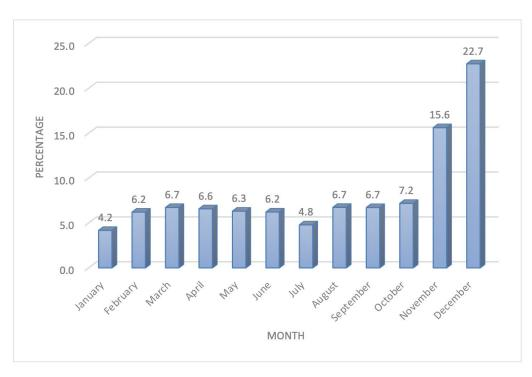


Chart_1: Decided cases. 2015-2019

2.2 Decided Cases by Months

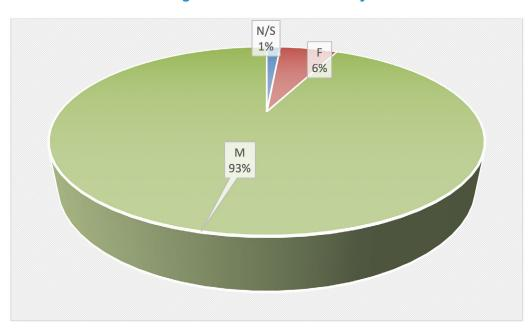
The results show that there were 9,499 decided cases in 2019. The highest proportion (22.7 percent) of cases was decided in December. This was followed by 15.6 percent cases disposed of in November. The lowest proportion of cases disposed of was recorded in January (4.2 percent) followed by those disposed of in July (4.8 percent).

Chart_2: Percentage Distribution of Decided Criminal Cases by Month-2019



2.4 Accused by Sex and Age

Chart 3 below depicts that Female participation in criminal activities is low when compared to their male counterparts. Overall, males constituted 93.0 percent of the accused while females constituted only 6.0 percent and Only 1.0 per cent of the accused persons did not have their sex stated.

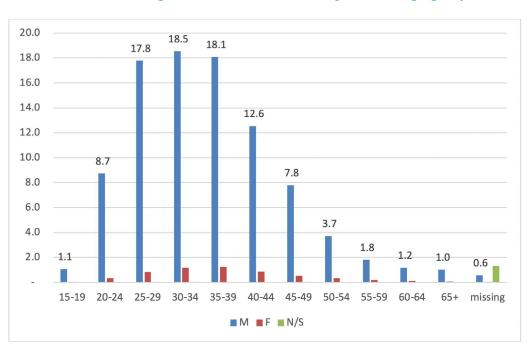




Male proportions were higher than female proportions throughout all the age groups. High numbers of accused were recorded from age groups 25-29 to age group 35-39 with a peak at age group 30-34 for both sexes.

The findings show that the number of females accused is lowest at age group 15-19 with 0.0 percent, a difference of 1.0 percentage points when compared to their male counterparts. The Accused Females aged 60-64 and 65+ were almost at par. with 0.1 percent and 0.1 percent respectively. The accused males whose age was not specified was recorded at 1.2 and compared to 1.03 percent of their female counterparts. The accused who had neither their gender nor age stated was recorded at 1.3 percent.

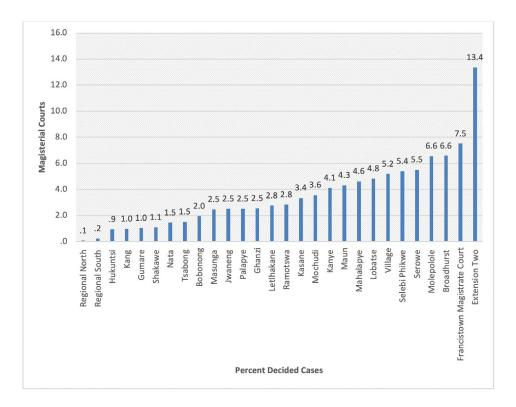
The results show that crime is mostly prevalent at younger ages and decreases as age increases for both sexes. This trend follows the same pattern observed in earlier years (from 2012 to date) for both age and sex.



Chart_4: Percentage Distribution of accused by Sex and Age group-2019

2.5 Decided cases by Magistrate courts

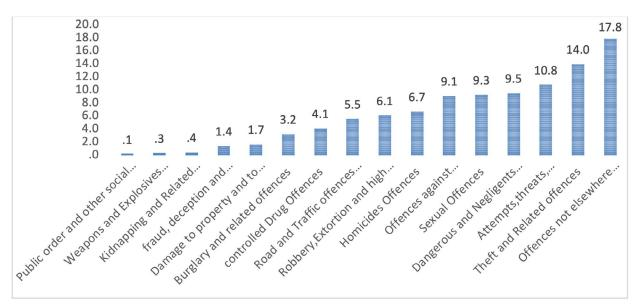
Of the 9,499 cases disposed of across all magistrates court in 2019, Extension II Magistrate court accounted for the highest percentage cases disposed of (13.4 percent) followed by the Francistown Magistrate court at 7.5 percent. The lowest was recorded at the Regional North and Regional North courts with 0.1 and 0.2 percent respectively in 2019. Hukuntsi, Kang, Gumare and Shakawe were almost at par with roughly 1.0 percent of decided cases each. The distribution increased gently from Regional north Magistrate up to Francistown magistrate and then sharply to Extension 11.



Chart_5: Percentage distribution of decided cases by Magisterial Courts- 2019

2.6 Offences Committed

At most four of the offences committed by an accused were analysed in this report. The findings of the report show that the total number of offences recorded from the decided cases in 2019 stands at 13,906 compared to 12,105 recorded in 2018 (see Tables 6 below)

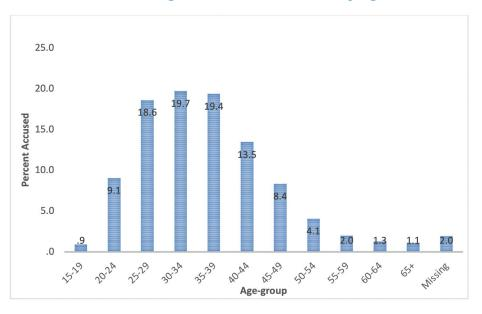


Chart_6: Percentage distribution of offences committed 2019

Chart 6 above shows that Offences not elsewhere classified was the most common offence committed accounting for 17,8 percent of all the offences committed. This offence involves but not limited to the importation /control/welfare of animals offences. fisheries/maritime offences, immigration/ carrier liabilities, stock theft and precious stones offences, This offence was followed by theft and related offences with 14,0 percent, The least offence was Public order and other social code offences which includes Disorderly conduct, trespass offences, liquor licensing offences, prostitution offences, regulated betting and social code offences not elsewhere classified.

It should be noted here that 2019 had a high percentage of kidnapping offences compared to all the years (starting in 2012). In 2018 kidnapping was 0.1 at par with public order and other social code. This year the former increased by 0.7 percentage points (from 1.1 in 2018 to 0.4 in 2019) there were only 11 cases involving kidnapping during the year 2017.

Sexual offences are on the rise, increasing from 6.3 in 2018 to 9.3 in 2019. There was a significant increase in homicides offences as well. 2018 recorded 4.1 percent of homicides offences compared to 6.7 percent recorded in 2019. Attempts /threats to murder constituted 10.8 percent of all decided cases. It should however be noted that though closed at magistrates courts all homicide cases are committed to the High Court for trial and final judgement.



Chart_7: Percentage Distribution of Accused by Age 2019

2.7 Accused by Age

The majority of the accused were concentrated within the youth population aged 25 -39; this is depicted by chart 7 above and table 1 below. The young and active are prone to do crime compared to the old and tired. The crime percentage are low at ages 15-19 and increases at ages 25-39 and then start declining at senior ages (45-49)

Table 1 shows percentage distribution of offences by age of accused persons. The distribution reveals that youth were leading in different types of crimes with the age group 30-34 leading at 19.7 percent of total offences recorded followed closely by age group 35-39 at 19.4 percent. The results show that the accused who appeared for hearing for homicide were concentrated within age groups 20-24 up to 35-39 with age group 25-29 and 30-34 accounting for 25.6 and 19.2 percent respectively. These were followed by age group 35-29 with 17.4 percent and 20-24 accounting 15.7 percent while age groups 55-59, 60-64 and 65 and above were having roughly 1.0 percent of homicide offences each. The results show that most of the offences are committed by persons aged 25-34. Highest proportions for almost all offences are recorded in these age groups. It is however interesting to note that offences involving public order and other social code offences fraud and deception and offences against government justice procedures and organisation of crime are more prevalent among those aged 35 and up to 49 years. This is in order since such crimes do not need physical fitness.

The 20-24 years olds also are more involved in cases involving sexual offences. Robbery, Burglary, homicide and theft and related offences accounting for more than 10 percent in each of the offences. Overall, the 15-19, 65+ and 60-64 age groups are the least in terms of crime committal. 15-19 and 65+ are at par with 1.1 percent each and 60-64 having 1.3 percent of total offences committed.

Criminal Offences	15-19	20-24	25-29	30-34	35-39	40-44	45-49	50-54	55-59	60-64	65+	missing	Total
Homicides Offences	1.7	15.7	25.6	19.2	17.4	9.3	4.4	2.3	1	1.1	1.4	1	100
Sexual Offences	1.9	18.3	28.1	21.4	12.4	7.4	5.2	1.8	1.4	0.9	0.4	0.8	100
Attempts, threats. Assaults, harassments and related offences	0.4	7.5	18.9	21.5	20.2	12.9	8.6	3.7	1.7	1.2	1.1	2.3	100
Dangerous and Negligents Acts	0.3	1.9	13.7	22.2	24.4	18.1	10.6	5.3	1.7	0.9	0.3	0.6	100
Kidnapping and Related offences	0	0	1.9	28.3	28.3	13.2	9.4	9.4	3.8	1.9	1.9	1.9	100
Robbery, Extortion and high jacking offences	2.8	21.9	31.5	19.7	14.4	5.6	1.2	0.7	0.5	0	0.1	1.6	100
Burglary and related offences	3	16.3	23.7	25.4	16.5	8.9	3.2	0.5	0.5	0	0	2	100
Theft and Related offences	2.4	10.3	23.9	20.1	18.8	12.9	5.1	2.3	1.8	0.5	0.3	1.6	100
Fraud. deception and Related Offences	0	0.6	8.6	19	21.3	20.1	12.6	5.7	2.9	1.1	0	8	100
controlled Drug Offences	0	5.8	19.2	26.4	18.6	12.6	6.6	4.1	2.1	1.2	0.4	2.9	100
Weapons and Explosives Offences	0	5.3	10.5	13.2	21.1	15.8	13.2	2.6	5.3	0	0	13.2	100
Damage to property and to the environment	1	7.7	17.3	26	21.6	13.5	4.8	3.8	1.4	1.4	1	0.5	100
Public order and other social code offences	0	0	5.6	22.2	16.7	11.1	22.2	16.7	0	5.6	0	0	100
Road and Traffic offences (NEC)	0.1	0.7	7.6	16.1	25.4	18.4	14.8	8.4	5.5	1.9	0.7	0.3	100
Offences against Government. justice procedures and organisation of crime	0.1	1.7	5.6	13.2	18.5	21.4	17.8	9.5	4	3.2	2.6	2.4	100
Offences not elsewhere classified	0.6	8.1	15.6	17.7	21.4	14.1	9.4	4.3	1.8	1.9	2.4	2.6	100
Total	1.1	9.1	18.6	19.7	19.4	13.5	8.4	4.1	2	1.3	1.1	1.8	100

Table 1: Percentage Distribution of Offences within Age Group of Accused. 2019

2.8 Plea and verdict

Table 2.a below shows the 2019 crime distributed by plea and verdict and that 13.1 percent of the accused pleaded guilty whilst almost half (50.2) pleaded not guilty. The results reveal that out of those who pleaded guilty only 8.6 were indeed found guilty and were either fined or sentenced. Of those who pleaded not guilty, almost 16 percent were withdrawn and 8.6 were also found guilty and sentenced.

It's worth mentioning that 35 percent of all the cases were withdrawn. Of those who pleaded not guilty, 8.6 percent were found guilty and sentenced and 15.7 percent were withdrawn. The table further indicates that 7.7 percent had their cases acquitted and discharged. 27.2 percent reserved their pleas while 2.3 percent of the offenders were discharged. It is shown from table 2a that only 2 percent of the offences were committed to the high court. This includes among other homicides.

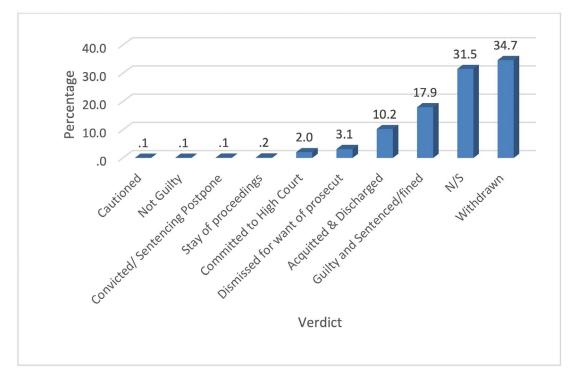
Chart 8 below also depicts the plea totals information in a graphic form.

Table 2a: Percentage distribution of offences by Plea and Verdict-2019

Table 2a: Total Number of offences by Plea and Verdict-2019

			Ple	a			
Verdict	N/S	Guilty	Not applicable	Not Guilty	Not yet taken	Reserved	Total
N/S	0.8	1.7	0.3	15.9	2.1	10.8	31.5
Acquitted & Discharged	0.0	0.2	0.0	6.3	0.3	0.8	7.7
Cautioned	-	0.1	-	0.0	-	-	0.1
Committed to High Court	0.0	0.0	0.0	0.3	0.1	1.7	2.0
Convicted/ Sentencing Postpone	-	0.0	-	0.1	-	0.0	0.1
Discharged	0.0	0.2	0.0	1.5	0.3	0.7	2.6
Dismissed for want of prosecut	0.0	0.3	0.0	1.7	0.3	0.8	3.1
Guilty and Fined/Sentenced	0.1	8.6	0.0	8.6	0.2	0.5	17.9
Not Guilty	-	-	-	0.1	-	-	0.1
Stay of proceedings	-	-	-	0.1	-	0.1	0.2
Withdrawn	0.1	2.1	0.5	15.8	4.4	11.8	34.7
Total	1.0	13.1	0.8	50.2	7.6	27.2	100.0

Chart_8: Percentage Distribution of Verdict-2019



2.9 Verdicts and Age group

Table 2b below shows that of the 50.2 percent accused who pleaded not guilty. Age groups 30-34 and 35-39 were at par with 10 percent each which is a difference of 9.7 percentage point from those aged 15-19. Among the accused who reserved their comment. The majority were those who were aged 25-29 (with roughly 6 percent). While age groups 15-19 and 65+ recorded low percentages in their total pleas (1.1 percent each). Age groups 25-29 up to 35-39 recorded the highest responses at roughly 19 percent each. The data reveals that most age groups recorded roughly 0.0 percent in all age groups for both pleas of not taken and not applicable.

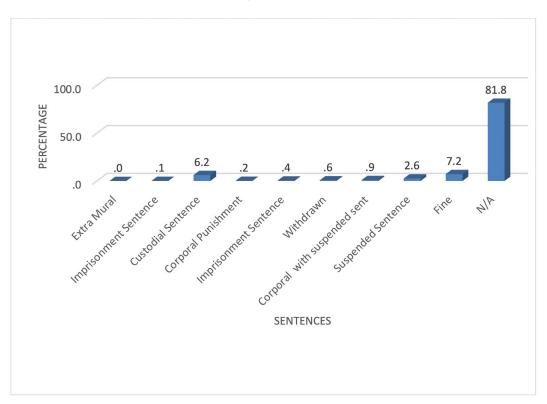
Age Group	Not Stated	Guilty	Not applicable	Not Guilty	Not yet taken	Reserved	Total
15-19	0.0	0.2	0.0	0.3	0.1	0.4	1.1
20-24	0.1	1.1	0.1	4.2	0.5	3.1	9.1
25-29	0.2	2.2	0.1	9.2	1.1	5.9	18.6
30-34	0.2	2.6	0.1	10.0	1.4	5.4	19.7
35-39	0.1	2.4	0.1	10.0	1.6	5.1	19.3
40-44	0.1	1.9	0.1	6.9	1.2	3.2	13.4
45-49	0.0	1.3	0.1	4.5	0.7	1.7	8.3
50-54	0.0	0.6	0.0	2.1	0.3	0.9	4.1
55-59	0.0	0.3	0.0	1.1	0.2	0.3	2.0
60-64	0.0	0.2	0.0	0.7	0.1	0.3	1.3
65+	0.0	0.1	0.0	0.6	0.1	0.2	1.1
missing	0.2	0.2	0.1	0.6	0.2	0.7	1.9
Total	1.0	13.1	0.8	50.2	7.6	27.2	100.0

Table 2b: Total number of Offences by Plea and Age Group-2019

2.10 Sentence

Various types of sentences are imposed depending on the seriousness of the offence and the previous criminal history of the offender.

The magistrate court can pass sentences ranging from fines to the death penalty for most serious crimes. Among Sentences there are the following main types: Discharge, Fine, custodial and imprisonment. There are also minor sentences which include extra mural, suspended sentence and corporal punishment which involves lashing of the offender.



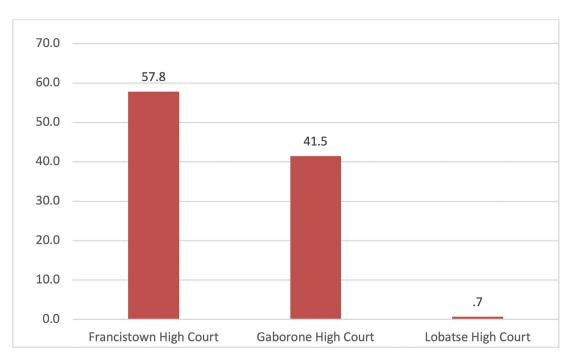
Chart_9: Percentage distribution of Sentences.

Out of 2,259 accused who were found guilty and sentenced in 2019 7.2 % paid fines while 6.2 % were given custodial and 2.6 % suspended sentences and sentences were not specified (81.1 %). The magistrate can also prefer a combination of sentences. Most of the offences were left without sentences as indicated by the table above. The length of time the cases took at the court cannot be analyzed in this report because information regarding that variable had lot a of gaps.

2.0 Decided cases by High Courts

The high court presides over matters beyond the jurisdiction of the lower courts and appeals emanating from the lower courts. It is the court that lies between the magistrate Court and the Court of appeal. It was created as a superior court of record with unlimited jurisdiction to hear and determine any criminal and civil cases under any law. So the high court is open for any types of cases from family matters to criminal matters. Currently there are three high court divisions with the main one been the headquarters at Gaborone, and others in Francistown and Lobatse.

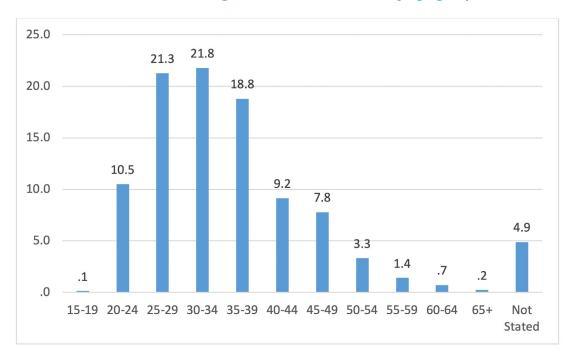
This report therefore captures cases that were dealt with within the three high courts. Francistown High court recorded the highest disposed cases (57.8%), followed by Gaborone High Court (41.5%) and Lobatse High Court which recorded the least number of cases (0.7%) in the year 2019. This is because the Lobatse High Court has being closed and these are just few cases that are been cleared off.



Chart_10: Percentage distribution of high court cases by courts.

3.1 Total number of accused by age

This trend depicts that the majority of the accused were the youths because the affected population is still active. The proportion of accused persons decreases as age increases. The dominating age group is 30-34 (same as in 2018) with 21.8 percent of the total accused recorded. Age group 15-19 recorded the least percentage of accused (0.1 percent) followed by 65+ age group with 0.2 percentage.



Chart_11: Percentage distribution of accused by age group

3.2 Number of Accused by Verdict and Sex

The total number of accused persons within high courts were 1,781. Out of these, 100 were found guilty and sentenced while 31 were Acquitted and discharged. There were 4 accused who were found guilty but were pronounced to be mentally unstable. An additional 18 cases were reportedly withdrawn before trail and the accused were discharged. Out of the total number of accused, 1,598 were males compared to 106 females while 77 accused did not have their sex stated. Male's offenders are still dominating even in high courts. The data shows that they are leading when it comes to committing serious crimes like Homicides and rape.

Verdict	Not Stated	F	Μ	Total
Acquitted & Discharged	-	-	31	31
Convicted/ Sentencing Postpone	-	-	5	5
Guilty and Sentenced/fined	2	3	95	100
Guilty but Insane	-	-	4	4
Withdrawn	-	2	16	18
Not Stated	75	101	1,447	1,623
Total	77	106	1,598	1,781

Table 3a. The total number of high courts Accused for the year 2019

4.0 Conclusion

Males commit more crime overall and more violent crimes than their female's counterparts. They commit more property crime except shoplifting which is equally distributed between the genders. Males appear to be more likely to reoffend.

A relationship between ageing and criminal activity has been noted since the beginning of the reports. Thus the proportion of the population involved in crime tends to peak in adolescence or early adulthood and then decline with age. It is then very clear that age is one of the strongest factors associated with criminal behaviour. There is also a relationship that exists between criminality and gender. Women have been much less likely than men to commit violent crimes and that pattern is persistent. Female's involvement in forms of property crimes-notably petty theft and fraud appears to be increasing.

Appendix A

Courts, 2019				<u> </u>
Magistrate Court	Cases	Percent	Accused	Percent
Regional North	7	.1	8	0.1
Regional South	23	.2	62	0.5
Hukuntsi	90	.9	112	0.9
Kang	93	1.0	123	1.0
Gumare	99	1.0	136	1.1
Shakawe	104	1.1	154	1.2
Nata	138	1.5	176	1.4
Tsabong	144	1.5	195	1.5
Bobonong	186	2.0	228	1.8
Masunga	236	2.5	290	2.3
Jwaneng	239	2.5	305	2.4
Palapye	239	2.5	312	2.5
Ghanzi	242	2.5	315	2.5
Letlhakane	263	2.8	322	2.6
Ramotswa	270	2.8	339	2.7
Kasane	319	3.4	402	3.2
Mochudi	340	3.6	454	3.6
Kanye	392	4.1	546	4.3
Maun	411	4.3	568	4.5
Mahalapye	440	4.6	612	4.9
Lobatse	460	4.8	615	4.9
Village	494	5.2	686	5.4
Selebi Phikwe	512	5.4	707	5.6
Serowe	525	5.5	739	5.9
Molepolole	624	6.6	874	6.9
Broadhurst	625	6.6	880	7.0
Francistown Magistrate Court	714	7.5	961	7.6
Extension Two	1,270	13.4	1,467	11.7
Total	9,499	100.0	12,588	100.0

Table A1: Percentage Distribution of Decided Cases by MagisterialCourts, 2019

Magisterial Court	2014	2015	2016	2017	2018	2019
Bobonong	89	77	167	173	177	186
Broadhurst	653	333	420	342	434	625
Extension 2	1312	1332	1152	1035	1568	1270
Francistown	1624	1087	915	785	616	714
Gantsi	190	159	148	146	120	242
Gumare	62	73	60	65	76	99
Hukuntsi	301	107	59	47	66	90
Jwaneng	206	148	125	124	130	239
Kang	-	-	21	30	61	93
Kanye	306	260	319	383	303	392
Kasane	248	181	180	209	280	319
Letlhakane	240	167	160	159	189	263
Lobatse	503	391	311	216	379	460
Mahalapye	306	178	326	322	481	440
Masunga	197	143	165	134	186	236
Maun	494	432	369	232	243	411
Mochudi	341	222	265	252	347	340
Molepolole	465	359	350	264	310	624
Nata	-	-	63	144	112	138
Palapye	330	358	280	279	306	239
Ramotswa	107	88	78	97	209	270
Regional North Regional	-	4	12	13	9	7
Regional South Regional	-	17	31	14	25	23
Selibe Phikwe	580	650	724	540	737	512
Serowe	23	63	408	415	419	525
Shakawe	-	-	-	51	101	104
Tsabong	205	157	157	90	127	144
Village	540	202	329	269	251	494
Total	9,322	7,188	7,594	6,830	8,262	9,499

Table 2 : Total Number of Decided Cases by Magisterial Courts 2012-2019

							Mont	h						
Magisterial	N/S	January	February	March	April	May	June	VINL	August	September	October	November	December	
Bobonong	75	6	6	10	6	5	5	5	7	8	12	26	15	18
Broadhurst	259	26	23	20	27	25	24	16	36	26	28	53	62	62
Extension 2	461	47	81	71	59	67	83	24	61	72	70	124	50	1,2
Francistown	301	15	14	28	15	34	24	14	35	23	32	80	99	7
Gantsi	90	4	10	1	6	4	7	4	15	3	16	49	33	2
Gumare	40	1	5	3	6	3	0	1	6	4	8	7	15	9
lukuntsi	22	6	7	8	1	3	1	0	5	10	0	23	4	
lwaneng	87	6	7	12	5	12	8	7	12	9	5	39	30	2
(ang	47	0	2	0	2	4	2	2	3	4	3	9	15	
anye	169	11	17	16	24	23	12	14	19	13	18	23	33	3
asane	140	6	10	14	21	9	6	11	16	9	17	50	10	3
etlhakane	116	10	9	7	5	7	7	3	18	12	12	32	25	2
obatse	174	19	33	11	34	25	25	10	20	17	12	29	51	4
Mahalapye	170	29	19	27	18	14	8	16	20	5	18	48	48	4
Masunga	75	8	5	6	9	5	18	5	16	9	6	39	35	2
Naun	135	28	17	23	9	8	25	12	26	8	13	55	52	4
Nochudi	141	13	20	24	11	11	9	13	19	11	13	23	32	3
Nolepolole	268	16	16	26	15	35	21	16	29	15	38	55	74	6
lata	66	5	2	2	1	4	3	3	3	6	4	21	18	1
alapye	96	12	12	11	15	10	17	0	11	10	9	16	20	2
lamotswa	97	9	44	29	7	15	7	3	7	10	8	22	12	2
Regional North Regional	4	0	1	1	0	1	0	0	0	0	0	0	0	
Regional South Regional	10	0	2	1	0	1	1	1	1	0	1	1	4	
elibe Phikwe	208	40	41	30	10	17	4	8	24	22	21	61	26	5
erowe	229	9	12	12	1	10	21	15	23	10	20	136	27	5
hakawe	47	4	7	7	2	6	1	4	4	4	3	1	14	1
sabong	59	2	13	4	3	6	4	7	10	5	8	22	1	1
/illage	189	6	10	23	25	31	12	15	51	12	21	61	38	4
iotal	3,775	338	445	427	337	395	355	229	497	337	416	1105	843	9,4

Table 3: Number of Decided Cases by Magisterial Court and Month-2019

					sex not s	TATED							
Magisterial Courts	15-19	20-24	25-29	30-34	35-39	40-44	45-49	50-54	55-59	60-64	65+	missing	Total
Bobonong	-	-	-	-	-	-	-	-	-	-	-	5	5
Broadhurst	-	-	-	-	-	-	-	-	-	-	-	17	17
Extension 2	-	-	-	-	1	-	-	-	-	-	-	15	16
Francistown	-	-	-	-	-	-	-	-	-	-	-	4	4
Gantsi	-	-	-	-	-	-	-	-	-	-	-	15	15
Hukuntsi	-	-	-	-	-	-	-	-	-	-	-	1	1
Jwaneng	-	-	-	-	-	-	-	-	-	-	-	5	5
Kanye	-	-	-	-	-	-	-	-	-	-	-	6	6
Kasane	-	-	-	-	-	-	-	-	-	-	-	6	6
Letlhakane	-	-	-	-	-	-	-	-	-	-	-	1	1
Lobatse	-	-	-	-	-	-	1	-	-	-	-	12	13
Mahalapye	-	-	-	-	-	-	-	-	-	-	-	5	5
Masunga	-	-	-	-	-	-	-	-	-	-	-	1	1
Maun	-	-	-	-	-	-	-	-	-	-	-	1	1
Mochudi	-	-	-	-	-	-	-	-	-	-	-	5	5
Molepolole	-	-	1	-	-	-	-	-	-	-	-	6	7
Nata	-	-	-	-	-	-	-	-	-	-	-	6	6
Palapye	-	-	-	1	-	-	-	-	-	-	-	1	2
Ramotswa	-	-	1	-	-	-	-	-	-	-	-	5	6
Regional South Regional	-	-	-	-	-	-	-	-	-	-	-	16	16
Selibe Phikwe	-	1	-	-	-	-	-	-	-	-	-	1	2
Serowe	-	-	-	-	-	-	-	-	-	-	-	1	1
Shakawe	-	-	-	-	-	-	-	-	-	-	-	6	6
Tsabong	-	-	-	-	-	-	-	-	-	-	-	2	2
Village	-	-	1	-	-	-	-	-	-	-	-	23	24
Total	-	1	3	1	1	-	1	-	-	-	-	166	173

Table 4: Total number of accused by Mgisterial Court, Sex and Age, 2018

Table 4 Cont'd: Total number of accused by Mgisterial Court, Sex and Age, 2018

						FEMALE							
Magisterial Courts	15-19	20-24	25-29	30-34	35-39	40-44	45-49	50-54	55-59	60-64	65+	missing	Total
Bobonong	-	1	2	1	2	4	3	-	1	-	-	1	15
Broadhurst	-	2	4	7	10	8	1	3	1	-	-	1	37
Extension 2	-	3	9	11	23	15	6	5	3	3	-	-	78
Francistown	-	4	7	20	18	10	9	4	2	4	1	-	79
Gantsi	-	-	3	6	3	1	2	-	-	-	-	-	15
Gumare	-	-	-	1	2	-	-	-	-	-	-	-	3
Hukuntsi	-	-	-	-	-	1	-	-	-	-	-	-	1
Jwaneng	-	1	5	6	1	4	5	2	-	-	-	-	24
Kang	-	1	2	1	1	-	1	-	2	-	-	-	8
Kanye	-	2	2	5	4	6	3	1	-	-	1	-	24
Kasane	-	-	7	11	6	4	4	1	1	-	1	-	35
Letlhakane	-	1	3	6	7	1	1	3	-	-	-	-	22
Lobatse	-	4	11	12	7	2	4	3	-	-	-	-	43
Mahalapye	1	2	4	6	2	3	3	4	1	2	-	-	28
Masunga	-	1	4	4	4	2	1	1	-	1	-	-	18
Maun	-	1	6	11	4	7	3	-	1	-	-	-	33
Mochudi	-	1	1	5	2	2	3	2	2	-	-	-	18
Molepolole	-	3	3	2	6	9	1	3	2	1	2	-	32
Nata	-	-	1	3	1	1	-	-	-	1	-	-	7
Palapye	-	1	2	4	4	3	1	1	1	-	-	1	18
Ramotswa	-	1	1	4	3	2	-	1	-	-	-	-	12
Regional North Regional	-	-	-	-	1	1	1	-	-	-	-	-	3
Regional South Regional	-	-	-	-	2	2	3	-	1	-	-	-	8
Selibe Phikwe	2	5	5	13	21	6	3	4	1	1	1	2	64
Serowe	-	1	4	1	4	3	2	-	1	-	1	-	17
Shakawe	1	1	1	1	-	1	1	3	-	-	-	-	9
Tsabong	-	-	1	2	1	2	-	1	1	-	-	-	8
Village	-	6	16	6	18	10	7	3	2	-	-	1	69
Total	4	42	104	149	157	110	68	45	23	13	7	6	728

Table 4 Cont'd: Total number of accused by Mgisterial Court, Sex and Age, 2018

	MALE													
Magisterial Courts	15-19	20-24	25-29	30-34	35-39	40-44	45-49	50-54	55-59	60-64	65+	missing	Total	
Bobonong	0	20	46	34	38	29	27	4	4	2	2	2	208	
Broadhurst	18	82	161	184	154	124	46	27	8	5	5	12	826	
Extension 2	4	69	206	314	324	212	119	58	31	14	17	5	1,373	
Francistown	4	81	168	185	202	102	73	29	11	8	11	4	878	
Gantsi	9	26	57	58	47	30	19	13	5	4	4	3	275	
Gumare	1	12	32	31	25	13	6	6	1	2	4	0	133	
Hukuntsi	0	18	29	26	27	8	7	1	2	2	1	0	121	
Jwaneng	2	25	72	53	41	39	27	11	4	4	2	3	283	
Kang	4	19	16	16	17	12	10	3	1	4	1	1	104	
Kanye	7	75	89	107	90	71	42	26	10	10	7	4	538	
Kasane	5	35	89	74	62	40	36	13	4	2	1	0	361	
Letlhakane	4	33	88	57	58	37	14	6	5	7	4	3	316	
Lobatse	6	50	106	125	122	94	59	32	18	9	3	6	630	
Mahalapye	9	78	113	109	109	62	48	26	9	11	7	1	582	
Masunga	1	26	46	42	71	38	19	11	10	5	1	1	271	
Maun	1	57	106	121	89	63	45	13	7	6	4	0	512	
Mochudi	2	34	74	97	80	52	47	18	15	6	6	0	431	
Molepolole	10	105	173	171	139	107	64	32	10	9	9	6	835	
Nata	4	11	28	31	42	19	13	5	3	1	4	2	163	
Palapye	4	29	82	54	53	36	22	12	7	1	2	0	302	
Ramotswa	1	23	50	57	66	41	25	16	6	5	3	4	297	
Regional North Regional	0	0	0	0	0	4	0	0	1	0	0	0	5	
Regional South Regional	0	0	2	5	9	8	8	2	1	3	0	0	38	
Selibe Phikwe	23	54	108	106	106	105	64	36	18	11	7	3	641	
Serowe	5	51	86	94	124	103	63	32	11	11	12	2	594	
Shakawe	5	15	30	22	24	17	7	6	6	1	3	3	139	
Tsabong	1	17	38	37	34	24	19	7	5	0	3	0	185	
Village	5	54	142	123	124	90	52	23	14	6	6	7	646	
Total	135	1099	2237	2333	2277	1580	981	468	227	149	129	72	11,687	

						B	oth Sexes						
Magisterial Courts	15-19	20-24	25-29	30-34	35-39	40-44	45-49	50-54	55-59	60-64	65+	missing	Total
Bobonong	0	21	48	35	40	33	30	4	5	2	2	8	228
Broadhurst	13	84	165	191	163	132	47	30	9	5	6	35	880
Extension 2	2	72	215	325	348	227	125	63	34	17	17	22	1,467
Francistown	3	85	175	205	220	112	82	33	13	12	12	9	961
Gantsi	8	26	60	64	50	31	21	13	5	4	4	19	305
Gumare	1	12	32	32	27	13	6	6	1	2	4	0	136
Hukuntsi	0	18	29	26	27	9	7	1	2	2	1	1	123
Jwaneng	2	26	77	59	42	43	32	13	4	4	2	8	312
Kang	4	20	18	17	18	12	11	3	3	4	1	1	112
Kanye	7	77	91	112	94	77	45	27	10	10	8	10	568
Kasane	5	35	96	85	68	44	40	14	5	2	2	6	402
Letlhakane	2	34	91	63	65	38	15	9	5	7	4	6	339
Lobatse	5	54	117	137	129	96	64	35	18	9	3	19	686
Mahalapye	9	80	117	115	111	65	51	30	10	13	7	7	615
Masunga	0	27	50	46	75	40	20	12	10	6	1	3	290
Maun	1	57	112	132	93	71	48	13	8	6	4	1	546
Mochudi	1	35	75	102	82	54	50	20	17	6	6	6	454
Molepolole	9	108	177	173	145	116	65	35	12	10	11	13	874
Nata	4	11	29	34	43	20	13	5	3	2	4	8	176
Palapye	4	30	84	59	57	39	23	13	8	1	2	2	322
Ramotswa	1	24	52	61	69	43	25	17	6	5	3	9	315
Regional North Regional	0	0	0	0	1	5	1	0	1	0	0	0	8
Regional South Regional	0	0	2	5	11	10	11	2	2	3	0	16	62
Selibe Phikwe	24	60	113	119	127	111	67	40	19	12	8	7	707
Serowe	4	52	90	95	128	106	65	32	12	11	13	4	612
Shakawe	5	16	31	23	24	18	8	9	6	1	3	10	154
Tsabong	1	17	39	39	35	26	19	8	6	0	3	2	195
Village	4	60	159	129	142	99	59	26	16	6	7	32	739
Total	119	1, 141	2,344	2,483	2,434	1,690	1,050	513	250	162	138	264	12,588

		Homi	cides O	ffences		5	iexual O	ffences	a	saults	Attempts harassm, related		Dar	ngerou	s and Ne	gligents Acts
Magisterial Courts	N/S	F	M	Total	N/S	F	M	Total	N/S	F	M	Total	N/S	F	м	Tota
Bobonong	-	-	12	12	-	1	29	30	1	1	26	28	-	1	20	21
Broadhurst	3	2	55	60	1	-	58	59	2	2	155	159	-	-	2	2
Extension 2	1	6	71	78	-	-	65	65	-	8	206	214	-	16	382	398
Francistown	-	2	48	50	1	2	114	117	-	5	80	85	-	7	36	43
Gantsi	-	-	10	10	-	-	36	36	10	2	92	104	-	-	12	12
Gumare	-	-	8	8	-	-	23	23	-	1	27	28	-	1	-	1
Hukuntsi	-	-	2	2	-	-	21	21	-	-	37	37	-	-	1	1
Jwaneng	-	1	11	12	-	-	44	44	-	2	25	27	-	5	24	29
Kang	-	1	4	5	-	-	18	18	-	4	25	29	-	-	4	4
Kanye	-	-	21	21	-	1	75	76	-	1	70	71	-	1	4	į
Kasane	-	2	9	11	-	-	21	21	1	3	57	61	-	5	45	50
Letlhakane	-	3	36	39	-	-	66	66	-	2	44	46	-	2	9	11
Lobatse	-	2	31	33	-	-	56	56	2	6	61	69	-	3	39	42
Mahalapye	-	4	80	84	1	-	75	76	-	3	62	65	-	2	66	68
Masunga	-	1	24	25	-	2	48	50	-	2	20	22	-	2	22	24
Maun	-	1	35	36	-	-	36	36	-	4	33	37	-	10	96	100
Mochudi	-	-	52	52	-	-	43	43	1	3	42	46	-	2	19	2 1
Molepolole	-	5	114	119	-	1	65	66	-	2	156	158	-	2	19	2 1
Nata	1	-	22	23	-	-	18	18	-	-	33	33	1	-	3	4
Palapye	-	5	41	46	-	-	57	57	1	2	31	34	-	-	18	18
Ramotswa	-	1	16	17	-	-	34	34	-	2	26	28	1	3	78	82
Regional North Regional	-	-	-	-	-	-	-	-	-	-	-	-	-	-	-	C
Regional South Regional	-	-	-	-	-	-	-	-	-	-	-	-	-	-	-	C
Selibe Phikwe	-	3	24	27	-	1	47	48	-	6	57	63	-	4	87	9 1
Serowe	-	-	45	45	-	1	89	90	-	-	24	24	-	4	139	143
Shakawe	-	1	11	12	-	1	19	20	-	-	7	7	-	-	17	17
Tsabong	-	-	3	3	-	-	21	21	-	-	22	22	1	2	22	2
Village	-	1	14	15	1	-	29	30	1	6	61	68	-	-	1	1
Total	5	41	799	845	4	10	1,207	1,221	19	67	1,479	1,565	3	72	1,165	1,240

Table 5: Total number of Offences by Magisterial Court and Sex of Accused – 2019

Magisterial	Kic	Inappin		Related	Robb		ortion au cking of		Burgla	ry and	related (offences	The	eft and	Related c	offences
Courts	N/S	F	м	Total	N/S	F	м	Total	N/S	F	м	Total	N/S	F	м	Total
Bobonong	-	-	-	-	-	-	6	6	1	-	16	17	1	4	77	82
Broadhurst	-	-	-	-	4	-	120	124	-	3	82	85	2	16	317	335
Extension 2	-	2	4	6	1	3	104	108	1	-	50	51	4	8	200	212
Francistown	-	-	-	-	1	6	74	81	-	-	35	35	-	22	225	247
Gantsi	-	-	-	-	-	-	-	-	-	-	-	-	-	2	33	35
Gumare	-	-	-	-	-	-	3	3	-	-	-	-	-	-	25	25
Hukuntsi	-	-	-	-	-	-	14	14	-	-	-	-	-	1	45	46
Jwaneng	-	-	-	-	-	-	13	13	-	-	2	2	1	6	36	43
Kang	-	-	-	-	-	-	-	-	-	-	1	1	-	-	7	7
Kanye	-	-	-	-	1	2	34	37	1	1	34	36	1	6	116	123
Kasane	-	-	-	-	-	-	6	6	-	-	6	6	2	10	83	95
Letlhakane	-	-	1	1	-	1	20	21	-	-	3	3	-	6	67	73
Lobatse	1	-	-	1	-	3	83	86	-	1	18	19	1	5	168	174
Mahalapye	-	-	-	-	-	-	24	24	1	-	24	25	1	2	112	115
Masunga	-	-	-	-	-	-	18	18	-	-	7	7	-	3	50	53
Maun	-	-	-	-	-	-	26	26	-	-	18	18	-	5	134	139
Mochudi	-	-	-	-	-	-	21	21	-	-	12	12	2	-	84	86
Molepolole	-	-	-	-	1	1	102	104	-	-	46	46	4	8	181	193
Nata	-	-	-	-	-	-	-	-	-	-	1	1	-	5	38	43
Palapye	-	1	5	6	1	4	32	37	-	-	1	1	-	-	71	71
Ramotswa	-	-	1	1	3	-	30	33	-	1	16	17	-	2	58	60
Regional North Regional	-	-	-	-	-	-	-	-	-	-	-	-	-	-	-	-
Regional South Regional	-	-	-	-	-	-	3	3	-	-	-	-	1	1	5	7
Selibe Phikwe	-	12	12	24	-	1	17	18	-	-	6	6	2	5	148	155
Serowe	-	-	-	-	-	-	8	8	-	-	2	2	-	-	54	54
Shakawe	-	-	-	-	-	1	1	2	-	-	-	-	1	1	26	28
Tsabong	-	-	-	-	-	-	18	18	-	-	5	5	-	1	19	20
Village	-	4	12	16	-	6	116	122	1	-	28	29	3	20	244	267
Total	1	19	35	55	12	28	893	933	5	6	413	424	26	139	2,623	2,788

Table 5: Cont'd Total number of Offences by Magisterial Court and Sex of Accused – 2019

Bobonong Groadhurst Extension 2 Francistown Gantsi Gumare Hukuntsi Gwaneng Kang Kang Kang Kang Kang Kang Kang Ka	fraud, d	eceptio		Related	col	ntrolled	Drug Of	fences	W	/eapon		plosives Offences	Dam		property he envir	
Courts	N/S	F	м	Total	N/S	F	м	Total	N/S	F	м	Total	N/S	F	м	Total
Bobonong	-	-	-	-	1	5	15	21	-	-	-	-	-	-	4	4
Broadhurst	1	5	17	23	1	-	10	11	1	2	3	6	-	-	14	14
Extension 2	4	7	40	51	1	-	11	12	-	-	6	6	-	-	11	11
Francistown	1	7	14	22	-	2	11	13	-	-	11	11	-	4	20	24
Gantsi	-	-	2	2	2	6	18	26	1	-	-	1	-	1	8	9
Gumare	-	-	1	1	-	-	7	7	-	-	2	2	-	-	1	1
Hukuntsi	-	-	-	-	-	-	2	2	-	-	-	-	-	-	1	1
Jwaneng	-	-	-	-	-	1	5	6	-	-	1	1	-	-	4	4
Kang	-	-	-	-	-	-	3	3	-	-	-	-	-	1	4	5
Kanye	-	2	21	23	1	5	28	34	-	-	2	2	-	-	15	15
Kasane	-	1	1	2	1	3	30	34	-	-	8	8	-	1	13	14
Letlhakane	-	-	-	-	-	5	19	24	-	1	3	4	-	-	10	10
Lobatse	-	-	3	3	-	22	74	96	-	-	-	-	-	-	16	16
Mahalapye	-	-	3	3	-	-	10	10	-	-	3	3	-	6	14	20
Masunga	-	-	1	1	-	2	29	31	-	-	-	-	-	-	12	12
Maun	-	-	8	8	-	1	6	7	-	-	2	2	-	-	6	6
Mochudi	-	-	-	-	-	3	7	10	-	-	1	1	-	-	6	6
Molepolole	-	-	2	2	-	1	6	7	-	-	6	6	-	2	26	28
Nata	-	2	2	4	1	1	10	12	-	-	-	-	-	-	5	5
Palapye	-	4	4	8	-	1	2	3	-	2	4	6	-	-	5	5
Ramotswa	-	-	2	2	-	2	15	17	-	-	3	3	-	-	3	3
Regional North Regional	-	1	4	5	-	-	1	1	-	-	-	-	-	-	-	-
Regional South Regional	16	6	32	54	-	-	-	-	-	-	-	-	-	-	-	-
Selibe Phikwe	-	-	5	5	-	5	31	36	-	-	-	-	-	1	18	19
Serowe	-	-	-	-	-	-	1	1	-	-	1	1	-	-	5	5
Shakawe	-	-	-	-	-	1	15	16	-	-	-	-	-	1	-	1
Tsabong	-	-	1	1	-	-	6	6	-	-	-	-	-	-	4	4
Village	1	3	12	16	2	13	59	74	-	-	9	9	-	1	15	16
Total	23	38	175	236	10	79	431	520	2	5	65	72	-	18	240	258

Table 5 Cont'd: Total number of Offences by Magisterial Court and Sex of Accused – 2019

	Public c		nd othe code of		Roc	id and	Traffic of	fences (NEC)	Offen	justic	ainst Gove e procedu anisation	ures and		Offenc	es not els c	ewhere lassified
Magisterial Court	N/S	F	м	Total	N/S	F	м	Total	N/S	F	м	Total	N/S	F	м	Total
Bobonong	-	-	-	-	1	1	19	21	-	1	24	25	1	1	21	
Broadhurst	-	-	3	3	-	-	-	-	3	3	85	91	1	14	120	135
Extension 2	-	1	2	3	-	29	284	313	2	1	87	90	4	12	112	128
Francistown	-	1	1	2	-	5	24	29	-	4	137	141	1	28	232	261
Gantsi	-	-	1	1	-	-	8	8	-	-	15	15	2	4	65	71
Gumare	-	-	1	1	-	-	1	1	-	1	12	13	-	-	42	42
Hukuntsi	-	-	-	-	-	-	-	-	-	-	10	10	1	-	18	19
Jwaneng	-	1	1	2	-	-	13	13	1	1	34	36	3	12	96	111
Kang	-	-	-	-	-	-	3	3	-	-	6	6	-	2	36	38
Kanye	-	-	2	2	-	-	2	2	2	4	67	73	-	3	155	158
Kasane	-	1	1	2	-	-	24	24	-	3	34	37	2	10	72	84
Letlhakane	-	-	1	1	-	-	4	4	1	2	32	35	-	2	59	61
Lobatse	-	-	1	1	-	2	10	12	3	3	73	79	5	4	143	152
Mahalapye	-	-	-	-	-	2	35	37	-	2	45	47	1	7	114	122
Masunga	-	-	1	1	-	6	31	37	-	1	34	35	2	1	47	50
Maun	-	-	-	-	-	6	74	80	-	2	25	27	1	5	117	123
Mochudi	-	-	-	-	-	2	29	31	2	5	77	84	-	4	92	96
Molepolole	-	-	-	-	-	-	11	11	-	2	52	54	2	11	187	200
Nata	-	-	-	-	-	-	-	-	1	1	20	22	3	1	47	51
Palapye	-	-	-	-	-	2	30	32	-	1	42	43	-	3	35	38
Ramotswa	-	-	2	2	-	1	62	63	-	-	5	5	-	2	19	21
Regional North Regional	-	-	-	-	-	-	-	-	-	3	-	3	-	2	-	2
Regional South Regional	-	-	-	-	-	-	-	-	-	2	9	11	11	3	13	27
Selibe Phikwe	-	-	-	-	-	7	110	117	-	6	53	59	2	17	166	185
Serowe	-	-	-	-	-	6	103	109	-	-	50	50	-	8	122	130
Shakawe	-	-	1	1	2	2	7	11	2	-	11	13	2	1	30	33
Tsabong	-	-	-	-	-	2	11	13	1	-	31	32	-	3	43	46
Village	-	1	2	3	-	-	1	1	2	3	43	48	11	19	149	179
Total	-	5	20	25	3	73	896	972	20	51	1,113	1,184	55	179	2,352	6,948

Table 5 Cont'd: Total number of Offences by Magisterial Court and Sex of Accused – 2019

							Not State	ed					
Offences	15-19	20-24	25-29	30-34	35-39	40-44	45-49	50-54	55-59	60-64	65+	missing	Total
Homicides Offences	-	-	-	-	1.00	-	-	-	-	-	-	4.00	5
Sexual Offences	-	-	-	-	-	-	-	-	-	-	-	4	4
Attempts, threats, assaults, harassments and related offences	-	-	-	-	-	-	1	-	-	-	-	18	19
Dangerous and Negligents Acts	-	-	1	-	-	-	-	-	-	-	-	2	3
Kidnapping and Related offences	-	-	-	-	-	-	-	-	-	-	-	1	1
Robbery,Extortion and high jacking offences	-	-	1	1	-	-	-	-	-	-	-	10	12
Burglary and related offences	-	-	1	-	-	-	-	-	-	-	-	4	5
Theft and Related offences	-	-	1	-	-	-	-	-	-	-	-	25	26
fraud, deception and Related Of- fences	-	-	-	-	-	-	-	-	-	-	-	23	23
controlled Drug Offences	-	-	-	-	-	-	-	-	-	-	-	10	10
Weapons and Explosives Offences	-	-	-	-	-	-	-	-	-	-	-	2	2
Damage to property and to the environment	-	-	-	-	-	-	-	-	-	-	-	-	-
Public order and other social code offences	-	-	-	-	-	-	-	-	-	-	-	-	-
Road and Traffic offences (NEC)	-	-	-	-	-	-	-	-	-	-	-	3	3
Offences against Government, justice procedures and organisation of crime	-	-	-	-	-	-	-	-	-	-	-	20	20
Offences not elsewhere classified	-	1	-	-	-	-	-	-	-	-	-	54	55
Total	-	1	4	1	1	-	1	-	-	-	-	180	188

Table 6:Total number of offences by Age and Sex of Accused, 2019

Table 6: Total Number of Offences by Sex and Age of Accused, 2019 (cont'd)

							Female	;					
Offences	15-19	20-24	25-29	30-34	35-39	40-44	45-49	50-54	55-59	60-64	65+	missing	Total
Homicides Offences	1	4	7	8	11	5	1	4	-	-	-	-	41
Sexual Offences	-	2	3	1	-	1	1	2	-	-	-	-	10
Attempts, threats, assaults, harassments and related offences	-	4	14	13	10	7	5	6	2	3	1	2	67
Dangerous and Negligents Acts	-	2	16	18	16	13	3	3	-	1	-	-	72
Kidnapping and Related offences	-	-	-	8	5	3	2	1	-	-	-	-	19
Robbery,Extortion and high jacking offences	-	5	3	8	3	5	1	2	1	-	-	-	28
Burglary and related offences	-	1	1	-	2	1	1	-	-	-	-	-	6
Theft and Related offences	-	5	18	29	32	37	6	5	2	3	1	1	139
fraud, deception and Related Of- fences	-	-	2	7	8	9	4	2	6	-	-	-	38
controlled Drug Offences	-	8	15	23	12	8	6	4	2	-	-	1	79
Weapons and Explosives Offences	-	-	-	1	2	-	-	-	1	-	-	1	5
Damage to property and to the environment	1	-	3	5	1	4	2	-	-	2	-	-	18
Public order and other social code offences	-	-	1	-	-	1	1	1	-	1	-	-	5
Road and Traffic offences (NEC)	-	1	9	9	23	15	5	7	4	-	-	-	73
Offences against Government, justice procedures and organisation of crime	-	-	3	12	12	5	11	4	3	1	-	-	51
Offences not elsewhere classified	2	15	21	27	41	16	29	12	6	4	5	1	179
Total	4	47	116	169	178	130	78	53	27	15	7	6	830

Table 6: Total Number of Offences by Sex and Age of Accused, 2019 (cont'd)

							Males						
Offences	15-19	20-24	25-29	30-34	35-39	40-44	45-49	50-54	55-59	60-64	65+	missing	Total
Homicides Offences	13	128	207	153	137	72	38	17	8	9	13	4	799
Sexual Offences	22	217	344	268	151	89	60	19	16	11	5	5	1,207
Attempts, threats, assaults, harassments and related offences	8	118	273	331	311	196	124	54	24	14	15	11	1,479
Dangerous and Negligents Acts	3	22	149	254	295	210	130	62	20	11	4	5	1,165
Kidnapping and Related offences	-	-	1	7	10	4	3	4	2	3	1	-	35
Robbery,Extortion and high jacking offences	22	192	292	175	129	51	13	9	4	-	1	5	893
Burglary and related offences	13	66	98	107	70	39	12	2	2	-	-	4	413
Theft and Related offences	74	320	678	551	475	305	116	45	34	7	5	13	2,623
fraud, deception and Related Of- fences	-	1	14	37	39	35	26	15	3	3	-	2	175
controlled Drug Offences	-	22	86	114	85	58	28	17	9	6	2	4	431
Weapons and Explosives Offences	-	2	10	9	16	8	12	4	1	-	-	3	65
Damage to property and to the environment	4	16	38	65	59	30	11	9	3	2	2	1	240
Public order and other social code offences	-	-	1	4	6	1	4	3	1	-	-	-	20
Road and Traffic offences (NEC)	2	9	84	164	225	154	128	65	40	17	6	2	896
Offences against Government, justice procedures and organisation of crime	2	21	67	144	203	246	199	108	44	40	31	8	1,113
Offences not elsewhere classified	13	190	394	431	520	343	214	102	39	41	51	14	2,352
	176	1,324	2,736	2,814	2,731	1,841	1,118	535	250	164	136	81	13,906

Table 6: Total Number of Offences by Sex and Age of Accused, 2019 (cont'd)

							Both Sex	es					
Offences	15-19	20-24	25-29	30-34	35-39	40-44	45-49	50-54	55-59	60-64	65+	missing	Tota
Homicides Offences	14	132	214	161	149	77	39	21	8	9	13	8	845
Sexual Offences	22	219	347	269	151	90	61	21	16	11	5	9	1,221
Attempts, threats, assaults, harassments and related offences	8	122	287	344	321	203	130	60	26	17	16	31	1,565
Dangerous and Negligents Acts	3	24	166	272	311	223	133	65	20	12	4	7	1,240
Kidnapping and Related offences	0	0	1	15	15	7	5	5	2	3	1	1	55
Robbery,Extortion and high jacking offences	22	197	296	184	132	56	14	11	5	0	1	15	933
Burglary and related offences	13	67	100	107	72	40	13	2	2	0	0	8	424
Theft and Related offences	74	325	697	580	507	342	122	50	36	10	6	39	2,788
fraud, deception and Related Of- fences	0	1	16	44	47	44	30	17	9	3	0	25	236
controlled Drug Offences	0	30	101	137	97	66	34	21	11	6	2	15	520
Weapons and Explosives Offences	0	2	10	10	18	8	12	4	2	0	0	6	72
Damage to property and to the environment	5	16	41	70	60	34	13	9	3	4	2	1	258
Public order and other social code offences	0	0	2	4	6	2	5	4	1	1	0	0	25
Road and Traffic offences (NEC)	2	10	93	173	248	169	133	72	44	17	6	5	972
Offences against Government, justice procedures and organisation of crime	2	21	70	156	215	251	210	112	47	41	31	28	1,184
Offences not elsewhere classified	15	206	415	458	561	359	243	114	45	45	56	69	2,586
	180	1,372	2,856	2,984	2,910	1,971	1,197	588	277	179	143	267	14,924

Table 7: Total Number of Offences by Sex and verdict, 2019

Male	N/S	Acquitted & Discharged	Cautioned	Committed to High Court	Convicted/ Sentencing Postpone	Dismissed for want of prosecut	Guilty and Fined	Guilty and Sentenced	Not Guilty	Stay of proceedings	Withdrawn	Total
Homicides Offences	333	24	-	182	1	10	26	6	-	9	198	789
Sexual Offences	466	116	-	19	3	23	3	193	1	-	324	1,148
Attempts,threats, assaults,harassments and related offences	388	110	1	4	-	43	1	125	1	2	599	1,274
Dangerous and Negligents Acts	103	155	1	1	1	53	346	35	2	1	427	1,125
Kidnapping and Related offences	13	-	-	-	-	-	-	3	-	-	17	33
Robbery,Extortion and high jacking offences	330	39	-	4	3	15	3	62	-	-	278	734
Burglary and related offences	141	28	-	-	-	7	1	60	-	2	155	394
Theft and Related offences	529	183	-	5	2	62	5	323	1	6	508	1,624
fraud, deception and Related Offences	55	10	1	9	-	2	-	22	-	-	33	132
controlled Drug Offences	128	66	1	1	-	25	64	42	1	-	99	427
Weapons and Explosives Offences	8	-	-	-	-	-	4	1	-	-	21	34
Damage to property and to the environment	63	21	-	2	-	6	1	38	-	-	62	193
Public order and other social code offences	2	2	-	-	-	1	1	3	-	-	5	14
Road and Traffic offences (NEC)	60	112	-	1	-	27	157	28	1	-	249	635
Offences against Government, justice procedures and organisation of crime	268	66	1	2	1	28	48	200	-	-	458	1,072
Offences not elsewhere classified	725	265	3	2	1	65	38	272	2	1	663	2,037
Total	3,612	1,197	8	232	12	367	698	1,413	9	21	4,096	11,665

Table 7: Total Number of Offences by Sex and verdict, 2019 (cont'd)

Female	N/S	Acquitted & Discharged	Cautioned	Committed to High Court	Convicted/ Sentencing Postpone	Dismissed for want of prosecut	Guilty and Fined	Guilty and Sentenced	Not Guilty	Stay of proceedings	Withdrawn	Total
Homicides Offences	16	1	-	11	-	2	-	-	-	-	11	41
Sexual Offences	4	1	-	-	-	1	-	2	-	-	2	10
Attempts,threats, as- saults,harassments and related offences	24	4	-	5	-	-	-	11	-	-	17	61
Dangerous and Negligents Acts	16	4	1	-	-	1	24	7	-	-	15	68
Kidnapping and Related offences	5	-	-	-	-	-	-	-	-	-	14	19
Robbery,Extortion and high jacking offences	15	2	-	-	-	-	-	-	-	-	2	19
Burglary and related offences	2	1	-	-	-	-	-	-	-	-	3	6
Theft and Related offences	42	17	-	1	-	6	-	19	-	-	29	114
fraud, deception and Related Offences	14	5	-	1	1	2	-	1	-	-	6	30
controlled Drug Offences	25	12	1	-	-	4	12	6	-	-	18	78
Weapons and Explosives Offences	1	1	-	-	-	-	-	-	-	-	-	2
Damage to property and to the environment	9	3	-	-	-	2	-	-	-	-	1	15
Public order and other social code offences	-	2	-	-	-	2	-	-	-	-	-	4
Road and Traffic offences (NEC)	5	11	-	-	-	2	14	4	-	-	21	57
Offences against Government, justice procedures and organisation of crime	15	4	-	-	-	1	-	4	1	-	23	48
Offences not elsewhere classified	55	20	-	-	-	3	3	24	-	-	51	156
Total	248	88	2	18	1	26	53	78	1	-	213	728

Table 7: Total Number of Offences by Sex and verdict, 2019(cont'd)

SEX NOT STATED	N/S	Acquitted & Discharged	Cautioned	Committed to High Court	Convicted/ Sentencing Postpone	Dismissed for want of prosecut	Guilty and Fined	Guilty and Sentenced	Not Guilty	Stay of proceedings	Withdrawn	Total
Homicides Offences	-	-	-	1	-	-	-	-	-	-	4	5
Sexual Offences	1	-	-	-	-	-	-	-	-	-	3	4
Attempts,threats, as- saults,harassments and related offences	12	1	-	-	-	-	-	-	-	-	6	19
Dangerous and Negli- gents Acts	1	1	-	-	-	-	1	-	-	-	-	3
Kidnapping and Related offences	1	-	-	-	-	-	-	-	-	-	-	1
Robbery,Extortion and high jacking offences	6	1	-	-	-	-	-	-	-	-	2	9
Burglary and related offences	2	-	-	-	-	-	-	1	-	-	2	5
Theft and Related of- fences	9	-	-	-	-	-	-	2	-	-	7	18
fraud, deception and Related Offences	3	-	-	7	-	1	-	1	-	-	-	12
controlled Drug Offences	3	-	-	-	-	-	1	-	-	-	6	10
Weapons and Explosives Offences	2	-	-	-	-	-	-	-	-	-	-	2
Damage to property and to the environment	-	-	-	-	-	-	-	-	-	-	-	-
Public order and other social code offences	-	-	-	-	-	-	-	-	-	-	-	-
Road and Traffic offences (NEC)	-	-	-	-	-	-	1	1	-	-	-	2
Offences against Government, justice procedures and organisation of crime	2	-	-	-	-	-	1	5	-	-	11	19
Offences not elsewhere classified	28	2	-	-	-	1	1	2	-	-	13	47
Total	70	5	0	8	0	2	5	12	0	0	54	156

Table A8: Percentage Distribution of Accused by Offence and Verdict -2019

All	N/S	Acquitted & Discharged	Cautioned	Committed to High Court	Convicted/ Sentencing Postpone	Dismissed for want of prosecut	Guilty and Fined	Guilty and Sentenced	Not Guilty	Stay of proceedings	Withdrawn	Total
Homicides Offences	2.8	0.2		1.5	0.0	0.1	0.2	0.0		0.1	1.7	6.7
Sexual Offences	3.8	0.9	-	0.2	0.0	0.2	0.0	1.6	0.0	-	2.6	9.3
Attempts,threats, assaults, harassments and related offences	3.4	0.9	0.0	0.1	-	0.3	0.0	1.1	0.0	0.0	5.0	10.8
Dangerous and Negligents Acts	1.0	1.3	0.0	0.0	0.0	0.4	3.0	0.3	0.0	0.0	3.5	9.5
Kidnapping and Related offences	0.2	-	-	-	-	-	-	0.0	-	-	0.2	0.4
Robbery,Extortion and high jacking offences	2.8	0.3	-	0.0	0.0	0.1	0.0	0.5	-	-	2.2	6.1
Burglary and related offences	1.2	0.2	-	-	-	0.1	0.0	0.5	-	0.0	1.3	3.2
Theft and Related offences	4.6	1.6	-	0.0	0.0	0.5	0.0	2.7	0.0	0.0	4.3	14.0
fraud, deception and Related Offences	0.6	0.1	0.0	0.1	0.0	0.0	-	0.2	-	-	0.3	1.4
controlled Drug Offences	1.2	0.6	0.0	0.0	-	0.2	0.6	0.4	0.0	-	1.0	4.1
Weapons and Explosives Offences	0.1	0.0	-	-	-	-	0.0	0.0	-	-	0.2	0.3
Damage to property and to the envi- ronment	0.6	0.2	-	0.0	-	0.1	0.0	0.3	-	-	0.5	1.7
Public order and other social code offences	0.0	0.0	-	-	-	0.0	0.0	0.0	-	-	0.0	0.1
Road and Traffic offences (NEC)	0.5	1.0	-	0.0	-	0.2	1.4	0.3	0.0	-	2.2	5.5
Offences against Government, justice procedures and organisation of crime	2.3	0.6	0.0	0.0	0.0	0.2	0.4	1.7	0.0	-	3.9	9.1
Offences not elsewhere classified	6.4	2.3	0.0	0.0	0.0	0.5	0.3	2.4	0.0	0.0	5.8	17.9
Total	31.3	10.3	0.1	2.1	0.1	3.1	6.0	12.0	0.1	0.2	34.8	100.0

Table A9: Total Number of Cases by Age group of Accused and Type of Plea-2019

			Plea				
Agegroup	Not stated	Guilty	Not applicable	Not Guilty	Not yet taken	Reserved	Total
15-19	2	13	2	19	8	32	76
20-24	5	100	4	297	49	209	664
25-29	14	228	10	769	110	466	1,597
30-34	18	281	7	915	149	480	1,850
35-39	14	266	11	971	163	490	1,915
40-44	11	219	8	708	135	327	1,408
45-49	3	151	8	488	84	189	923
50-54	3	75	3	235	43	98	457
55-59	0	30	2	128	26	37	223
60-64	1	21	2	84	13	33	154
65+	2	11	2	66	15	24	120
missing	7	19	2	34	19	31	112
Total	80	1,414	61	4,714	814	2,416	9,499

Plea

Table 10: Percentage Distribution of Accused by Verdict and Plea-2019

Verdict	N/S	Guilty	Not applicable	Not Guilty	Not yet taken	Reserved	Total
N/S	100	215	33	2,000	257	1,360	3,965
Acquitted & Discharged	2	47	3	979	69	190	1,290
Cautioned	-	8	-	2	-	-	10
Committed to High Court	1	1	1	34	10	211	258
Convicted/ Sentencing Postpone	-	4	-	8	-	1	13
Dismissed for want of prosecut	2	32	5	215	44	97	395
Guilty and Fined	1	416	1	314	11	13	756
Guilty and Sentenced	8	664	-	765	12	54	1,503
Not Guilty	-	-	-	10	-	-	10
Stay of proceedings	-	-	-	12	-	9	21
Withdrawn	13	259	63	1,985	555	1,488	4,363
Total	127	1,646	106	6,324	958	3,423	12,584

Table A11: Percentage Distribution of Accused by Offence and Verdict-2019

	N/S	Acquitted & Discharged	Cautioned	Committed to High Court	Convicted/ Sentencing Postpone	Dismissed for want of prosecut	Guilty and Fined	Guilty and Sentenced	Not Guilty	Stay of proceedings	Withdrawn	Total
All			U			-			z		-	
Homicides Offences	2.8	0.2	-	1.5	0.0	0.1	0.2	0.0	-	0.1	1.7	6.7
Sexual Offences	3.8	0.9	-	0.2	0.0	0.2	0.0	1.6	0.0	-	2.6	9.3
Attempts,threats, assaults,harassments and related offences	3.4	0.9	0.0	0.1	-	0.3	0.0	1.1	0.0	0.0	5.0	10.8
Dangerous and Negligents Acts	1.0	1.3	0.0	0.0	0.0	0.4	3.0	0.3	0.0	0.0	3.5	9.5
Kidnapping and Related offences	0.2	-	-	-	-	-	-	0.0	-	-	0.2	0.4
Robbery,Extortion and high jacking offences	2.8	0.3	-	0.0	0.0	0.1	0.0	0.5	-	-	2.2	6.1
Burglary and related offences	1.2	0.2	-	-	-	0.1	0.0	0.5	-	0.0	1.3	3.2
Theft and Related offences	4.6	1.6	-	0.0	0.0	0.5	0.0	2.7	0.0	0.0	4.3	14.0
fraud, deception and Related Offences	0.6	0.1	0.0	0.1	0.0	0.0	-	0.2	-	-	0.3	1.4
controlled Drug Offences	1.2	0.6	0.0	0.0	-	0.2	0.6	0.4	0.0	-	1.0	4.1
Weapons and Explosives Offences	0.1	0.0	-	-	-	-	0.0	0.0	-	-	0.2	0.3
Damage to property and to the environment	0.6	0.2	-	0.0	-	0.1	0.0	0.3	-	-	0.5	1.7
Public order and other social code offences	0.0	0.0	-	-	-	0.0	0.0	0.0	-	-	0.0	0.1
Road and Traffic offences (NEC)	0.5	1.0	-	0.0	-	0.2	1.4	0.3	0.0	-	2.2	5.5
Offences against Government, justice procedures and organisation of crime	2.3	0.6	0.0	0.0	0.0	0.2	0.4	1.7	0.0	-	3.9	9.1
Offences not elsewhere classified	6.4	2.3	0.0	0.0	0.0	0.5	0.3	2.4	0.0	0.0	5.8	17.9
Total	31.3	10.3	0.1	2.1	0.1	3.1	6.0	12.0	0.1	0.2	34.8	100.0

Appendix B

CRIME STATISTICS CLASSIFICATION CODES

HOMICIDE OFFENCES 01

0102

0101	MURDER/MANSLAUGHTER/INFANTICIDE

- 0111 Murder
- Manslaughter 0112
- Infanticide 0113 DANGEROUS DRIVING LEADING TO DEATH
- 0121 Manslaughter (traffic fatality)
- 0122 Dangerous driving causing death
 - Causing death by drunken driving 0123

SEXUAL OFFENCES 02

021

- RAPE AND SEXUAL ASSAULT
 - 0211 Rape of a male or female
 - 0212
 - Defilement of a boy or girl less than 17 years old Sexual offence involving mentally impaired person 0213
 - Aggravated sexual assault 0214
 - 0215 Sexual assault (not aggravated) **OTHER SEXUAL OFFENCES**
- 022 0221 Incest
 - 0222 Child pornography offences
 - 0223 Child pornography - obstruction of warrant
 - 0224 Gross indecency
 - Attempted Rape 0225

ATTEMPTS/THREATS TO MURDER, ASSAULTS, HARASSMENTS AND RELATED OFFENCES 03 ATTEMPTS/THREATS TO MURDER 031

- 0311 Murder-attempt
 - 0312 Murder-threat (threat to kill)
- 0320 ASSAULTS
 - 03201 Assault causing harm
 - 03202 Poisonina
 - 03203 Assault or obstruction of Garda/official, resisting arrest
 - 03204 Minor assault
 - 03205 Indecent assault on boy(s) under 14 years
 - Indecent assault on females 03206
 - 03207 Assault O.A.B.H
 - 03208 Assault common
 - 03209 Common nuisance 03210 Other assaults
 - 03211 Grievous harm
 - 03212 Assault Police Officer

0330 03213 Assaulting person on duty HARASSMENT AND RELATED OFFENCES

03301 Harassment, stalking, threats

- 03302 Coercion
- 03303
- Menacing phone calls 03304 Incitement to hatred offences
- Demanding payment of debt causing alarm 03305

03306 Use of insulting language DANGEROUS OR NEGLIGENT ACTS 04

0410 DANGEROUS OR NEGLIGENT OPERATION OF A VEHICLE

- 04101 Dangerous driving causing serious bodily harm
- 04102 Driving/In charge of a vehicle while over legal alcohol limit
- 04103 Driving/In charge of a vehicle under the influence of drugs
- 04104 Dangerous/careless driving and motorway offences
- 04105 Speeding
- 04106 Causing death by leaving motor vehicle on a road

0420 042 OTHER DANGEROUS OR NEGLIGENT ACTS

- Endangerment with potential for serious harm/death 04201
- 04202 Abandoning a child, child neglect and cruelty
- 04203 Unseaworthy/Dangerous use of boat or ship
- 04204 False alarm/Interference with aircraft or air transport facilities
- 04205 Endangering traffic offences

04206 Reckless and Negligent Acts KIDNAPPING AND RELATED OFFENCES

0510 **051 FALSE IMPRISONMENT, ABDUCTION**

05101 False Imprisonment

05102 Abduction of person under 16 years of age

05103 Abduction

06 **ROBBERY, EXTORTION AND HIGHJACKING OFFENCES**

0610 ROBBERY

- 06101 Robbery of an establishment or institution
- 06102 Robbery of cash or goods in transit
- 06103 Robbery from the person
- 06104 Armed Robbery 06105 Attempted Robbery
- 0620 **EXTORTION OFFENCES**
 - 06201 Blackmail, extortion
- 0630 **HIJACKING OFFENCES**
 - 06301 Carjacking, high jacking/unlawful seizure of aircraft/vessel

BURGLARY AND RELATED OFFENCES 07

0710

- BURGLARY 07101 Aggravated burglary
 - 07102 Burglary (not aggravated)
 - Possession of an article (with intent to burgle, steal, demand) 07103
 - 07104 Burglary and theft
 - 07105 Burglarv

THEFT AND RELATED OFFENCES 08

THEFT/TAKING OF VEHICLE AND RELATED OFFENCES 0810

- Theft/Unauthorized taking of vehicle 08101
- Interfering with vehicle (with intent to steal item or vehicle) 08102
- 08103 Theft of a motor vehicle
- Theft of a motor vehicle using violence 08104
- 08105 Theft of a motor vehicle using offensive weapon or firearms or threatening to use them
- 08106 Dealing in stolen motor vehicle or parts thereof
- Failure to report suspected stolen vehicle by motor dealer 08107
- 08108 Selling or receiving a motor vehicle without document effecting such sale
- 08109 Failing to issue a declaration or certificate being a motor vehicle dealer 08110
- Failing to present declaration or certificate being a motor vehicle purchaser 08111 Tempering with motor vehicle (Conceal or disguise identification)
- 08112
- Failure to report the alteration or change of colour of a motor vehicle at registration office for amendment
- 08113 Driving motor vehicle without number plates or without satisfactory explanation
- Manufacturing instruments which may be in the commission of offence 08114
- 08115 Making number plates or key for a person without seeing any identification for that person
- 08116 Breaking into motor vehicle
- 08117 Attempting to steal a motor vehicle
- 08118 Attempting to receive a stolen motor vehicle
- 08119 Conspiring with any other person in the commission of the offence
- 08120 Selling or assisting to sell a motor vehicle having reason to believe it is stolen

0820 **THEFT (NOT VEHICLE)**

- 08201 Theft from person
- 08202 Theft from shop
- 08203 Theft from vehicle
- 08204 Theft/Unauthorized taking of a pedal cycle
- 08205 Theft of, or interference with, mail, postal matter
- 08206 Theft of other property
- 08207 Theft common
- 08208 Store breaking and theft
- 08209 Theft by agent
- 08210 Theft by person in public service
- 08211 Theft by servant and clerk
- 08212 Theft from a person 08213 Theft of a postal matter
- 08214 House breaking and theft
- 08215 Stealing goods in transit

0830 HANDLING STOLEN PROPERTY

- 08301 Handling/ carrying or possession of stolen property
- 08302 In possession of property stolen outside Botswana
- 08303 Receiving stolen property

09 FRAUD, DECEPTION AND RELATED OFFENCES 0910

FRAUD, FORGERY AND FALSE INSTRUMENT OFFENCES

- 09101 Fraud, deception, false pretence offences
- 09102 Forging an instrument to defraud
- 09103 Possession of an article for use in fraud, deception or extortion
- 09104 Falsification of accounts
- 09105 Offences under the Companies Act
- 09106 Offences under the Investment Intermediaries Act
- 09107 Offences under the Stock Exchange Act
- 09108 Forging licenses
- 09109 Forgery and uttering
- 09110 Making documents without authority
- 09111 Alter document without authority
- 0920 OTHER F RAUD
 - 09201 Money laundering
 - Embezzlement 09202 09203
 - Fraud against the country 09204 Importation/Sale/Supply of tobacco
 - 09205 Fraudulent appropriation of power

COUNTERFEITING CURRENCY AND RELATED OFFENCES 0930

- 09301 Counterfeiting notes and coins
- CORRUPTION 0940
 - 09401 Corruption (involving public office holder)
 - 09402 Official corruption
 - 09403 Removal of property under lawful seizure

CONTROLLED DRUG OFFENCES 1010

1020

- **IMPORTATION/MANUFACTURE OF DRUGS**
 - 10101 Importation of drugs 10102
 - Cultivation or manufacture of drugs POSSESSION OF DRUGS
- Possession of drugs for sale or supply 10201
- 10202 Possession of drugs for personal use
- 1030 **OTHER DRUG OFFENCES**
 - 10301 Forged or altered prescription offences
 - Failure to produce order, prescription, or drug book for inspection 10302

- 10303 Possessing or using a habit forming drug
- 10304 Failure to comply with conditions of drug permit or license
- 10305 Dealing in habit forming drugs
- 10306 Obstruction under the Drugs Act
- 10307 Cause death through intoxicating drugs

11 WEAPONS AND EXPLOSIVES OFFENCES 1110

- **EXPLOSIVES, CHEMICAL WEAPONS OFFENCES**
 - 11101 Causing an explosion 11102 Making of explosives
 - 11103 Possession of explosives
- 11104 Chemical weapons offences

1120 FIREARMS OFFENCES

- 11201 Discharging a firearm
- 11202 Going armed in public
- 11203 Owning an arm without license
- 11204 Failure to comply with the demands of production of arm license or certificate
- 11205 Dangerous acts with arms
- 11206 Having in possession arms or ammunition while convicted of offence under this act
- 11207 Making false statement for the purpose of procuring registration as an arm dealer
- 11208 Making false entry in an arm dealers registry 11209 Failing to keep an arm or ammunition under safe custody
- 11210 Failure to report lost or stolen arm/ammunition
- 11211 Importing arms or ammunition without permit
- 11212 Exporting arms or ammunition without permit
- 11213 Possessing unregistered arms or ammunitions
- 11214 Selling arm or ammunition
- 11215 Disposing arms or ammunitions
- 11216 Transferring arms or ammunitions
- 11217 Manufacturing arms or ammunitions without Manufacturer' license
- 11218 Possessing special types of arms or ammunition
- 11219 Importing arms or ammunitions of war without permit
- 11220 Possessing unregistered arms or ammunition of war without permit
- 11221 Owning an arm or ammunition of war/arm without license
- 11222 Use of arms to resist arrest
- **OFFENSIVE WEAPONS OFFENCES (NEC)** 1130
 - 11301 Possession of offensive weapons (not firearms)
 - **FIREWORKS OFFENCES**

1140

1310

12

13

11401 Fireworks Offences (for sale, IGNITING etc.)

DAMAGE TO PROPERTY AND TO THE ENVIRONMENT 1210

- CRIMINAL DAMAGE 12101 Arson
- 12102
- Criminal damage (not arson) 12103 Malicious injury to property

ENVIRONMENTAL DAMAGE 1220

12201 Litter offences

PUBLIC ORDER AND OTHER SOCIAL CODE OFFENCES

- **DISORDERLY CONDUCT**
 - 13101 Affray/Riot/Violent disorder
 - 13102 Public order offences
 - 13103 Drunkenness offences
 - 13104 Air rage-disruptive or drunken behaviour on aircraft

1320 TRESPASS OFFENCES

- 13201 Forcible entry and occupation (not burglary)
- 13202 Trespass on lands or enclosed areas
- 13203 Criminal trespass

1330 LIQUOR LICENSING OFFENCES

- 13301 Failure to keep register being a hotel liquor license premises
- 13302 Carrying on other businesses on licensed premises
- 13303 Altering licensed premises without approval by the licensing authority
- 13304 Selling intoxicating liquor without license
- 13305 Selling liquor to young persons
- 13306 Obstructing a health inspector to carry out his/her duty
- 13307 Selling intoxicating liquor to a drunken person
- 13308 Procuring drink for drunken person
- 13309 Making a false entry or statement in a hotel register
- 13310 Departing from licensed premises without paying
- 13311 Drinking liquor in a bottle store or on a prohibited area
- Failure to provide meals and accommodation being a hotel keeper 13312
- 13313 Obstruct/resist licensed premises to be closed by authorised person
- 13314 Refusing to leave licensed premises
- 13315 Adulterating liquor
- 13316 Permitting licensed premises to be a brothel
- 13317 Making business or trading without a license/certificate
- 13318 Willingly making a false statement in a document
- 13319 Keeping wholesale quantities of intoxicating liquor on licensed premises
- 13320 Other Liquor licensing offences
- Other Registered clubs offences 13321
- 13322 Other restaurant offences
- 13323 Operating beyond stipulated hours

1340 **PROSTITUTION OFFENCES**

- 13401 Brothel keeping
- 13402 Organization of prostitution
- 13403 Prostitution, including soliciting etc.
- **REGULATED BETTING/MONEY, COLLECTION/TRADING OFFENCES** 13501 Offences under the Betting Acts

 - 13502 Collecting money without permit, unauthorized collection
- 13503 Offences under Gaming and Lotteries Acts

- 13504 Permit/License offences for casual/street trading 1360
 - SOCIAL CODE OFFENCES (NEC)
 - 13601 **Bestiality** 13602 Indecency
 - 13603 Allowing a child (under 16 years) to beg
 - 13604 Bigamy
 - 13605 Begging
 - 13606 Rogues and vagabonds

ROAD AND TRAFFIC OFFENCES (NEC) 1410 DRIVING LICENCE/INSURANCE OFFENCES 14101 Driving license-failure to have, produce, etc. 14102

14

- Insurance-failure to have, produce, display, etc. 14103 Driving an unlicensed motor vehicle.
- 14104 Failure to display road license.

1420 **VEHICLE TAX/REGISTRATION OFFENCES**

- 14201 Owning or driving unregistered motor vehicle
 - 14202 Misuse of Trade License
 - 14203 Failure to comply with conditions of motor dealer's license

1430	ROADW	ORTHINESS/REGULATORY OFFENCES
	14301	Misuse of trailers, weight and other offences
	14302	Obstruction under Road Traffic Acts

- 14303 Driving motor vehicle with worn out tires
- 14304 Driving motor vehicle with insufficient hand brake
- 14305 Driving motor vehicle with insufficient foot brake
- 14306 Drawing a trailer with inefficient braking foot brake
- 14307 Drawing motor vehicle not equipped with mudguard 14308 Driving motor vehicle with defective warning device
- 14309 Riding a bicycle with defective warning device
- 14310 Driving motor vehicle with shattered windscreen
- 14311 Driving motor vehicle with defective wipers
- 14312 Driving motor vehicle without mirrors, speedometer, fuel cap
- 14313 Driving motor vehicle with defective head lamps
- 14314 Driving motor vehicle with defective park lamps
- 14315 Driving motor vehicle with defective rear/tail lamps 14316 Driving motor vehicle with defective stop lights
- 14317 Driving motor vehicle with defective registration lamps
- 14318 Riding a bicycle at night without lamps
- 14319 Operating an animal drawn vehicle without a lamp
- 14320 Driving a motor vehicle with defective indicator
- 14321 Driving a motor vehicle with height exceeding 4.1 meters
- 14322 Riding bicycle on a dangerous position 14323
- Failure to keep record of the driver 14324 Spanning more than two donkeys abreast
- 14325 Walking along / across the road in a dangerous manner
- 14326 Making noise / sounding instrument for the purpose of touting
- 14327 Permitting incompetent person to drive animal drawn vehicle
- 14328 Leaving animal drawn vehicle unattended
- 14329 Failure to stop at a level crossing
- 14330 Failure to close the gate 14331
- Ungazzeted identification plates
- 14332 Carrying passengers while a learner
- 14333 Failure to display red letter L
- 14334 Failure to obey warning sign on projecting loads overloading goods
- 14335 Carrying goods or passengers in a manner likely to obscure driver's view. 14336 Driving motor vehicle exceeding 10.5 meters during prohibited hours
- 14337 Failure to wear a protective helmet
- 14338 Failure to display number plates
- 14339 Driving a motor unaccompanied whilst a learner
- Permitting unlicensed person to drive 14340
- 14341 Carrying a passenger, animal or article in front of a motor cycle driver
- 14342 Riding a motor vehicle in a dangerous position
- 14343 Causing damage to a motor vehicle
- 14344 Tampering with a motor vehicle
- 14345 Taking a motor vehicle without authority 14346
- Leaving a motor vehicle unattended 14347 Obstructing a police officer
- 14348 Applying for a license without disclosing endorsement
- Failure to obey police direction or signal 14349
- 14350 Failure to obey traffic signs or signals
- 14351 Careless driving (other vehicles)
- 14352 Reckless Driving (other vehicles)
- 14353 Drunken driving of other vehicles (not motor vehicles)
- 14354 Fraudulent use of imitated plates document or mark
- 14355 Giving false information to public servant
- 14356 Failure to stop and report an accident
- 14357 Failure to provide breath or blood specimen 14358 Leaving cattle unattended on main road
- 14359
- Playing games obstructing road ushers 14360 Lead, drive animal or vehicle on foot path
- 14361 Fraudulent application for driving license
- 14362 Failure to stop and report a fatal accident
- 14363 In charge of a motor vehicle whilst unfit through drinks
- 14364 Reckless drinking (motor vehicle)
- 14365 Using a motor vehicle in such condition as to constitute danger to the public
- 14366 Traffic in obscene publication
- 14367 Driving while disgualified 14368 Other road offences
- 14369

- 14401 Road Transport - carriage of goods offences
- 14402 Overloading passengers in a P.S.V
- 14403 Using a P.S.V without a P.S.V driving license
- 14404 Operating P.S.V in unhygienic condition
- 14405 Driving a P.S.V without a fire extinguisher 14406 Conducting without conducting P.S.V
- 14407 Driving P.S.V without P.S.V driving license
- 14408 Driving P.S.V without due care and attention
- 14409 P.S.V reckless driving
- 14410 Disobeying P.S.V. driver /conductor not to enter because it is full
- 14411 Public Service Vehicle offences
- 14412 Light rail offences (Luaus)

15 OFFENCES AGAINST GOVERNMENT, JUSTICE PROCEDURES AND ORGANISATION OF CRIME 1510 **OFFENCES AGAINST GOVERNMENT AND ITS AGENTS**

- 15101 Treason
- 15102 Breaches of Offences Against the State Acts
- 15103 Breaches of Official Secrets Act
- 15104 Impersonating member of An Garda Síochána
- 15105 Electoral offences including personation
- 15106 Public mischief-annoying phone calls, wasting police time
- 15107 Criminal Assets Bureau offences
- 15108 Non-compliance with Garda direction
- 15109 Destruction of statutory document 15110 Traffic in obscene publication
- 15111 Abuse of office
- 15112 False assumption of authority
- 15113 False information to a public officer
- 15114 Personating persons employed in public service
- 15115 Tampering with public officers
- 15116 Undermining authority of a public service
- 15117 Refusal to be searched by authorized person
- 15118 Holding any interest without permission from the minister
- 15119 Possession of stamp dye
- 15120 Wearing nurses uniform
- 15121 Failure to disclose conflict of interest
- 15122 Failure to explain standard of living/possession of unexplained property
- 15123 Failure to pay compensation/wages
- 15124 Failure to provide necessities

ORGANISATION OF CRIME AND CONSPIRACY TO COMMIT CRIME 1520

- 15201 Criminal organization offences (organized crime)
- 15202 Conspiracy to commit a crime

1530 PERVERTING THE COURSE OF JUSTICE

- 15301 Perjury
- 15302 Interfering with a jury (embracery)
- 15303 Assisting offenders
- Public mischief, pervert course of justice, conceal offence 15304
- 15305 Obstructing court officers
- 15306 Destroying evidence
- Interfering with a witness 15307

1540 **OFFENCES WHILE IN CUSTODY AND RELATED OFFENCES**

- 15401 Escape or help to escape from custody
- 15402 Prison offences
- 15403 Attempt from lawful custody

OF JUSTICE/COURT ORDER 1550 BREACH

- Breach of Domestic Violence Order (protection, safety, barring) 15501
- 15502 Breach of the peace
- 15503 Breach of bail

16

- 15504 Failure to comply under Sex Offenders Act
- Breach of order under Family Law Act 15505
- 15506 Dealing in any assets subject to an order of the court
- 15507 Other failure to comply with court order, jury summons, warrant etc.

OFFENCES NOT ELSEWHERE CLASSIFIED (NEC) IMPORTATION/CONTROL/WELFARE OF ANIMALS OFFENCES 1610

- 16101 Illegal importation of animals
- 16102 Control of horses offences
- 16103 Dog ownership offences (license, control etc.)
- 16104 Injuring animals
- 16105 Killing animals with intent to steal
- 16106 Unlawful wounding
- 16107 Offences against animals
- 16108 Non-reporting of matimela
- 16109 Unlawful importation or possession on acquisition of ivory
- 1620 **FISHERIES/MARITIME OFFENCES**

16201 Breaches of fishing quota/related regulation

USE OF DATA, ELECTRONIC COUNTERFEIT AND BROADCASTING OFFENCES 1630

- 16301 Unauthorized accessing of data
 - 16302 Recording, possession, distribution of counterfeit material
 - 16303 Unauthorized broadcasting and illegal signal reception IMMIGRATION OFFENCES/ CARRIER LIABILITIES

 - 16401 Overstaving in Botswang
 - 16402 Making a contradictory statement for the purpose of entering Botswana
 - 16403 Unlawful entry in Botswana
 - 16404 Failure to comply with visit conditions
 - 16405 Failure to transmit residential permit to the board
 - 16406 Failure to transmit residential permit to the minister
 - 16407 Re- entering Botswana as a prohibited immigrant

	16408	Aiding or abetting unlawful entry
	16409	Forging certificates or documents for the purpose of entering Botswana
	16410	Uttering or using false certificate or document for the purpose of entering Botswana
	16411	Unlawful possession of residential permit
	16412	Delivering residential permit, passport or other I.D document for the use by other person
	16413	Forging or altering unlawfully a residential permit, passport or any I.D document
1650	STOCK TH	1EFT
	16501	Duty to ascertain bonafides of seller of stock
	16502	Trespass with intent to steal
	16503	Night delivery of stock
	16504	Making false statement in a certificate
	16505	Failure to produce removal certificate
	16506	Tampering with stock or produce
	16507	Possession of stolen stock
	16508	Dealing in stolen stock or produce
	16509	Stealing stock or produce
1660	PRECIOU	S STONES OFFENCES
	16601	Failure to report discovery of precious stones
	16602	Entering any protection area when the exclusion order is still in force
	16603	Making false statement in order to apply for dealers license or permit
	16604	Signing false notes of sale and purchase
	16605	Dealing in rough or uncut precious stone to keep register of transaction
	16606	Failure to deliver picked or found precious stone to the police station
	16607	Dealing in precious stones during night time, Sunday or holidays
	16608	Making false declaration of discovery of precious stones
	16609	Placing of precious stones where not naturally found
	16610	Unlawful dealing in and possession of rough or uncut precious stones
	16611	Purchases from or sale to unauthorized person
	16612	Failure to report imported precious stone in the district
	16613	Unlawful mining
1670	MISCELLA	ANEOUS OFFENCES
	16701	Abortion
	16702	Procuring or assisting in abortion
	16703	Concealment of birth
	16704	Destroying/Disposing of a dead body
	16705	Pawn broking offences
	16706	Offences in connection with rail travel
	16707	Employment permit offences (relating to non-Batswana national)
	16708	Idle and disorderly person
	16711	Cheating
	16712	Entering dwelling with intent to commit offence
	16713	Obtaining by false pretences
	16715	Attempt to commit an offence
	16716	Unnatural offence
	16717	Accessory after fact
	1/710	Demanding preparty with manages

- 16717 16718 16719 16720 16721 Accessory uner lach Demanding property with menace Attempt to procure abortion Attempt to commit unnatural offence Issuing cheque with no funds



Crime, Civil and Vital Unit Census and Demography Division.

Statistics Botswana | Private Bag 0024, Gaboronel **Tel:** 3671300 | **Fax:** 3952201 **E-mail:** info@statsbots.org.bw | **Website:** www.statsbots.org.bw

ISBN No. 978-99968-907-2-7 (e-book)