Crime Statistics Report 2016



Private Bag 0024, Gaborone______ Tel: 3671300 Fax: 3952201 Toll Free: 0800 600 200 E-mail: info@statsbots.org.bw Website: http://www.statsbots.org.bw **Crime Statistics Report 2016**

CRIME STATISTICS REPORT 2016

Published by

Statistics Botswana Private Bag 0024, Gaborone Website: www.statsbots.org.bw E-mail: info@statsbots.org.bw

Contact: Crime, Civil and Vital Unit Census and Demography Division Tel: (267)367 1300 (267)371 8148 Fax: (267) 395 2201

ISBN 978-99968-435-9-4 968-435-9-4

April 2018

COPYRIGHT RESERVED Extracts may be published if source is duly acknowledge

Preface

This is the eighth issue of Crime Statistics Report. The report focuses on court cases statistics, produced by the crime and statistics unit of Statistics Botswana. Currently, the report provides statistics on cases lodged with and decided at magistrates' courts across the country in the year 2016. The statistics are based on administrative records from the Administration of Justice and describe the characteristics of the accused persons in terms of age and sex. The report also gives the nature of the offences and the outcome of the prosecution and the types of sentences preferred on the accused where such apply. Selected time series data are also provided where they are available.

The report shows that the number of decided cases increased slightly between 2015 and 2016 from 7188 to 7594 cases respectively. An overwhelmingly majority (92%) of the accused persons were males. The most common crimes were road and traffic offences with 27.5 percent and theft and related cases with 15.2 percent. The report further shows that more than half (56.9%) of the accused, for all offences, were male youths aged 25 to 39 years.

I would like to appreciate the support of the Administration of Justice in availing data for production of this report. Through the National Statistical System, Statistics Botswana continues to engage other stakeholders involved the area of crime management to ensure that this publication continues to evolve and provides a useful tool for planning.

Anna. N. Majelantle Statistician General April 2018

Contents

Prefac	ce	4
1.0	Introduction	7
2.0	Discussion of Findings	8
2.1	Decided Cases by Months	8
2.2	Decided criminal cases, 2009-2016	9
2.3	Accused by Sex and Age	10
2.4	Decided cases by Magistrate courts	11
2.5	Offences Committed	12
2.6	Accused by Age	16
2.7	Plea	16
2.8	Verdicts	16
2.9	Sentences	17
2.10	Length of time elapsed.	17
Conc	lusion	18

Conclusion

Charts Chart 1: Percentage distribution of Decided Criminal Cases by Month, 2016 Chart 2: Decided cases, 2009-2016 Chart 3: Percentage Distribution of accused by Sex, 2016

Chart 4: Percentage Distribution of accused by Sex and Age group-2016	11
Chart 5: Percentage decided cases by Magisterial Courts, 2016	12
Chart 6: Percentage Distribution of Offences Committed, 2016	13
Chart 7: Percentage Distribution of Accused by Age, 2016	14
Chart 8: Percentage distribution of verdict -2016	16
Chart 9: Percent distribution of sentences- 2016	17
Chart 10: Percent distribution of time lapsed -2016	18

Appendix A Table A1: Percentage Distribution of Decided Cases by Magisterial Courts, 2016 Table A2: Total Number of decided cases by Magistrate Courts 2009-2016 Table A3: Number of Decided cases by magisterial court-2016 Table A4: Number of Accused by Magisterial Court, Sex and Age, 2016 Table A4: Number of Accused by Magisterial Court, Sex and Age, 2016(cont'd) Table A4: Number of Accused by Magisterial Court, Sex and Age, 2016(cont'd) Table A5: Total number of Offences by Magisterial Court and Sex of Accused-2016 Table A5: Total number of Offences by Magisterial Court and Sex of Accused-2016(cont'd) Table A5: Total number of Offences by Magisterial Court and Sex of Accused-2016(cont'd) Table A5: Total number of Offences by Magisterial Court and Sex of Accused-2016(cont'd) Table A6: Total number of offences by Age and Sex of Accused, 2016 Table A6: Total number of offences by Age and Sex of Accused, 2016 (cont'd) Table A6: Total number of offences by Age and Sex of Accused, 2016 (cont'd) Table A6: Total number of offences by Age and Sex of Accused, 2016 (cont'd) Table A7: Number of Offences (main) by Verdict and Sex of Accused, 2016 Table A7: Number of Offences (principal) by Verdict and Sex of Accused, 2016(cont'd) Table A7: Number of Offences (principal) by Verdict and Sex of Accused, 2016(cont'd) Table A7: Number of Offences by Verdict and Sex of Accused, 2016(cont'd) Table A8a: Number of accused by offence and verdict-2016 Table A8b: Percentage distribution of accused by offence and verdict-2016 Table A9: Distribution of accused by Verdict and Plea-2016 Table 10: Total distribution of accused by Verdict and Main sentence-2016 Table 11: Total number of cases by verdict and length of time elapsed from initial filing to final decision-2016

 Table 12: Cases disposed by offence and elapsed time from initial filing to final Decision-2016
 41

Appendix B	42
Crime Statistics Classification Codes	43-53

1.0 Introduction

Crime Statistics Unit produces this report on an annual basis through the usage of secondary data from Case Information management System (CIMS) of the Administration of Justice (AOJ). This report highlights decided cases attended to by Magistrates courts in the year 2016. The analysis is only focused on decided criminal cases and excludes other cases such as civil and matrimonial cases and all pending cases.

Statistics Botswana receives data from the High Court in electronic format, edits, categorises offences according to the adopted Crime Classifications and produces yearly reports on court case statistics. Magisterial Courts are categorized into two regions as follows:

1. The Southern region which comprises of the Broadhurst Magisterial Court, Village, Extension II, Ramotswa, Lobatse, Jwaneng, Mochudi, Kanye, Molepolole, Hukuntsi, Tsabong, and Gantsi Magisterial Courts.

2. The Northern region includes the Francistown Magisterial Court, Selibe-Phikwe, Bobonong, Mahalapye, Serowe, Palapye, Letlhakane, Masunga, Maun, Gumare and Kasane Magisterial Courts.

For the purpose of analysis, offences have been classified into the broad categories of: homicide, sexual, threat to murder, dangerous or negligent acts, kidnapping, robbery, burglary, theft and related offences, fraud, controlled drugs, weapons and explosives, damage to property, public order and other social code, road and traffic, offences against government and justice procedures and the offences not elsewhere classified category. These broad classifications were adopted from the Irish Crime Classification and adapted to Botswana criminal offences scenario.

For most of the tables the Principal Offence Rule was applied. For accused that had more than one (1) offence against them, the one that received the stringent penalty or sentence was taken as the principal offence. Also to have a clear picture of offences committed, in some tables instead of the principal offence, at most four (4) offences committed by the accused were used. In such cases the number of accused is likely to be less than the number of offences committed. The principal offence rule states that if a person commits more than one offence simultaneously, s/he is recorded only for the most serious offences committed. The report provides a profile of the characteristics of the defendants, and data about the offences which they have been charged with, their guilt or innocence, and sentence outcomes for those proven guilty.

It should however be noted that not all decided cases were initially filed in 2016, but some have been brought forward from previous years and concluded or decided in the year 2016. Also not all cases registered in 2016 were disposed of in the same year.

Coverage

Statistics Botswana (SB) analyses secondary data on criminal cases from all magisterial courts in Botswana. The data is collected by the Administration of Justice department (AOJ) through the Case Information Management System (CIMS). All Magistrate Courts in the country are connected to the system that is housed at the Gaborone High Court and information on cases is entered directly into the system in real time. The data needed for statistical purposes is then extracted and given to SB in electronic format for analysis.

Challenges

Since the information in the system is meant largely for administrative purposes, some variables, crucial for statistical purposes, such as sex and age of the accused, date of initial filing, date of judgement and other variables are at times omitted. In some cases offences and verdicts are not consistently entered into the system, cases which have verdicts and sentences passed still carried a pending or initial filing status and many other inconsistencies. This led to a lengthened and cumbersome process of data cleaning, classification and coding.

2.0 Discussion of Findings

2.1 Decided Cases by Months

The results show that there were 7,594 decided cases in 2016 (table 1a), compared to 7,188 cases observed in 2015, a 5.6 percent increase. The highest proportion (9.1 percent) of cases was decided in June in 2016, and the least number of cases of 4.9 percent was disposed in January. The data shows that there were some missing information regarding the date of disposal or closing of the case, this is revealed by the high percentage of the "Not stated" of 12.9 percent. (chart 1).

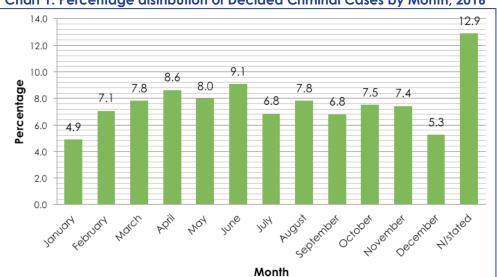


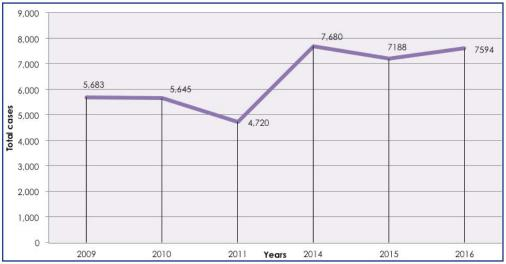


Table 1a below reveals a comparison of cases disposed over two years. Although there is no clear trend observed, it should be noted that the lowest disposal of cases is experienced in December and January. This may be associated with end of year closure of court activities, i.e. the period in which most magistrates go on vacation.

Table 1a: Decided cases by Month												
	Decided cases(2016)	Percent (2015)	Percent (2016)									
January	372	5.9	4.9									
February	536	7.0	7.1									
March	594	9.2	7.8									
April	655	8.6	8.6									
May	605	7.3	8.0									
June	690	8.6	9.1									
July	520	7.8	6.8									
August	594	9.1	7.8									
September	516	8.9	6.8									
October	571	7.9	7.5									
November	564	9.7	7.4									
December	399	6.1	5.3									
N/stated	978	3.9	12.9									
Total	7,594	100	100.0									

2.2 Decided criminal cases, 2009-2016

The trend distribution of decided cases from 2009 to 2016 is depicted in chart 2 below. It is noteworthy that in the initial years, there was a decreasing rate of case disposal (i.e. 2009 to 2011). Then there was a sharp increase from 2011 (4,720) to 2014(12,422), and from 2014 to 2016 disposal of criminal cases hovered above 7000.

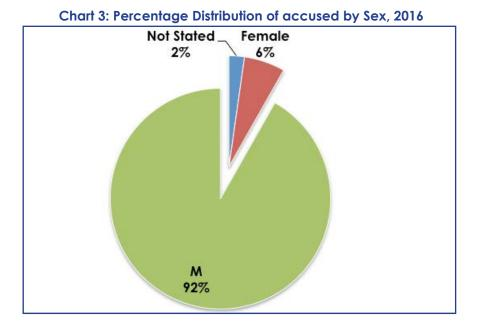




[STATISTICS BOTSWANA] CRIME STATISTICS REPORT 2016

2.3 Accused by Sex and Age

Chart 3 shows that female participation in criminal activities was low when compared to their male counterparts. Overall, males constituted 92.0 percent of the accused while females constituted only 6.0 percent. The remaining 2.0 percent of the accused persons did not have their sex stated.



Throughout all the age groups, male proportions were higher than female proportions. High numbers of accused were recorded from age groups 25-29, to age group 35-39, with a peak at age group 30-34 for both sexes. The year 2016 recorded 21.5 percent accused males aged 30-34, 17.9 percent aged 25-29 and 17.5 percent aged 35-39 years. The same age groups for females show high percentages of accused when compared to other female age group 30-34 with 1.5 percent, a difference of 20.0 percentage points to their male counterparts. Females aged 25-29 and 35-39 recorded 0.9 and 1.1 percent of the accused respectively. About 1.1 percent of the accused were males whose age was not specified as compared to 0.1 percent of their female counterparts and 0.9 percent of the accused had neither their gender nor age stated.

The results show that crime is mostly prevalent at younger ages and decreases as age increase for both sexes. This trend follows the same pattern observed in earlier years for both age and sex.

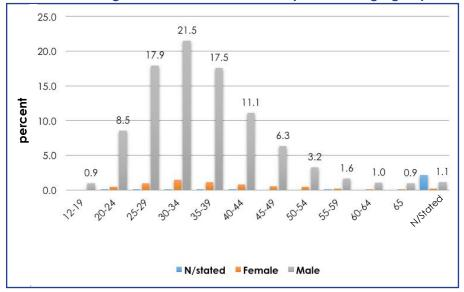


Chart 4: Percentage Distribution of accused by Sex and Age group-2016

2.4 Decided cases by Magistrate courts

The Extension II Magistrate court had the highest number of accused with cases disposed of (15.2 percent) followed by the Francistown Magistrate court with 12.0 percent. Kang and Regional North recorded the lowest percentages at 0.3 and 0.2 respectively.

The results show that of all the decided cases across the country, magistrates' courts located in towns and cities (except for Jwaneng, Village and Lobatse) recorded higher proportions of decided cases, with each recording more than 5.0 percent of cases disposed of. Jwaneng shows the lowest percent of disposed cases among the towns with 1.6 percent. Among the villages, the Maun magistrate court proved to have the highest proportion of closed cases with 4.9 percent followed by the Molepolole Magistrate court with a slight margin of 0.3 percentage points.

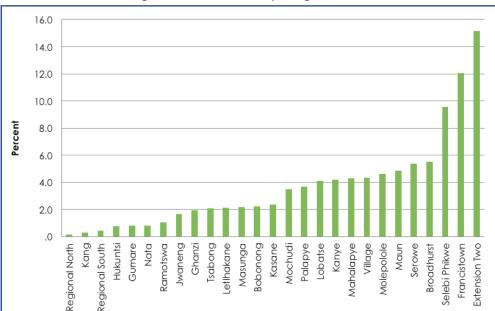


Chart 5: Percentage decided cases by Magisterial Courts, 2016

2.5 Offences Committed

At most four of the offences committed by an accused were analysed in this report. The findings of the report shows that the total number of offences recorded from the decided cases in 2016 stands at 12,021 compared to 10,121 recorded in 2015 (see Tables A6).

Chart 6 below shows that Road traffic offences were the most common offence committed accounting for 27.5 percent of all the offences committed. This offence involves but not limited to driving without a driver's licence, failure to obey road signs, and overloading of passengers. The second most common offence were offences not elsewhere classified (16.3 percent), followed by Theft and related offences (15.2 percent). Unlike in the previous years where there were no cases of kidnapping, in 2016, there were a few cases recorded involving kidnapping and related offences.

Sexual offences and homicide or murder cases accounted for 6.9 and 4.5 percent of all decided cases respectively. It should however be noted that though closed at magistrates courts all homicide cases are taken to the High Court for trial and final judgement.

The results show that out of the 12,021 offences committed, 9,008 offences were committed by males and 586 by females and 220 offences were committed by persons whose sex was not stated.

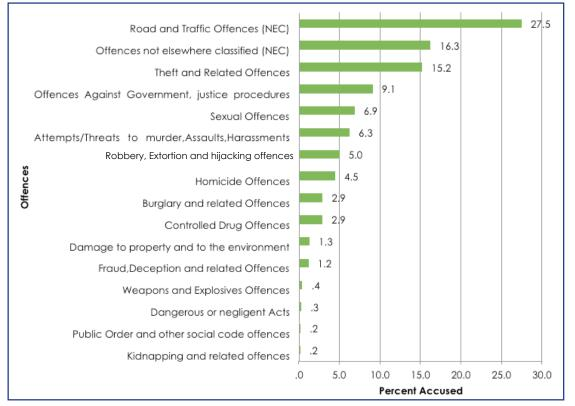


Chart 6: Percentage Distribution of Offences Committed, 2016

2.6 Accused by Age

Chart 7 shows percentage distribution of offences by age of accused persons. The distribution reveals that youth were leading in different types of crimes with the age group 30-34 leading at 23.0 percent of total offences recorded.

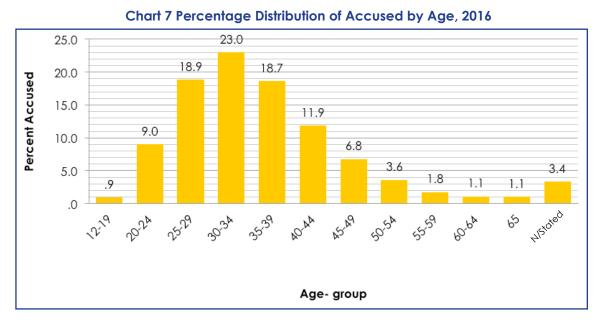


Table 1b shows that the accused that appeared for hearing for murder (homicide) were concentrated within age groups 20-24 up to 35-39 with age group 30-34 leading with 22.0 percent. This was followed closely by age group 25-29 with 21.3 percent and 35-39 accounting for 18.7 percent of all the murder cases. There were less than 1 percent cases of homicides shown in the age group 60 and above.

It is evident from table A6 that most offences occur mostly among age groups 20-24 up to 40-44. The age group 12-19 and 65+ shows the lowest percentage, below 1.0 percent.

Road and traffic offence is the most committed offence across most age groups (Table 1c). Among the 30-34 year age group, Road and traffic offence was the highest committed offence accounting for 7.1 percent (Table 1c).

1b: Percentage Distribution of Offences within Age Group of Accused, 2016

	σ		_		_		_		_		_		
Criminal Offences	Not Stated	12-23	20-24	25-29	30-34	35-39	40-44	45-49	50-54	55-59	60-64	65-98	Total
Homicide Offences	2.4	2.0	13.3	21.3	22.0	18.7	10.7	3.3	2.0	2.7	0.9	0.7	100.0
Sexual Offences	1.7	2.0	24.0	28.5	19.8	12.0	3.9	3.7	2.1	1.0	0.3	1.0	100.0
Attempts/Threats to murder,Assaults, Harassments and related offences	3.8	1.1	8.9	18.3	19.6	17.7	14.3	7.2	3.8	1.6	1.6	1.9	100.0
Dangerous or negligent Acts	1.1	-	7.6	14.1	18.5	22.8	15.2	9.8	5.4	-	3.3	2.2	100.0
Kidnapping and related offences	-	-	-	23.5	17.6	5.9	35.3	11.8	5.9	-	-	-	100.0
Robbery, Extortion and hijacking offences	2.6	1.9	18.8	29.7	23.4	15.9	4.4	1.9	0.3	0.5	0.3	0.3	100.0
Burglary and related Offences	2.7	2.3	16.4	27.5	28.2	17.1	3.4	1.0	0.7	0.3	0.3	-	100.0
Theft and Related Offences	3.2	2.0	14.1	26.4	24.0	15.9	7.0	4.0	1.7	0.9	0.3	0.5	100.0
Fraud, Deception and related Offences	2.6	1.9	18.8	29.7	23.4	15.9	4.4	1.9	0.3	0.5	0.3	0.3	100.0
Controlled Drug Offences	2.0	0.3	7.8	21.3	27.7	18.9	8.8	3.7	4.1	2.0	0.3	3.0	100.0
Weapons and Explosives Offences	11.3	-	1.0	10.3	28.9	8.2	10.3	9.3	11.3	4.1	1.0	4.1	100.0
Damage to property and to the environment	3.2	0.6	11.5	23.7	25.0	17.9	8.3	1.9	1.9	1.3	2.6	1.9	100.0
Public Order and other social code offences	-	-	-	5.3	26.3	21.1	5.3	10.5	21.1	-	10.5	-	100.0
Road and Traffic Offences (NEC)	2.9	0.1	4.0	17.2	25.7	20.4	14.4	8.3	3.8	1.8	1.0	0.4	100.0
Offences Against Government, justice procedures and organisation of crime	4.7	-	1.2	6.4	17.4	23.8	20.3	10.9	7.7	3.9	2.7	1.2	100.0
Offences not elsewhere classified (NEC)	3.2	0.9	8.9	17.7	22.5	18.6	12.4	7.0	3.9	1.7	1.5	1.8	100.0
Total	3.1	1.0	9.5	20.0	23.3	18.3	11.4	6.3	3.4	1.6	1.1	0.9	100.0

Table 1c: Percentage Distribution of offences across age groups of accused, 2016

	Not Stated	12-23	20-24	25-29	30-34	35-39	40-44	45-49	50-54	55-59	60-64	65-98	Total
Criminal Offences	Zÿ	÷					4	4		ŵ		- võ	
Homicide Offences	0.1	0.1	0.5	0.8	0.8	0.7	0.4	0.1	0.1	0.1	0.0	0.0	3.7
Sexual Offences	0.1	0.1	1.4	1.7	1.2	0.7	0.2	0.2	0.1	0.1	0.0	0.1	5.8
Attempts/Threats to murder,Assaults, Harassments and related offences	0.2	0.1	0.5	1.1	1.2	1.1	0.9	0.4	0.2	0.1	0.1	0.1	6.1
Dangerous or negligent Acts	0.0	0.0	0.1	0.1	0.1	0.2	0.1	0.1	0.0	0.0	0.0	0.0	0.8
Kidnapping and related offences	0.0	0.0	0.0	0.0	0.0	0.0	0.0	0.0	0.0	0.0	0.0	0.0	0.1
Robbery, Extortion and hijacking offences	0.1	0.1	0.9	1.4	1.1	0.8	0.2	0.1	0.0	0.0	0.0	0.0	4.9
Burglary and related Offences	0.1	0.1	0.4	0.7	0.7	0.4	0.1	0.0	0.0	0.0	0.0	0.0	2.5
Theft and Related Offences	0.6	0.4	2.8	5.2	4.7	3.1	1.4	0.8	0.3	0.2	0.1	0.1	19.5
Fraud, Deception and related Offences	0.0	0.0	0.0	0.1	0.2	0.2	0.2	0.1	0.1	0.0	0.0	0.0	1.1
Controlled Drug Offences	0.0	0.0	0.2	0.5	0.7	0.5	0.2	0.1	0.1	0.0	0.0	0.1	2.5
Weapons and Explosives Offences	0.1	0.0	0.0	0.1	0.2	0.1	0.1	0.1	0.1	0.0	0.0	0.0	0.8
Damage to property and to the environment	0.0	0.0	0.1	0.3	0.3	0.2	0.1	0.0	0.0	0.0	0.0	0.0	1.3
Public Order and other social code offences	0.0	0.0	0.0	0.0	0.0	0.0	0.0	0.0	0.0	0.0	0.0	0.0	0.2
Road and Traffic Offences (NEC)	0.8	0.0	1.1	4.7	7.1	5.6	4.0	2.3	1.0	0.5	0.3	0.1	27.5
Offences Against Government, justice proce- dures and organisation of crime	0.4	0.0	0.1	0.5	1.4	1.9	1.6	0.8	0.6	0.3	0.2	0.1	7.8
Offences not elsewhere classified (NEC)	0.5	0.1	1.4	2.7	3.5	2.9	1.9	1.1	0.6	0.3	0.2	0.3	15.4
Total	3.1	1.0	9.5	20.0	23.3	18.3	11.4	6.3	3.4	1.6	1.1	0.9	100.0

[STATISTICS BOTSWANA] CRIME STATISTICS REPORT 2016

Plea

2.7 Plea

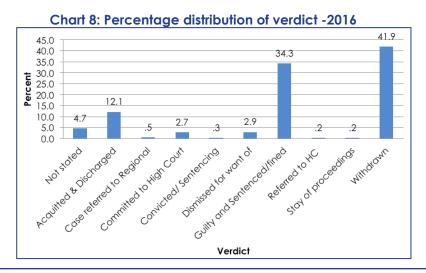
Table 2a below shows percentage distribution of pleas by verdict, the data reveals that about 45 percent (4,441) of all the accused pleaded not guilty. Out of 2,617, who pleaded guilty, 82.6 percent were found to be guilty and 2.6 percent were not found guilty. Of the 4,441 who pleaded not guilty 24.7 percent were found guilty and fined or sentenced. About 20 percent of accused who pleaded not guilty were indeed not found guilty and 45.3 percent had their cases withdrawn.

Plea	Not Stated	Case referred to Regional Mag	Cautioned	Convicted/ Sentencing Postpone	Dismissed for want of prosecut	Guilty and fined/ sentenced	Not Guilty	Referred to HC	Stay of proceedings	Withdrawn	Total
Guilty	1.0	-	0.1	0.5	0.6	82.6	2.6	0.1	0.1	12.5	2,617
Not Guilty	5.3	0.9	-	0.2	3.2	24.7	19.1	1.0	0.3	45.3	4,441
Other	7.1	0.5	-	0.1	4.6	4.1	10.2	8.7	0.1	64.5	2,756
Total	4.7	0.5	0.0	0.3	2.9	34.4	12.2	2.9	0.2	41.9	9,814

Table 2a:Total number of offences by Plea and Verdict-2016

2.8 Verdicts

Chart 8 shows that about 42 percent of cases were withdrawn. Cases are withdrawn for different reasons some of which includes lack of evidence, death of the accused and others. About a third of the accused were found guilty and 12.1 were acquitted and discharged. High court referrals accounted for 2.7 percent. More complex cases such as homicide or murder cases are not trialled in Magistrate courts but are rather closed and referred to the high courts.



2.9 Sentences

Sentences are pronounced based on the seriousness of the offence, previous criminal history of the offender and many other factors.

Of all the accused who were found guilty, 22.2 percent were given a custodial sentence. Majority of the accused (45 percent) received a fine sentence and 10.3 percent had their sentences wholly suspended. The least sentence given was extra mural at 0.01 percent (Chart 9).

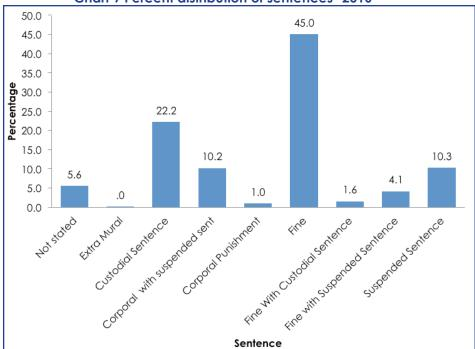


Chart 9 Percent distribution of sentences- 2016

2.10 Length of time elapsed.

In 2016, about 28 percent of cases were completed in 1-90 days (less than 13 weeks), lower by 8 percentage point from the previous year. About a third of cases were closed beyond a period of one year. The time lapsed for some cases, accounting for 14.5 percent of cases, could not be determined because either the date for initial filing or date of judgement were not stated.

Guilty verdicts were the most common method of finalisation in matters that took less than 13 weeks to finalise (64.9 percent) up by 9.4 percentage point from the previous year. The percentage of guilty verdict decreased as the duration of cases increase. About a quarter of cases that took more than a year to complete received a guilty verdict.

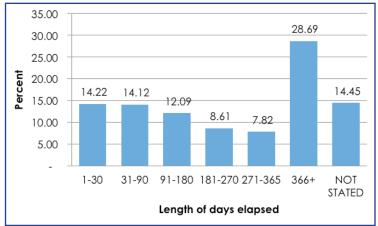


Chart 10 : Percent distribution of time lapsed -2016

Table 3a : Percent distribution of verdicts by time lapsed- 2016

				TIME LAP	SED			
Verdict	1-30	31-90	91-180	181-270	271-365	366+	Not Stated	Total
N/S	0.5	0.4	0.5	0.9	1.2	1.3	3.5	1.2
Acquitted & Discharged	4.4	6.3	10.8	12.4	14.1	16.1	9.8	11.0
Case referred to Regional Mag	0.1	0.2	0.7	0.5	0.2	0.6	0.5	0.4
Cautioned	-	-	0.2	-	-	-	-	0.0
Convicted/ Sentencing Postponed	0.1	0.4	0.3	0.3	0.2	0.5	0.3	0.3
Dismissed for want of prosecution	2.3	2.1	3.4	3.2	1.5	3.6	3.8	3.0
Guilty and Fined/sentenced	64.9	53.6	34.3	28.4	33.7	26.4	41.9	39.7
Committed to High Court	1.3	0.6	1.1	0.9	3.4	5.4	2.8	2.7
Stay of proceedings	0.1	0.1	-	0.2	0.2	0.5	0.2	0.2
Withdrawn	26.3	36.4	48.7	53.2	45.6	45.7	37.1	41.4
Total	100.0	100.0	100.0	100.0	100.0	100.0	100.0	100.0

Conclusion

A gradual increase in case completion has been observed over the years.

The distribution of offences among the different age groups shows that the youth are relatively more prone to committing crimes than other age groups and males take dominance in all criminal activities. Overall participation in criminal activities decreases as age increases.

Higher conviction rates were observed in cases where the duration of the case was shorter with a conviction rate of 64.9 percent in cases that lasted for 30 days compared to 26.4 percent for those that took more than a year to close.

Appendix A

Magisterial Courts	Decided cases	Percent	Accused	Percent
Bobonong Magistrate	167	2.2	206	2.1
Broadhurst Magistrate	420	5.5	720	7.3
Extension Two Magistrate	1,152	15.2	1,290	13.1
Francistown Magistrate	915	12.0	1,135	11.6
Ghanzi Magistrate	148	1.9	195	2.0
Gumare Magistrate	60	0.8	75	0.8
Hukuntsi Magistrate	59	0.8	98	1.0
Jwaneng Magistrate	125	1.6	156	1.6
Kang Magistrate	21	0.3	21	0.2
Kanye Magistrate Court	319	4.2	438	4.5
Kasane Magistrate Court	180	2.4	232	2.4
Letlhakane Magistrate Court	160	2.1	230	2.3
Lobatse Magistrate	311	4.1	400	4.1
Mahalapye Magistrate	326	4.3	413	4.2
Masunga Magistrate	165	2.2	217	2.2
Maun Magistrate	369	4.9	450	4.6
Mochudi Magistrate	265	3.5	348	3.5
Molepolole Magistrate	350	4.6	491	5.0
Nata Magistrate	63	0.8	89	0.9
Palapye Magistrate	280	3.7	338	3.4
Ramotswa Magistrate	78	1.0	102	1.0
Regional North Magistrate	12	0.2	25	0.3
Regional South Magistrate	31	0.4	70	0.7
Selebi Phikwe Magistrate	724	9.5	869	8.9
Serowe Magistrate	408	5.4	479	4.9
Tsabong Magistrate	157	2.1	197	2.0
Village Magistrate	329	4.3	530	5.4
Total	7,594	100.0	9,814	100.0

Table A1: Percentage Distribution of Decided Cases by Magisterial Courts, 2016

Magisterial Courts	2009	2010	2011	2012	2013	2014	2015	2016
Broadhurst Magistrate Court	63	511	406	1,125	1,003	653	333	420
Village Magistrate Court	96	285	377	953	804	540	202	329
Extension 2 Magistrate Court	429	494	530	1,349	2,051	1312	1332	1152
Francistown Magistrate Court	800	503	688	1,911	1,982	1624	1087	915
Lobatse Magistrate Court	363	481	305	774	818	503	391	311
Selibe Phikwe Magistrate Court	408	212	409	1,025	1,021	580	650	724
Jwaneng Magistrate Court	192	249	98	221	197	206	148	125
Kanye Magistrate Court	395	8	15	212	442	306	260	319
Ramotswa Magistrate Court	89	75	65	240	269	107	88	78
Molepolole Magistrate Court	524	272	238	595	544	465	359	350
Mochudi Magistrate Court	242	236	198	676	588	341	222	265
Serowe Magistrate Court	310	254	-			23	63	408
Palapye Magistrate Court	165	169	128	447	367	330	358	280
Mahalapye Magistrate Court	266	453	250	715	615	306	178	326
Letlhakane Magistrate Court	248	237	210	458	395	240	167	160
Masunga Magistrate Court	232	141	6	65	203	197	143	165
Maun Magistrate Court	149	229	332	761	632	494	432	369
Kasane Magistrate Court	121	254	147	200	212	248	181	180
Gantsi Magistrate Court	160	32	85	231	216	190	159	148
Bobonong Magistrate Court	-	-	81	200	185	89	77	167
Tsabong Magistrate Court	431	271	152	196	165	205	157	157
Gumare	-	-	-	2	42	62	73	60
Hukuntsi	-	-	-	66	159	301	107	59
Regional North Regional Magistrate Court	-	-	-	-	-	-	4	12
Regional South Regional Magistrate Court	-	-	-	-	16	-	17	31
Kang Magistrate Court	-	-	-	-	-	-	-	21
Nata Magistrate Court	-	-	-	-	-	-	-	63
Total	5,683	5,645	4,720	12,422	12,926	7,680	7188	7594

Table A3: Number of Decided cases by magisterial court-2016

Magistrate courts	Not Stated	January	February	March	April	May	June	yluL	August	September	October	November	December	Total
Bobonong	9	9	15	12	15	11	26	8	13	16	6	20	7	167
Broadhurst	63	26	33	39	40	27	40	23	24	21	19	28	37	420
Extension Two	177	36	70	71	97	99	122	88	76	92	89	84	51	1,152
Francistown	68	48	102	52	89	93	93	93	46	73	75	57	26	915
Ghanzi	24	11	6	7	12	13	12	14	11	12	9	15	2	148
Gumare	1	1	5	4	5	6	9	5	3	9	4	7	1	60
Hukuntsi	3	4	9	10	3	3	3	4	8	4	2	4	2	59
Jwaneng	9	7	5	8	14	9	18	8	15	11	9	4	8	125
Kang	2	-	-	-	-	3	5	1	1	-	2	6	1	21
Kanye	64	7	13	20	40	30	20	27	18	14	33	20	13	319
Kasane	1	8	11	19	18	12	16	16	16	18	17	16	12	180
Letlhakane	23	14	9	15	10	10	7	12	7	12	14	17	10	160
Lobatse	54	11	27	27	37	27	32	15	16	18	17	21	9	311
Mahalapye	20	21	16	22	17	26	42	22	21	31	35	30	23	326
Masunga Magistrate Court	30	5	9	9	17	17	11	14	20	8	6	7	12	165
Maun	21	12	21	44	30	38	50	19	38	26	27	18	25	369
Mochudi	12	12	20	20	17	17	26	19	31	15	32	27	17	265
Molepolole	48	23	26	28	33	29	32	14	39	17	23	21	17	350
Nata	2	-	-	-	-	-	1	9	11	9	11	15	5	63
Palapye	29	37	25	33	22	18	22	12	22	7	26	17	10	280
Ramotswa	16	1	6	9	1	-	5	5	11	8	3	11	2	78
Regional North	2	-	-	-	-	2	-	2	-	1	1	3	1	12
Regional South	3	1	1	2	3	6	6	2	1	1	1	2	2	31
Selebi Phikwe	23	59	50	83	61	48	33	58	74	53	66	57	59	724
Serowe	137	12	35	28	19	25	19	8	34	18	17	30	26	408
Tsabong	19	4	9	22	30	16	15	7	7	8	5	7	8	157
Village	118	3	13	10	25	20	25	15	31	14	22	20	13	329
Total	978	372	536	594	655	605	690	520	594	516	571	564	399	7,594

	σ	AGE GROUPS													
Magisterial court	Not Stated	12-19	20-24	25-29	30-34	35-39	40-44	45-49	50-54	55-59	60-64	65-98	Total		
MALES															
Bobonong	-	2	29	41	38	35	18	13	8	6	-	6	196		
Broadhurst	4	5	80	152	159	101	67	36	17	8	2	3	634		
Extension Two	9	3	64	240	337	246	152	84	39	16	9	8	1,207		
Francistown	1	4	94	190	244	206	155	73	36	22	11	18	1,054		
Ghanzi	5	11	19	33	34	44	18	11	5	3	3	-	186		
Gumare	-	1	10	21	13	17	1	5	1	3	-	1	73		
Hukuntsi	-	4	10	21	21	13	9	4	2	1	-	-	85		
Jwaneng	4	2	20	27	33	20	21	7	8	4	1	3	150		
Kang	-	1	4	4	4	3	1	1	2	-	-	-	20		
Kanye	17	6	37	65	86	73	43	30	18	9	9	7	400		
Kasane	-	1	10	46	49	39	25	20	5	3	4	6	208		
Letlhakane	5	1	32	45	40	26	28	12	8	4	1	1	203		
Lobatse	10	10	47	74	72	63	51	18	12	6	6	1	370		
Mahalapye	7	8	32	76	91	77	38	24	18	4	6	4	385		
Masunga	-	1	24	44	39	30	16	15	10	4	1	3	187		
Maun	-	-	33	62	108	95	52	37	20	9	10	3	429		
Mochudi	2	2	26	73	67	67	55	24	4	3	3	6	332		
Molepolole	1	7	69	96	106	73	60	20	13	9	6	1	461		
Nata	2	3	17	22	12	13	5	2	4	3	1	-	84		
Palapye	9	2	11	51	84	65	38	23	19	6	1	2	311		
Ramotswa	-	-	6	16	18	26	13	6	4	3	3	-	95		
Regional North	-	4	-	-	1	9	2	-	3	-	-	1	20		
Regional South	3	-	-	3	8	12	11	13	4	1	2	2	59		
Selebi Phikwe	8	9	86	170	193	156	88	54	24	11	9	6	814		
Serowe	10	-	38	82	101	70	41	36	8	8	5	2	401		
Tsabong	2	3	7	27	44	41	22	19	6	5	1	1	178		
Village	8	1	33	79	108	102	60	34	21	10	4	6	466		
Total	107	91	838	1,760	2,110	1,722	1,090	621	319	161	98	91	9,008		

Table A4: Number of Accused by Magisterial Court, Sex and Age, 2016

Table A4. Nomb				J			GROUPS	a rige	,	(00.	,		
Magisterial court	Not Stated	12-19	20-24	25-29	30-34	35-39	40-44	45-49	50-54	55-59	60-64	65-98	Total
FEMALES													
Bobonong	1	-	1	1	3	4	-	-	-	-	-	-	10
Broadhurst	-	-	5	11	16	17	9	7	6	1	2	-	74
Extension Two	-	-	4	7	12	5	6	9	6	1	1	-	51
Francistown	1	-	3	13	20	12	10	4	3	4	1	3	74
Ghanzi	-	-	-	2	-	-	1	-	-	2	-	-	5
Gumare	-	-	1	1	-	-	-	-	-	-	-	-	2
Hukuntsi	-	-	-	-	3	3	3	-	2	-	-	-	11
Jwaneng	-	-	1	1	-	-	1	1	2	-	-	-	6
Kang	-	-	-	-	-	-	-	1	-	-	-	-	1
Kanye	1	-	2	3	3	4	6	4	2	-	-	1	26
Kasane	1	-	2	3	5	3	1	-	2	-	-	1	18
Letlhakane	1	-	1	5	11	3	2	-	-	-	1	1	25
Lobatse	-	-	4	-	1	9	2	-	1	-	1	-	18
Mahalapye	-	-	1	1	5	2	1	3	1	1	1	2	18
Masunga	-	-	1	4	4	4	1	2	3	1	1	-	21
Maun	-	-	2	4	7	1	2	2	-	-	2	-	20
Mochudi	-	-	2	-	3	3	4	-	-	-	-	-	12
Molepolole	2	-	2	8	6	7	-	1	-	-	-	-	26
Nata	-	-	-	1	1	1	-	-	-	1	-	-	4
Palapye	-	-	1	3	10	3	5	1	1	-	-	-	24
Ramotswa	-	-	-	-	1	1	1	1	1	-	-	-	5
Regional North	-	-	-	-	-	3	-	-	-	-	-	-	3
Regional South	2	-	-	-	3	2	1	1	1	1	-	-	11
Selebi Phikwe	2	-	5	10	9	11	5	2	1	-	-	1	46
Serowe	-	-	-	2	3	1	2	-	-	-	-	-	8
Tsabong	1	-	-	-	6	2	3	1	1	-	-	-	14
Village	1	-	4	9	13	7	8	6	4	-	-	1	53
Total	13	-	42	89	145	108	74	46	37	12	10	10	586

Table A4: Number of Accused by Magisterial Court, Sex and Age, 2016 (Cont'd)

			cuby	magio		AGE (GROUPS	a rige,		(0011	. ay		
Magisterial court	Not Stated	12-19	20-24	25-29	30-34	35-39	40-44	45-49	50-54	55-59	60-64	65-98	Total
N/S													
Broadhurst	12	-	-	-	-	-	-	-	-	-	-	-	12
Extension Two	28	-	1	-	1	1	1	-	-	-	-	-	32
Francistown	7	-	-	-	-	-	-	-	-	-	-	-	7
Ghanzi	4	-	-	-	-	-	-	-	-	-	-	-	4
Hukuntsi	2	-	-	-	-	-	-	-	-	-	-	-	2
Kanye	12	-	-	-	-	-	-	-	-	-	-	-	12
Kasane	6	-	-	-	-	-	-	-	-	-	-	-	6
Letlhakane	2	-	-	-	-	-	-	-	-	-	-	-	2
Lobatse	11	-	-	-	-	1	-	-	-	-	-	-	12
Mahalapye	10	-	-	-	-	-	-	-	-	-	-	-	10
Masunga	8	-	-	-	-	1	-	-	-	-	-	-	9
Maun	1	-	-	-	-	-	-	-	-	-	-	-	1
Mochudi	4	-	-	-	-	-	-	-	-	-	-	-	4
Molepolole	4	-	-	-	-	-	-	-	-	-	-	-	4
Nata	1	-	-	-	-	-	-	-	-	-	-	-	1
Palapye	2	-	-	1	-	-	-	-	-	-	-	-	3
Ramotswa	2	-	-	-	-	-	-	-	-	-	-	-	2
Regional North	2	-	-	-	-	-	-	-	-	-	-	-	2
Selebi Phikwe	7	-	1	1	-	-	-	-	-	-	-	-	9
Serowe	69	-	-	-	-	-	-	-	-	1	-	-	70
Tsabong	4	-	1	-	-	-	-	-	-	-	-	-	5
Village	11	-	-	-	-	-	-	-	-	-	-	-	11
Total	209	-	3	2	1	3	1	-	-	1	-	-	220

Table A4: Number of Accused by Magisterial Court, Sex and Age, 2016 (Cont'd)

Table A5: Total	nun	nber	of Of	tences	by N	agist	erial	Court a	nd Sex	x of /	ACCU	sed-20	16			
		lomici Offenc			Sexu	ual Offe	nces		Attem to mura Harass relate	ler,Ass ments	aults, and			ingeroi gligent		
Magistrate Court	F	Μ	N/S	TOTAL	F	Μ	N/S	TOTAL	F	Μ	N/S	TOTAL	F	Μ	N/S	TOTAL
Bobonong	-	-	8	8	-	-	35	35	-	-	12	12	-	-	-	-
Broadhurst	-	2	28	30	-	-	28	28	3	3	65	71	-	-	3	3
Extension Two	1	3	20	24	-	-	30	30	-	2	54	56	-	2	16	18
Francistown	-	4	54	58	-	1	107	108	-	3	61	64	-	-	15	15
Ghanzi	-	1	3	4	-	-	18	18	2	-	22	24	-	-	1	1
Gumare	-	-	8	8	-	-	18	18	-	-	1	1	-	-	1	1
Hukuntsi	-	-	5	5	-	-	15	15	-	1	10	11	-	-	-	-
Jwaneng	-	1	8	9	-	-	13	13	-	-	10	10	-	1	-	1
Kang	-	-	3	3	-	-	6	6	-	-	2	2	-	-	-	-
Kanye	1	-	21	22	-	-	25	25	-	7	42	49	-	-	1	1
Kasane	-	-	13	13	-	-	16	16	-	-	17	17	-	-	-	-
Letlhakane	-	1	15	16	-	-	15	15	-	-	6	6	-	-	2	2
Lobatse	1	-	9	10	-	-	26	26	1	-	32	33	-	-	5	5
Mahalapye	-	1	20	21	-	1	21	22	-	-	20	20	-	-	2	2
Masunga	-	7	9	16	-	1	24	25	1	-	12	13	-	1	1	2
Maun	-	1	10	11	-	-	13	13	-	-	19	19	-	-	2	2
Mochudi	-	-	5	5	-	-	34	34	2	1	28	31	-	-	-	-
Molepolole	-	2	48	50	-	-	50	50	-	1	72	73	-	-	-	-
Nata	1	-	13	14	-	-	8	8	-	-	13	13	-	-	-	-
Palapye	-	2	20	22	-	-	23	23	1	-	6	7	-	1	20	21
Ramotswa	-	1	4	5	-	-	7	7	-	1	3	4	-	-	4	4
Regional North	2	-	4	6	-	-	-	-	-	-	-	-	-	-	-	-
Regional South	-	-	-	-	-	-	2	2	-	1	28	29	-	-	-	-
Selebi Phikwe	-	6	48	54	1	-	85	86	-	3	71	74	-	-	11	11
Serowe	1	-	14	15	7	-	43	50	5	-	20	25	1	-	-	1
Tsabong	-	1	3	4	-	-	15	15	-	1	10	11	-	-	-	-
Village	-	-	17	17	-	-	13	13	1	2	55	58	-	1	1	2
Total	7	33	410	450	8	3	690	701	16	26	691	733	1	6	85	92

Table A5: Total number of Offences by Magisterial Court and Sex of Accused-2016

	an	dnapp nd rela offence	ited		and I	ery, Ext high-ja offence	cking		Burgl related	lary a d Offei				t and R Offenc	elated es	
Magistrate Court	F	Μ	N/S	TOTAL	F	Μ	N/S	TOTAL	F	Μ	N/S	TOTAL	F	Μ	N/S	TOTAL
Bobonong	-	-	-	-	-	1	25	26	-	-	1	1	-	6	43	49
Broadhurst	-	-	-	-	1	-	123	124	1	2	61	64	7	29	333	369
Extension Two	-	1	4	5	1	-	45	46	3	-	27	30	4	12	147	163
Francistown	-	-	-	-	-	-	33	33	-	-	35	35	5	12	243	260
Ghanzi	-	-	-	-	-	-	-	-	-	-	7	7	-	1	51	52
Gumare	-	-	1	1	-	-	7	7	-	-	1	1	-	-	11	11
Hukuntsi	-	-	-	-	-	-	-	-	-	-	-	-	-	-	12	12
Jwaneng	-	-	-	-	-	-	4	4	-	-	5	5	-	-	25	25
Kang	-	-	-	-	-	-	-	-	-	-	-	-	-	-	-	-
Kanye	-	-	-	-	3	1	31	35	-	-	6	6	3	4	83	90
Kasane	-	-	3	3	-	-	7	7	-	-	1	1	7	12	55	74
Letlhakane	-	-	-	-	-	-	4	4	-	-	2	2	-	8	56	64
Lobatse	-	-	-	-	1	3	38	42	-	-	21	21	3	6	106	115
Mahalapye	-	-	-	-	-	1	17	18	1	-	10	11	8	-	54	62
Masunga	-	-	1	1	-	-	9	9	-	-	3	3	-	6	70	76
Maun	-	-	-	-	-	-	11	11	-	-	20	20	-	6	121	127
Mochudi	-	-	-	-	-	-	21	21	-	-	19	19	-	2	119	121
Molepolole	-	-	-	-	-	-	23	23	-	2	22	24	5	6	120	131
Nata	-	-	-	-	-	-	4	4	-	-	1	1	-	-	20	20
Palapye	-	-	-	-	-	1	18	19	-	2	5	7	-	7	44	51
Ramotswa	-	-	-	-	-	-	16	16	-	-	7	7	-	-	24	24
Regional North	-	-	-	-	-	-	-	-	-	-	-	-	2	-	11	13
Regional South	-	-	-	-	-	-	2	2	-	-	-	-	-	2	5	7
Selebi Phikwe	-	-	3	3	1	-	29	30	-	-	10	10	4	8	104	116
Serowe	-	-	-	-	2	-	7	9	-	-	9	9	1	3	88	92
Tsabong	-	-	-	-	-	-	-	-	-	-	-	-	-	1	14	15
Village	-	1	3	4	1	4	91	96	-	-	14	14	3	25	182	210
Total	-	2	15	17	10	11	565	586	5	6	287	298	52	156	2,141	2,349

Table A5: Total number of Offences by Magisterial Court and Sex of Accused-2016 (cont'd)

	a	Fraud ecept nd relo Offenc	ion Ited		Cor	ntrolled Offence	Drug es		Exp	oons o olosive iences	es		pro	amage perty a enviror	nd to	
Magistrate Court	F	Μ	N/S	TOTAL	F	Μ	N/S	TOTAL	F	Μ	N/S	TOTAL	F	Μ	N/S	TOTAL
Bobonong	-	-	-	-	-	1	9	10	-	-	2	2	-	-	5	5
Broadhurst	-	-	7	7	-	-	5	5	-	2	9	11	-	-	19	19
Extension Two	-	3	10	13	-	1	3	4	-	-	10	10	-	1	5	6
Francistown	1	-	20	21	-	8	28	36	-	-	11	11	-	4	18	22
Ghanzi	-	-	-	-	-	-	5	5	1	-	-	1	1	-	2	3
Gumare	-	-	1	1	-	-	-	-	-	-	-	-	-	-	1	1
Hukuntsi	-	-	-	-	-	2	6	8	-	-	-	-	-	-	-	-
Jwaneng	-	-	-	-	-	2	7	9	-	-	2	2	-	-	2	2
Kang	-	-	-	-	-	-	-	-	-	-	-	-	-	-	1	1
Kanye	-	-	5	5	-	1	13	14	6	-	9	15	-	1	6	7
Kasane	-	1	1	2	-	3	26	29	-	-	4	4	-	-	1	1
Letlhakane	-	2	2	4	-	16	32	48	-	-	2	2	-	1	2	3
Lobatse	-	-	1	1	-	1	6	7	-	-	1	1	1	-	11	12
Mahalapye	-	2	1	3	-	-	4	4	-	-	-	-	-	-	3	3
Masunga	-	-	1	1	-	-	6	6	-	-	-	-	-	-	-	-
Maun	-	1	7	8	1	1	7	9	-	-	-	-	-	-	6	6
Mochudi	-	-	-	-	-	-	1	1	-	-	-	-	-	-	2	2
Molepolole	-	2	-	2	-	3	6	9	-	-	4	4	-	3	9	12
Nata	-	1	-	1	-	-	3	3	-	-	4	4	-	-	2	2
Palapye	1	3	7	11	-	-	1	1	-	-	3	3	-	-	2	2
Ramotswa	-	-	-	-	-	-	6	6	1	-	1	2	-	-	-	-
Regional North	-	-	6	6	-	1	1	2	-	-	-	-	-	-	-	-
Regional South	-	4	11	15	-	-	-	-	-	-	-	-	-	-	-	-
Selebi Phikwe	-	2	-	2	-	4	22	26	-	1	12	13	-	-	23	23
Serowe	2	-	3	5	1	-	2	3	-	-	1	1	-	-	8	8
Tsabong	-	-	-	-	-	4	9	13	-	-	5	5	-	-	-	-
Village	-	5	18	23	-	4	34	38	1	2	3	6	-	2	14	16
Total	4	26	101	131	2	52	242	296	9	5	83	97	2	12	142	156

Table A5: Total number of Offences by Magisterial Court and Sex of Accused-2016 (cont'd)

	and	blic O other le offe	social		Road and Traffic Offences (NEC) F M N/S				Gov justice and o		ent, dures ation		(ffences elsewho ssified	ere	
Magistrate Court	F	Μ	N/S	TOTAL	F	Μ	N/S	TOTAL	F	Μ	N/S	TOTAL	F	Μ	N/S	TOTAL
Bobonong	-	-	-	-	-	1	12	13	-	-	21	21	-	4	63	67
Broadhurst	-	-	4	4	1	12	6	19	-	7	47	54	-	28	91	119
Extension Two	-	-	-	-	16	27	925	968	3	2	50	55	6	2	85	93
Francistown	-	-	1	1	-	14	310	324	2	1	206	209	1	37	217	255
Ghanzi	-	-	-	-	-	5	32	37	1	1	19	21	3	1	71	75
Gumare	-	-	-	-	-	-	14	14	-	-	10	10	-	2	12	14
Hukuntsi	-	-	-	-	-	3	19	22	-	1	3	4	2	4	35	41
Jwaneng	-	-	1	1	-	-	46	46	-	-	8	8	-	2	42	44
Kang	-	-	-	-	-	1	4	5	-	-	-	-	-	-	7	7
Kanye	-	1	2	3	1	7	136	144	-	1	46	47	4	5	100	109
Kasane	-	-	-	-	-	3	63	66	2	-	20	22	-	8	27	35
Letlhakane	-	-	-	-	-	1	36	37	2	1	15	18	-	-	53	53
Lobatse	-	-	-	-	2	7	118	127	3	1	65	69	3	2	52	57
Mahalapye	-	-	-	-	-	4	176	180	-	-	40	40	2	11	79	92
Masunga	-	-	-	-	-	4	32	36	2	1	23	26	-	4	33	37
Maun	-	-	-	-	-	7	262	269	-	-	20	20	-	10	60	70
Mochudi	-	-	-	-	-	2	52	54	-	4	48	52	2	3	69	74
Molepolole	-	-	-	-	-	5	64	69	-	-	23	23	-	8	107	115
Nata	-	1	1	2	-	2	4	6	-	-	6	6	-	-	25	25
Palapye	-	-	2	2	-	11	187	198	-	-	10	10	-	5	39	44
Ramotswa	-	-	1	1	1	2	30	33	-	-	2	2	-	1	15	16
Regional North	-	-	-	-	-	-	1	1	-	-	-	-	-	4	9	13
Regional South	-	-	-	-	-	3	1	4	-	1	-	1	-	1	18	19
Selebi Phikwe	-	-	2	2	3	13	327	343	-	5	113	118	3	10	153	166
Serowe	-	-	2	2	36	4	185	225	9	-	29	38	4	1	53	58
Tsabong	-		-	-	2	5	56	63	-	-	30	30	2	2	45	49
Village	-	-	1	1	-	1	2	3	2	1	31	34	5	20	80	105
Total	-	2	17	19	62	144	3,100	3,306	26	27	885	938	37	175	1,640	1,852

Table A5: Total number of Offences by Magisterial Court and Sex of Accused-2016 (cont'd)

Table A 6: Total number of offences by Age and Sex of Accused, 2016

						AGE GRO	OUPS						
MALES	Not Stated	12-23	20-24	25-29	30-34	35-39	40-44	45-49	50-54	55-59	60-64	65-98	Total
Homicide Offences	6	9	55	83	97	77	46	13	7	11	4	2	410
Sexual Offences	4	14	167	200	139	84	27	25	14	7	2	7	690
Attempts/Threats to murder,Assaults, Harassments and related offences	11	8	63	130	142	128	94	51	27	12	12	13	691
Dangerous or negligent Acts	-	-	7	13	16	20	12	7	5	-	3	2	85
Kidnapping and related offences	-	-	-	4	1	1	6	2	1	-	-	-	15
Robbery, Extortion and hijacking offences	5	11	105	173	136	89	26	11	2	3	2	2	565
Burglary and related Offences	3	7	48	81	82	50	9	3	2	1	1	-	287
Theft and Related Offences	18	48	322	598	513	344	149	82	32	19	6	10	2,141
Fraud,Deception and related Offences	-	1	1	8	18	24	19	14	8	3	2	3	101
Controlled Drug Offences	2	1	19	53	69	47	22	9	9	5	-	6	242
Weapons and Explosives Offences	2	-	1	9	28	7	9	9	9	4	1	4	83
Damage to property and to the environment	3	1	18	32	37	25	13	3	1	2	4	3	142
Public Order and other social code offences	-	-	-	-	4	4	1	2	4	-	2	-	17
Road and Traffic Offences (NEC)	39	2	120	542	808	652	456	261	120	55	33	12	3,100
Offences Against Government, justice procedures and organisation of crime	19	-	9	60	156	214	187	100	69	35	25	11	885
Offences not elsewhere classified (NEC)	21	17	155	303	377	311	203	116	62	28	20	27	1,640
Total	133	119	1,090	2,289	2,623	2,077	1,279	708	372	185	117	102	11,094

					1	AGE GR	OUPS						
FEMALES	Not stated	12-23	20-24	25-29	30-34	35-39	40-44	45-49	50-54	55-59	60-64	65-98	Total
Homicide Offences	-	-	5	13	2	5	2	2	2	1	-	1	33
Sexual Offences	-	-	1	-	-	-	-	1	1	-	-	-	3
Attempts/Threats to murder, Assaults, Harassments and related offences	2	-	2	3	2	2	11	2	1	-	-	1	26
Dangerous or negligent Acts	-	-	-	-	1	1	2	2	-	-	-	-	6
Kidnapping and related offences	-	-	-	-	2	-	-	-	-	-	-	-	2
Robbery, Extortion and hijacking offences	-	-	5	1	1	4	-	-	-	-	-	-	11
Burglary and related Offences	-	-	1	1	2	1	1	-	-	-	-	-	6
Theft and Related Offences	6	-	8	22	50	30	16	11	9	1	2	1	156
Fraud, Deception and related Offences	-	-	1	3	9	3	5	3	1	-	1	-	26
Controlled Drug Offences	2	-	4	10	13	9	4	2	3	1	1	3	52
Weapons and Explosives Offences	-	-	-	1	-	1	1	-	2	-	-	-	5
Damage to property and to the environment	-	-	-	5	2	3	-	-	2	-	-	-	12
Public Order and other social code offences	-	-	-	1	1	-	-	-	-	-	-	-	2
Road and Traffic Offences (NEC)	3	-	9	24	41	24	19	14	6	3	1	-	144
Offences Against Government, justice procedures and organisation of crime	-	-	2	-	7	8	3	2	3	2	-	-	27
Offences not elsewhere classified (NEC)	1	-	10	25	39	34	26	13	10	4	7	6	175
Total	14	-	48	109	172	125	90	52	40	12	12	12	686

Table A6: Total number of offences by Age and Sex of Accused, 2016 (cont'd)

		, 				E GROUI				<i>.</i>			
NOT STATED	Not stated	12-23	20-24	25-29	30-34	35-39	40-44	45-49	50-54	55-59	60-64	65-98	Total
Homicide Offences	5	-	-	-	-	2	-	-	-	-	-	-	7
Sexual Offences	8	-	-	-	-	-	-	-	-	-	-	-	8
Attempts/Threats to murder,Assaults,Harass- ments and related offences	15	-	-	1	-	-	-	-	-	-	-	-	16
Dangerous or negligent Acts	1	-	-	-	-	-	-	-	-	-	-	-	1
Kidnapping and related offences	-	-	-	-	-	-	-	-	-	-	-	-	-
Robbery, Extortion and hijacking offences	10	-	-	-	-	-	-	-	-	-	-	-	10
Burglary and related Offences	5	-	-	-	-	-	-	-	-	-	-	-	5
Theft and Related Offences	50	-	2	-	-	-	-	-	-	-	-	-	52
Fraud,Deception and related Offences	4	-	-	-	-	-	-	-	-	-	-	-	4
Controlled Drug Offences	2	-	-	-	-	-	-	-	-	-	-	-	2
Weapons and Explosives Offences	9	-	-	-	-	-	-	-	-	-	-	-	9
Damage to property and to the environment	2	-	-	-	-	-	-	-	-	-	-	-	2
Public Order and other social code offences	-	-	-	-	-	-	-	-	-	-	-	-	-
Road and Traffic Offences (NEC)	55	-	2	1	2	-	1	-	-	1	-	-	62
Offences Against Government, justice procedures and organisation of crime	25	-	-	-	-	1	-	-	-	-	-	-	26
Offences not elsewhere classified (NEC)	37	-	-	-	-	-	-	-	-	-	-	-	37
Total	228	-	4	2	2	3	1	-	-	1	-	-	241

Table A 6: Total number of offences by Age and Sex of Accused, 201	6 (cont'd)
--	------------

	AGE GROUPS												
Criminal Offences	Not Stated	12-23	20-24	25-29	30-34	35-39	40-44	45-49	50-54	55-59	60-64	65-98	Total
Homicide Offences	11	9	60	96	99	84	48	15	9	12	4	3	450
Sexual Offences	12	14	168	200	139	84	27	26	15	7	2	7	701
Attempts/Threats to murder,As- saults,Harassments and related offences	28	8	65	134	144	130	105	53	28	12	12	14	733
Dangerous or negligent Acts	1	-	7	13	17	21	14	9	5	-	3	2	92
Kidnapping and related offences	-	-	-	4	3	1	6	2	1	-	-	-	17
Robbery, Extortion and hijacking offences	15	11	110	174	137	93	26	11	2	3	2	2	586
Burglary and related Offences	8	7	49	82	84	51	10	3	2	1	1	-	298
Theft and Related Offences	74	48	332	620	563	374	165	93	41	20	8	11	2,349
Fraud,Deception and related Offences	4	1	2	11	27	27	24	17	9	3	3	3	131
Controlled Drug Offences	6	1	23	63	82	56	26	11	12	6	1	9	296
Weapons and Explosives Offences	11	-	1	10	28	8	10	9	11	4	1	4	97
Damage to property and to the environment	5	1	18	37	39	28	13	3	3	2	4	3	156
Public Order and other social code offences	-	-	-	1	5	4	1	2	4	-	2	-	19
Road and Traffic Offences (NEC)	97	2	131	567	851	676	476	275	126	59	34	12	3,306
Offences Against Government, justice procedures and organisation of crime	44	-	11	60	163	223	190	102	72	37	25	11	938
Offences not elsewhere classified (NEC)	59	17	165	328	416	345	229	129	72	32	27	33	1,852
Total	375	119	1,1 42	2,400	2,797	2,205	1,370	760	412	198	129	114	12,021

Table A7: Number of Offences (main) by Verdict and Sex of Accused, 2016

	VERDICT											
MALE	Not Stated	Convicted/ Sentencing Postpone	Guilty and fined/ sentenced	Acquitted & Discharged	Case referred to Regional Mag	Cautioned	Convicted/ Sentencing Postpone	Dismissed for want of prosecution	Referred to HC	Stay of proceedings	Withdrawn	Total
Homicide Offences	21	-	35	39	-	-	-	22	195	-	87	399
Sexual Offences	2	-	172	135	3	-	5	22	25	5	293	662
Attempts/Threats to murder,Assaults, Harassments and related offences	5	-	67	77	1	-	-	30	9	-	388	577
Dangerous or negligent Acts	-	-	7	5	-	-	-	3	-	-	6	21
Kidnapping and related offences	-	-	3	-	-	-	-	-	6	1	3	13
Robbery, Extortion and hijacking offences	58	-	58	45	4	-	-	17	8	1	281	472
Burglary and related Offences	27	-	88	37	-	-	5	2	-	-	117	276
Theft and Related Offences	122	1	420	158	2	-	4	28	4	3	591	1,333
Fraud,Deception and related Offences	10	-	13	17	3	-	-	4	5	-	35	87
Controlled Drug Offences	19	-	95	41	8	-	-	9	1	-	60	233
Weapons and Explosives Offences	-	-	10	3	-	-	1	-	2	-	16	32
Damage to property and to the environment	1	1	37	4	7	-	1	4	-	-	60	115
Public Order and other social code offences	-	-	2	1	-	-	-	-	-	-	11	14
Road and Traffic Offences (NEC)	5	-	1,470	214	-	-	9	77	2	1	741	2,519
Offences Against Government, justice procedures and organisation of crime	10	-	221	81	4	2	-	10	-	1	504	833
Offences not elsewhere classified (NEC)	96	-	396	233	19	-	1	44	7	5	602	1,403
Total	376	2	3,094	1,090	51	2	26	272	264	17	3,795	8,989

	VERDICT											
FEMALE	Not Stated	Convicted/ Sen- tencing Postpone	Guilty and fined/ sentenced	Acquitted & Discharged	Case referred to Regional Mag	Cautioned	Convicted/ Sen- tencing Postpone	Dismissed for want of prosecution	Referred to HC	Stay of proceedings	Withdrawn	Total
Homicide Offences	1	-	3	2	-	-	-	3	8	-	16	33
Sexual Offences	1	-	-	1	-	-	-	-	-	1	-	3
Attempts/Threats to murder,Assaults, Harassments and related offences	-	-	3	5	-	-	-	-	5	-	10	23
Dangerous or negligent Acts	-	-	-	-	-	-	-	-	-	-	4	4
Kidnapping and related offences	-	-	-	-	-	-	-	-	2	-	-	2
Robbery, Extortion and hijacking offences	-	-	-	4	-	-	-	-	-	-	7	11
Burglary and related Offences	1	-	-	3	-	-	-	-	-	-	2	6
Theft and Related Offences	9	-	41	11	1	-	-	2	-	-	58	122
Fraud,Deception and related Offences	5	-	8	-	-	-	-	-	2	-	9	24
Controlled Drug Offences	6	-	16	14	1	-	-	-	1	-	12	50
Weapons and Explosives Offences	1	-	-	-	-	-	-	-	1	-	2	4
Damage to property and to the environment	-	-	6	1	-	-	-	-	-	1	4	12
Public Order and other social code offences	-	-	1	-	-	-	-	-	-	-	1	2
Road and Traffic Offences (NEC)	7	-	59	14	-	-	-	2	-	-	44	126
Offences Against Government, justice procedures and organisation of crime	1	-	6	3	-	-	-	-	1	-	16	27
Offences not elsewhere classified (NEC)	7	-	50	19	-	-	-	1	2	1	56	136
Total	39	0	193	77	2	0	0	8	22	3	241	585

Table A7: Number of Offences (principal) by Verdict and Sex of Accused, 2016(cont'd)

Table A7: Number of Offences (principal) by Verdict and Sex of Accused, 2016(cont'd)

	VERDICT											
Sex N/S	Not Stated	Convicted/ Sentencing Postpone	Guilty and fined/ sentenced	Acquitted & Discharged	Case referred to Regional Mag	Cautioned	Convicted/ Sentencing Postpone	Dismissed for want of prosecution	Referred to HC	Stay of proceedings	Withdrawn	Total
Homicide Offences	-	-	-	2	-	-	-	-	1	-	4	7
Sexual Offences	-	-	2	3	-	-	-	-	-	-	3	8
Attempts/Threats to murder,Assaults, Harassments and related offences	1	-	2	3	-	-	-	-	-	-	8	14
Dangerous or negligent Acts	-	-	1	-	-	-	-	-	-	-	-	1
Kidnapping and related offences	-	-	-	-	-	-	-	-	-	-	-	-
Robbery, Extortion and hijacking offences	2	-	-	2	-	-	-	-	-	-	4	8
Burglary and related Offences	2	-	-	1	-	-	-	-	-	-	-	3
Theft and Related Offences	6	-	8	6	-	-	-	-	-	-	13	33
Fraud,Deception and related Offences	-	-	2	-	-	-	-	1	1	-	-	4
Controlled Drug Offences	-	-	1	1	-	-	-	-	-	-	-	2
Weapons and Explosives Offences	-	-	2	-	-	-	-	-	-	-	2	4
Damage to property and to the environment	-	-	1	-	-	-	-	-	-	-	1	2
Public Order and other social code offences	-	-	-	-	-	-	-	-	-	-	-	-
Road and Traffic Offences (NEC)	-	-	30	8	-	-	-	2	-	-	13	53
Offences Against Government, justice procedures and organisation of crime	2	-	8	-	-	-	-	1	-	-	15	26
Offences not elsewhere classified (NEC)	29	-	8	3	-	-	-	1	-	-	14	55
Total	42	-	65	29	-	-	-	5	2	-	77	220

Table A7: Number of Offences by Verdict and Sex of Accused, 2016 (cont'd)

					VE	RDICT						
All sexes	Not Stated	Convicted/ Sentencing Postpone	Guilty and fined/ sentenced	Acquitted & Dis- charged	Case referred to Regional Mag	Cautioned	Convicted/ Sentencing Postpone	Dismissed for want of prosecution	Referred to HC	Stay of proceedings	Withdrawn	Total
Homicide Offences	22	-	38	43	-	-	-	25	204	-	107	439
Sexual Offences	3	-	174	139	3	-	5	22	25	6	296	674
Attempts/Threats to murder,Assaults, Harassments and related offences	6	-	72	85	1	-	-	30	14	-	406	614
Dangerous or negligent Acts	-	-	8	5	-	-	-	3	-	-	10	26
Kidnapping and related offences	-	-	3	-	-	-	-	-	8	1	3	15
Robbery, Extortion and hijacking offences	60	-	58	51	4	-	-	17	8	1	292	491
Burglary and related Offences	30	-	88	41	-	-	5	2	-	-	119	287
Theft and Related Offences	137	1	469	175	3	-	4	30	4	3	662	1,495
Fraud,Deception and related Offences	15	-	23	17	3	-	-	5	8	-	44	115
Controlled Drug Offences	25	-	112	56	9	-	-	9	2	-	72	285
Weapons and Explosives Offences	1	-	12	3	-	-	1	-	3	-	20	41
Damage to property and to the environ- ment	1	1	44	5	7	-	1	4	-	1	65	129
Public Order and other social code offences	-	-	3	1	-	-	-	-	-	-	12	16
Road and Traffic Offences (NEC)	12	-	1,559	236	-	-	9	81	2	1	798	2,699
Offences Against Government, justice procedures and organisation of crime	13	-	235	84	4	2	-	11	1	1	535	892
Offences not elsewhere classified (NEC)	132	-	454	255	19	-	1	46	9	6	672	1,596
Total	457	2	3355	1196	53	2	26	285	288	20	4113	9814

Table A8a: Number of accused by offence and verdict-2016

		VERDICT											
All sexes	Not Stated	Acquitted & Discharged	Convicted/ Sentencing Postpone	Guilty and Fined	Guilty and Sentenced	Committed to High Court	Case referred to Regional Mag	Cautioned	Dismissed for want of prosecution	Stay of proceedings	Withdrawn	Total	
Homicide Offences	22	43	-	31	7	204	-	-	25	-	107	439	
Sexual Offences	3	139	5	1	174	25	3	-	22	6	296	674	
Attempts/Threats to murder, Assaults,Harassments and related offences	6	85	-	1	71	14	1	-	30	-	406	614	
Dangerous or negligent Acts	-	5	-	7	1	-	-	-	3	-	10	26	
Kidnapping and related offences	-	-	-	2	1	8	-	-	-	1	3	15	
Robbery, Extortion and highjacking offences	60	51	-	2	56	8	4	-	17	1	292	491	
Burglary and related Offences	30	41	5	-	90	-	-	-	2	-	119	287	
Theft and Related Offences	137	175	5	8	468	4	3	-	30	3	662	1,495	
Fraud,Deception and related Offences	15	17	-	6	17	8	3	-	5	-	44	115	
Controlled Drug Offences	25	56	-	53	59	2	9	-	9	-	72	285	
Weapons and Explosives Offences	1	3	1	6	7	3	-	-	-	-	20	41	
Damage to property and to the environment	1	5	2	3	41	-	7	-	4	1	65	129	
Public Order and other social code offences	-	1	-	-	3	-	-	-	-	-	12	16	
Road and Traffic Offences (NEC)	12	236	9	1,122	438	2	-	-	81	1	798	2,699	
Offences Against Govt, justice procedures and organisation of crime	13	84	-	42	199	1	4	2	11	1	535	892	
Offences not elsewhere classified (NEC)	132	255	1	61	395	9	19	-	46	6	672	1,596	
Total	457	1,196	28	1,345	2,027	288	53	2	285	20	4113	9,814	

Table A8b: Percentage distribution of accused by offence and verdict-2016

				-		VER	DICT					
All sexes	Not Stated	Acquitted & Discharged	Convicted/ Sentencing Postpone	Guilty and Fined	Guilty and Sentenced	Committed to High Court	Case referred to Regional Mag	Cautioned	Dismissed for want of prosecution	Stay of proceedings	Withdrawn	Total
Homicide Offences	0.2	0.4	-	0.3	0.1	2.1	-	-	0.3	-	1.1	4.5
Sexual Offences	0.0	1.4	0.1	0.0	1.8	0.3	0.0	-	0.2	0.1	3.0	6.9
Attempts/Threats to murder ,Assaults,Harassments and related offences	0.1	0.9	-	0.0	0.7	0.1	0.0	-	0.3	-	4.1	6.3
Dangerous or negligent Acts	-	0.1	-	0.1	0.0	-	-	-	0.0	-	0.1	0.3
Kidnapping and related offences	-	-	-	0.0	0.0	0.1	-	-	-	0.0	0.0	0.2
Robbery, Extortion and hijacking offences	0.6	0.5	-	0.0	0.6	0.1	0.0	-	0.2	0.0	3.0	5.0
Burglary and related Offences	0.3	0.4	0.1	-	0.9	-	-	-	0.0	-	1.2	2.9
Theft and Related Offences	1.4	1.8	0.1	0.1	4.8	0.0	0.0	-	0.3	0.0	6.7	15.2
Fraud,Deception and related Offences	0.2	0.2	-	0.1	0.2	0.1	0.0	-	0.1	-	0.4	1.2
Controlled Drug Offences	0.3	0.6	-	0.5	0.6	0.0	0.1	-	0.1	-	0.7	2.9
Weapons and Explosives Offences	0.0	0.0	0.0	0.1	0.1	0.0	-	-	-	-	0.2	0.4
Damage to property and to the environment	0.0	0.1	0.0	0.0	0.4	-	0.1	-	0.0	0.0	0.7	1.3
Public Order and other social code offences	-	0.0	-	-	0.0	-	-	-	-	-	0.1	0.2
Road and Traffic Offences (NEC)	0.1	2.4	0.1	11.4	4.5	0.0	-	-	0.8	0.0	8.1	27.5
Offences Against Govt, justice pro- cedures and organisation of crime	0.1	0.9	-	0.4	2.0	0.0	0.0	0.0	0.1	0.0	5.5	9.1
Offences not elsewhere classified (NEC)	1.3	2.6	0.0	0.6	4.0	0.1	0.2	-	0.5	0.1	6.8	16.3
Total	4.7	12.2	0.3	13.7	20.7	2.9	0.5	0.0	2.9	0.2	41.9	100.0

Table A9: Distribution of accused by Verdict and Plea-2016

	VERDICT												
Plea	Not Stated	Case referred to Regional Mag	Cautioned	Convicted/ Sentencing Postpone	Dismissed for want of prosecution	Guilty and fined/ sentenced	Not Guilty	Referred to HC	Stay of proceedings	Withdrawn	Total		
N/S	40	-	-	-	-	3	-	-	-	5	48		
Except to prosecutor's authorities	-	-	-	-	-	1	-	-	-	-	1		
Guilty	26	-	2	14	15	2,162	67	3	2	326	2,617		
Not applicable	7	1	-	-	16	14	48	1	-	222	309		
Not Guilty	234	38	-	11	142	1,098	847	46	15	2,010	4,441		
Not yet taken	10	1	-	-	25	18	20	5	-	321	400		
Reserved	140	13	-	3	87	76	214	233	3	1,229	1,998		
Total	457	53	2	28	285	3,372	1,196	288	20	4,113	9814		

Table 10: Total distribution of accused by Verdict and Main sentence-2016

	SENTENCE														
Verdict	Not Stated	Extra Mural	Imprisonment Sentence	Corporal with suspended sent	Corporal Punishment	Custodial and Suspended sent	Custodial Sentence	Custodial with corporal punish	Fine	Fine With Custodial Sentence	Fine with Suspended Sentence	Imprisonment Sentence	Suspended Sentence	Withdrawn	Total
Not stated	456	-	-	-	-	-	-	-	-	-	-	-	-	1	457
Case referred to Regional Mag	53	-	-	-	-	-	-	-	-	-	-	-	-	-	53
Cautioned	2	-	-	-	-	-	-	-	-	-	-	-	-	-	2
Convicted/Sentencing Postpone	4	-	-	1	-	-	12	1	8	-	-	-	2	-	28
Dismissed for want of prosecution	285	-	-	-	-	-	-	-	-	-	-	-	-	-	285
Guilty and fined/sentenced	186	1	4	342	33	27	546	100	1,514	52	138	75	354	-	3,372
Discharged	1,189	-	-	1	-	-	3	-	-	-	-	-	-	3	1,196
Referred to HC	288	-	-	-	-	-	-	-	-	-	-	-	-	-	288
Stay of proceedings	20	-	-	-	-	-	-	-	-	-	-	-	-	-	20
Withdrawn	4,094	-	-	-	-	-	-	-	1	-	-	-	-	18	4,113
Total	6,577	1	4	344	33	27	561	101	1,523	52	138	75	356	22	9,814

		TIME LAPSED											
Verdict	1-34	31-90	91-180	181-270	271-365	366+	Not Stated	Total					
N/S	5	4	5	6	7	29	38	94					
Acquitted & Discharged	48	67	99	81	84	351	108	838					
Case referred to Regional Mag	1	2	6	3	1	12	6	31					
Cautioned	-	-	2	-	-	-	-	2					
Convicted/ Sentencing Postpone	1	4	3	2	1	10	3	24					
Dismissed for want of prosecution	25	23	31	21	9	79	42	230					
Guilty and Fined/sentenced	701	575	315	186	200	575	460	3,012					
Committed to High Court	14	6	10	6	20	117	31	204					
Stay of proceedings	1	1	-	1	1	10	2	16					
Withdrawn	284	390	447	348	271	996	407	3,143					
Total	1,080	1,072	918	654	594	2,179	1,097	7,594					

Table 11: Total number of cases by verdict and length of time elapsed from initial filing to final decision-2016

Table 12: Cases disposed by offence and elapsed time from initial filing to final Decision-2016

		TIME LAPSED									
Verdict	1-34	31-90	91-180	181-270	271-365	366+	Not Stated	Total			
Homicide Offences	15	15	23	12	18	168	49	300			
Sexual Offences	19	51	63	58	56	304	69	620			
Attempts/Threats to murder, ,Assaults, Harassments and related offences	33	59	78	68	50	158	82	528			
Dangerous or negligent Acts	5	4	4	0	1	6	6	26			
Kidnapping and related offences	1	2	1	3	2	0	0	9			
Robbery, Extortion and hijacking offences	6	15	17	13	17	102	50	220			
Burglary and related Offences	13	11	13	20	12	58	33	160			
Theft and Related Offences	91	94	92	61	61	266	146	811			
Fraud, Deception and related Offences	11	7	10	5	2	20	17	72			
Controlled Drug Offences	29	33	23	8	15	41	27	176			
Weapons and Explosives Offences	5	1	2	1	3	8	4	24			
Damage to property and to the environment	18	15	13	12	12	33	7	110			
Public Order and other social code offences	2	1	1	2	2	4	0	12			
Road and Traffic Offences (NEC)	522	494	287	201	189	581	385	2,659			
Offences Against Government, justice procedures and organisation of crime	179	164	134	82	56	124	89	828			
Offences not elsewhere classified (NEC)	131	106	157	108	98	306	133	1,039			
Total	1,080	1,072	918	654	594	2179	1,097	7,594			

42

Appendix B

CRIME STATISTICS CLASSIFICATION CODES

HOMICIDE OFFENCES

0101 MURDER/MANSLAUGHTER/INFANTICIDE

- 0111 Murder
- 0112 Manslaughter
- 0113 Infanticide

0102 DANGEROUS DRIVING LEADING TO DEATH

- 0121 Manslaughter (traffic fatality)
- 0122 Dangerous driving causing death
- 0123 Causing death by drunken driving

SEXUAL OFFENCES

021 RAPE AND SEXUAL ASSAULT

- 0211 Rape of a male or female
- 0212 Defilement of a boy or girl less than 17 years old
- 0213 Sexual offence involving mentally impaired person
- 0214 Aggravated sexual assault
- 0215 Sexual assault (not aggravated)

022 OTHER SEXUAL OFFENCES

- 0221 Incest
- 0222 Child pornography offences
- 0223 Child pornography obstruction of warrant
- 0224 Gross indecency
- 0225 Attempted Rape

ATTEMPTS/THREATS TO MURDER, ASSAULTS, HARASSMENTS AND RELATED OFFENCES

031 ATTEMPTS/THREATS TO MURDER

- 0311 Murder-attempt
- 0312 Murder-threat (threat to kill)

0320 ASSAULTS

- 03201 Assault causing harm
- 03202 Poisoning
- 03203 Assault or obstruction of Garda/official, resisting arrest
- 03204 Minor assault
- 03205 Indecent assault on boy(s) under 14 years
- 03206 Indecent assault on females
- 03207 Assault O.A.B.H
- 03208 Assault common
- 03209 Common nuisance
- 03210 Other assaults
- 03211 Grievous harm
- 03212 Assault Police Officer
- 0330 03213 Assaulting person on duty

HARASSMENT AND RELATED OFFENCES

- 03301 Harassment, stalking, threats
- 03302 Coercion
- 03303 Menacing phone calls

- 03304 Incitement to hatred offences
- 03305 Demanding payment of debt causing alarm
- 03306 Use of insulting language

DANGEROUS OR NEGLIGENT ACTS

0410 DANGEROUS OR NEGLIGENT OPERATION OF A VEHICLE

- 04101 Dangerous driving causing serious bodily harm
- 04102 Driving/In charge of a vehicle while over legal alcohol limit
- 04103 Driving/In charge of a vehicle under the influence of drugs
- 04104 Dangerous/careless driving and motorway offences
- 04105 Speeding
- 04106 Causing death by leaving motor vehicle on a road

0420 042 OTHER DANGEROUS OR NEGLIGENT ACTS

- 04201 Endangerment with potential for serious harm/death
- 04202 Abandoning a child, child neglect and cruelty
- 04203 Unseaworthy/Dangerous use of boat or ship
- 04204 False alarm/Interference with aircraft or air transport facilities
- 04205 Endangering traffic offences
- 04206 Reckless and Negligent Acts

KIDNAPPING AND RELATED OFFENCES

0510 051 FALSE IMPRISONMENT, ABDUCTION

- 05101 False Imprisonment
- 05102 Abduction of person under 16 years of age
- 05103 Abduction

ROBBERY, EXTORTION AND HIGHJACKING OFFENCES

0610 ROBBERY

- 06101 Robbery of an establishment or institution
- 06102 Robbery of cash or goods in transit
- 06103 Robbery from the person
- 06104 Armed Robbery
- 06105 Attempted Robbery

0620 EXTORTION OFFENCES

06201 Blackmail, extortion

0630 HIJACKING OFFENCES

06301 Carjacking, high jacking/unlawful seizure of aircraft/vessel

BURGLARY AND RELATED OFFENCES

0710 BURGLARY

- 07101 Aggravated burglary
- 07102 Burglary (not aggravated)
- 07103 Possession of an article (with intent to burgle, steal, demand)
- 07104 Burglary and theft
- 07105 Burglary

THEFT AND RELATED OFFENCES

0810 THEFT/TAKING OF VEHICLE AND RELATED OFFENCES

- 08101 Theft/Unauthorized taking of vehicle
- 08102 Interfering with vehicle (with intent to steal item or vehicle)
- 08103 Theft of a motor vehicle
- 08104 Theft of a motor vehicle using violence
- 08105 Theft of a motor vehicle using offensive weapon or firearms or threatening to use them
- 08106 Dealing in stolen motor vehicle or parts thereof
- 08107 Failure to report suspected stolen vehicle by motor dealer
- 08108 Selling or receiving a motor vehicle without document effecting such sale
- 08109 Failing to issue a declaration or certificate being a motor vehicle dealer
- 08110 Failing to present declaration or certificate being a motor vehicle purchaser
- 08111 Tempering with motor vehicle (Conceal or disguise identification)
- 08112 Failure to report the alteration or change of colour of a motor vehicle at registration office for amendment
- 08113 Driving motor vehicle without number plates or without satisfactory explanation
- 08114 Manufacturing instruments which may be in the commission of offence
- 08115 Making number plates or key for a person without seeing any identification for that person
- 08116 Breaking into motor vehicle
- 08117 Attempting to steal a motor vehicle
- 08118 Attempting to receive a stolen motor vehicle
- 08119 Conspiring with any other person in the commission of the offence
- 08120 Selling or assisting to sell a motor vehicle having reason to believe it is stolen

0820 THEFT (NOT VEHICLE)

- 08201 Theft from person
- 08202 Theft from shop
- 08203 Theft from vehicle
- 08204 Theft/Unauthorized taking of a pedal cycle
- 08205 Theft of, or interference with, mail, postal matter
- 08206 Theft of other property
- 08207 Theft common
- 08208 Store breaking and theft
- 08209 Theft by agent
- 08210 Theft by person in public service
- 08211 Theft by servant and clerk
- 08212 Theft from a person
- 08213 Theft of a postal matter
- 08214 House breaking and theft
- 08215 Stealing goods in transit

0830 HANDLING STOLEN PROPERTY

08301 Handling/ carrying or possession of stolen property08302 In possession of property stolen outside Botswana08303 Receiving stolen property

FRAUD, DECEPTION AND RELATED OFFENCES

0910 FRAUD, FORGERY AND FALSE INSTRUMENT OFFENCES

- 09101 Fraud, deception, false pretence offences
- 09102 Forging an instrument to defraud
- 09103 Possession of an article for use in fraud, deception or extortion
- 09104 Falsification of accounts
- 09105 Offences under the Companies Act
- 09106 Offences under the Investment Intermediaries Act
- 09107 Offences under the Stock Exchange Act
- 09108 Forging licenses
- 09109 Forgery and uttering
- 09110 Making documents without authority
- 09111 Alter document without authority

0920 OTHER FRAUD

- 09201 Money laundering
- 09202 Embezzlement
- 09203 Fraud against the country
- 09204 Importation/Sale/Supply of tobacco
- 09205 Fraudulent appropriation of power

0930 COUNTERFEITING CURRENCY AND RELATED OFFENCES

09301 Counterfeiting notes and coins

0940 CORRUPTION

- 09401 Corruption (involving public office holder)
- 09402 Official corruption
- 09403 Removal of property under lawful seizure

CONTROLLED DRUG OFFENCES

1010 IMPORTATION/MANUFACTURE OF DRUGS

- 10101 Importation of drugs
 - 10102 Cultivation or manufacture of drugs

1020 POSSESSION OF DRUGS

- 10201 Possession of drugs for sale or supply
- 10202 Possession of drugs for personal use

1030 OTHER DRUG OFFENCES

- 10301 Forged or altered prescription offences
- 10302 Failure to produce order, prescription, or drug book for inspection
- 10303 Possessing or using a habit forming drug
- 10304 Failure to comply with conditions of drug permit or license
- 10305 Dealing in habit forming drugs
- 10306 Obstruction under the Drugs Act
- 10307 Cause death through intoxicating drugs

WEAPONS AND EXPLOSIVES OFFENCES

1110 EXPLOSIVES, CHEMICAL WEAPONS OFFENCES

- 11101 Causing an explosion
- 11102 Making of explosives
- 11103 Possession of explosives
- 11104 Chemical weapons offences

1120 FIREARMS OFFENCES

- 11201 Discharging a firearm
- 11202 Going armed in public
- 11203 Owning an arm without license
- 11204 Failure to comply with the demands of production of arm license or certificate
- 11205 Dangerous acts with arms
- 11206 Having in possession arms or ammunition while convicted of offence under this act
- 11207 Making false statement for the purpose of procuring registration as an arm dealer
- 11208 Making false entry in an arm dealers registry
- 11209 Failing to keep an arm or ammunition under safe custody
- 11210 Failure to report lost or stolen arm/ammunition
- 11211 Importing arms or ammunition without permit
- 11212 Exporting arms or ammunition without permit
- 11213 Possessing unregistered arms or ammunitions
- 11214 Selling arm or ammunition
- 11215 Disposing arms or ammunitions
- 11216 Transferring arms or ammunitions
- 11217 Manufacturing arms or ammunitions without Manufacturer' license
- 11218 Possessing special types of arms or ammunition
- 11219 Importing arms or ammunitions of war without permit
- 11220 Possessing unregistered arms or ammunition of war without permit
- 11221 Owning an arm or ammunition of war/arm without license
- 11222 Use of arms to resist arrest

1130 OFFENSIVE WEAPONS OFFENCES (NEC)

11301 Possession of offensive weapons (not firearms)

1140 FIREWORKS OFFENCES

11401 Fireworks Offences (for sale, IGNITING etc.)

DAMAGE TO PROPERTY AND TO THE ENVIRONMENT

1210 CRIMINAL DAMAGE

- 12101 Arson
- 12102 Criminal damage (not arson)
- 12103 Malicious injury to property

1220 ENVIRONMENTAL DAMAGE

12201 Litter offences

PUBLIC ORDER AND OTHER SOCIAL CODE OFFENCES

1310 DISORDERLY CONDUCT

- 13101 Affray/Riot/Violent disorder
- 13102 Public order offences
- 13103 Drunkenness offences
- 13104 Air rage-disruptive or drunken behaviour on aircraft

1320 TRESPASS OFFENCES

- 13201 Forcible entry and occupation (not burglary)
- 13202 Trespass on lands or enclosed areas
- 13203 Criminal trespass

1330 LIQUOR LICENSING OFFENCES

- 13301 Failure to keep register being a hotel liquor license premises
- 13302 Carrying on other businesses on licensed premises
- 13303 Altering licensed premises without approval by the licensing authority
- 13304 Selling intoxicating liquor without license
- 13305 Selling liquor to young persons
- 13306 Obstructing a health inspector to carry out his/her duty
- 13307 Selling intoxicating liquor to a drunken person
- 13308 Procuring drink for drunken person
- 13309 Making a false entry or statement in a hotel register
- 13310 Departing from licensed premises without paying
- 13311 Drinking liquor in a bottle store or on a prohibited area
- 13312 Failure to provide meals and accommodation being a hotel keeper
- 13313 Obstruct/resist licensed premises to be closed by authorised person
- 13314 Refusing to leave licensed premises
- 13315 Adulterating liquor
- 13316 Permitting licensed premises to be a brothel
- 13317 Making business or trading without a license/certificate
- 13318 Willingly making a false statement in a document
- 13319 Keeping wholesale quantities of intoxicating liquor on licensed premises
- 13320 Other Liquor licensing offences
- 13321 Other Registered clubs offences
- 13322 Other restaurant offences
- 13323 Operating beyond stipulated hours

1340 PROSTITUTION OFFENCES

- 13401 Brothel keeping
- 13402 Organization of prostitution
- 13403 Prostitution, including soliciting etc.

1350 REGULATED BETTING/MONEY, COLLECTION/TRADING OFFENCES

- 13501 Offences under the Betting Acts
- 13502 Collecting money without permit, unauthorized collection
- 13503 Offences under Gaming and Lotteries Acts
- 13504 Permit/License offences for casual/street trading

1360 SOCIAL CODE OFFENCES (NEC)

13601 Bestiality

- 13602 Indecency
- 13603 Allowing a child (under 16 years) to beg
- 13604 Bigamy
- 13605 Begging
- 13606 Rogues and vagabonds

ROAD AND TRAFFIC OFFENCES (NEC)

1410 DRIVING LICENCE/INSURANCE OFFENCES

- 14101 Driving license-failure to have, produce, etc.
- 14102 Insurance-failure to have, produce, display, etc.
- 14103 Driving an unlicensed motor vehicle.
- 14104 Failure to display road license.

1420 VEHICLE TAX/REGISTRATION OFFENCES

- 14201 Owning or driving unregistered motor vehicle
- 14202 Misuse of Trade License
- 14203 Failure to comply with conditions of motor dealer's license

1430 ROADWORTHINESS/REGULATORY OFFENCES

- 14301 Misuse of trailers, weight and other offences
- 14302 Obstruction under Road Traffic Acts
- 14303 Driving motor vehicle with worn out tires
- 14304 Driving motor vehicle with insufficient hand brake
- 14305 Driving motor vehicle with insufficient foot brake
- 14306 Drawing a trailer with inefficient braking foot brake
- 14307 Drawing motor vehicle not equipped with mudguard
- 14308 Driving motor vehicle with defective warning device
- 14309 Riding a bicycle with defective warning device
- 14310 Driving motor vehicle with shattered windscreen
- 14311 Driving motor vehicle with defective wipers
- 14312 Driving motor vehicle without mirrors, speedometer, fuel cap
- 14313 Driving motor vehicle with defective head lamps
- 14314 Driving motor vehicle with defective park lamps
- 14315 Driving motor vehicle with defective rear/tail lamps
- 14316 Driving motor vehicle with defective stop lights
- 14317 Driving motor vehicle with defective registration lamps
- 14318 Riding a bicycle at night without lamps
- 14319 Operating an animal drawn vehicle without a lamp
- 14320 Driving a motor vehicle with defective indicator
- 14321 Driving a motor vehicle with height exceeding 4.1 meters
- 14322 Riding bicycle on a dangerous position
- 14323 Failure to keep record of the driver
- 14324 Spanning more than two donkeys abreast
- 14325 Walking along / across the road in a dangerous manner
- 14326 Making noise / sounding instrument for the purpose of touting
- 14327 Permitting incompetent person to drive animal drawn vehicle
- 14328 Leaving animal drawn vehicle unattended

- 14329 Failure to stop at a level crossing
- 14330 Failure to close the gate
- 14331 Ungazzeted identification plates
- 14332 Carrying passengers while a learner
- 14333 Failure to display red letter L
- 14334 Failure to obey warning sign on projecting loads overloading goods
- 14335 Carrying goods or passengers in a manner likely to obscure driver's view.
- 14336 Driving motor vehicle exceeding 10.5 meters during prohibited hours
- 14337 Failure to wear a protective helmet
- 14338 Failure to display number plates
- 14339 Driving a motor unaccompanied whilst a learner
- 14340 Permitting unlicensed person to drive
- 14341 Carrying a passenger, animal or article in front of a motor cycle driver
- 14342 Riding a motor vehicle in a dangerous position
- 14343 Causing damage to a motor vehicle
- 14344 Tampering with a motor vehicle
- 14345 Taking a motor vehicle without authority
- 14346 Leaving a motor vehicle unattended
- 14347 Obstructing a police officer
- 14348 Applying for a license without disclosing endorsement
- 14349 Failure to obey police direction or signal
- 14350 Failure to obey traffic signs or signals
- 14351 Careless driving (other vehicles)
- 14352 Reckless Driving (other vehicles)
- 14353 Drunken driving of other vehicles (not motor vehicles)
- 14354 Fraudulent use of imitated plates document or mark
- 14355 Giving false information to public servant
- 14356 Failure to stop and report an accident
- 14357 Failure to provide breath or blood specimen
- 14358 Leaving cattle unattended on main road
- 14359 Playing games obstructing road ushers
- 14360 Lead, drive animal or vehicle on foot path
- 14361 Fraudulent application for driving license
- 14362 Failure to stop and report a fatal accident
- 14363 In charge of a motor vehicle whilst unfit through drinks
- 14364 Reckless drinking (motor vehicle)
- 14365 Using a motor vehicle in such condition as to constitute danger to the public
- 14366 Traffic in obscene publication
- 14367 Driving while disqualified
- 14368 Other road offences
- 14369 Careless and inconsiderate Driving

1440 ROAD TRANSPORT/PUBLIC SERVICE VEHICLE OFFENCES

- 14401 Road Transport carriage of goods offences
- 14402 Overloading passengers in a P.S.V
- 14403 Using a P.S.V without a P.S.V driving license
- 14404 Operating P.S.V in unhygienic condition

- 14405 Driving a P.S.V without a fire extinguisher
- 14406 Conducting without conducting P.S.V
- 14407 Driving P.S.V without P.S.V driving license
- 14408 Driving P.S.V without due care and attention
- 14409 P.S.V reckless driving
- 14410 Disobeying P.S.V. driver /conductor not to enter because it is full
- 14411 Public Service Vehicle offences
- 14412 Light rail offences (Luaus)

OFFENCES AGAINST GOVERNMENT, JUSTICE PROCEDURES AND ORGANISATION OF CRIME 1510 OFFENCES AGAINST GOVERNMENT AND ITS AGENTS

- 15101 Treason
- 15102 Breaches of Offences Against the State Acts
- 15103 Breaches of Official Secrets Act
- 15104 Impersonating member of An Garda Síochána
- 15105 Electoral offences including personation
- 15106 Public mischief-annoying phone calls, wasting police time
- 15107 Criminal Assets Bureau offences
- 15108 Non-compliance with Garda direction
- 15109 Destruction of statutory document
- 15110 Traffic in obscene publication
- 15111 Abuse of office
- 15112 False assumption of authority
- 15113 False information to a public officer
- 15114 Personating persons employed in public service
- 15115 Tampering with public officers
- 15116 Undermining authority of a public service
- 15117 Refusal to be searched by authorized person
- 15118 Holding any interest without permission from the minister
- 15119 Possession of stamp dye
- 15120 Wearing nurses uniform
- 15121 Failure to disclose conflict of interest
- 15122 Failure to explain standard of living/possession of unexplained property
- 15123 Failure to pay compensation/wages
- 15124 Failure to provide necessities

1520 ORGANISATION OF CRIME AND CONSPIRACY TO COMMIT CRIME

- 15201 Criminal organization offences (organized crime)
- 15202 Conspiracy to commit a crime

1530 PERVERTING THE COURSE OF JUSTICE

- 15301 Perjury
- 15302 Interfering with a jury (embracery)
- 15303 Assisting offenders
- 15304 Public mischief, pervert course of justice, conceal offence
- 15305 Obstructing court officers

- 15306 Destroying evidence
- 15307 Interfering with a witness

1540 OFFENCES WHILE IN CUSTODY AND RELATED OFFENCES

- 15401 Escape or help to escape from custody
- 15402 Prison offences
- 15403 Attempt from lawful custody

1550 BREACH OF JUSTICE/COURT ORDER

- 15501 Breach of Domestic Violence Order (protection, safety, barring)
- 15502 Breach of the peace
- 15503 Breach of bail
- 15504 Failure to comply under Sex Offenders Act
- 15505 Breach of order under Family Law Act
- 15506 Dealing in any assets subject to an order of the court
- 15507 Other failure to comply with court order, jury summons, warrant etc.

OFFENCES NOT ELSEWHERE CLASSIFIED (NEC)

1610 IMPORTATION/CONTROL/WELFARE OF ANIMALS OFFENCES

- 16101 Illegal importation of animals
- 16102 Control of horses offences
- 16103 Dog ownership offences (license, control etc.)
- 16104 Injuring animals
- 16105 Killing animals with intent to steal
- 16106 Unlawful wounding
- 16107 Offences against animals
- 16108 Non-reporting of matimela
- 16109 Unlawful importation or possession on acquisition of ivory

1620 FISHERIES/MARITIME OFFENCES

16201 Breaches of fishing quota/related regulation

1630 USE OF DATA, ELECTRONIC COUNTERFEIT AND BROADCASTING OFFENCES

- 16301 Unauthorized accessing of data
- 16302 Recording, possession, distribution of counterfeit material
- 16303 Unauthorized broadcasting and illegal signal reception

1640 IMMIGRATION OFFENCES/ CARRIER LIABILITIES

- 16401 Overstaying in Botswana
- 16402 Making a contradictory statement for the purpose of entering Botswana
- 16403 Unlawful entry in Botswana
- 16404 Failure to comply with visit conditions
- 16405 Failure to transmit residential permit to the board
- 16406 Failure to transmit residential permit to the minister
- 16407 Re- entering Botswana as a prohibited immigrant
- 16408 Aiding or abetting unlawful entry
- 16409 Forging certificates or documents for the purpose of entering Botswana
- 16410 Uttering or using false certificate or document for the purpose of entering Botswana
- 16411 Unlawful possession of residential permit
- 16412 Delivering residential permit, passport or other I.D document for the use by other person
- 16413 Forging or altering unlawfully a residential permit, passport or any I.D document

1650 STOCK THEFT

- 16501 Duty to ascertain bonafides of seller of stock
- 16502 Trespass with intent to steal
- 16503 Night delivery of stock
- 16504 Making false statement in a certificate
- 16505 Failure to produce removal certificate
- 16506 Tampering with stock or produce
- 16507 Possession of stolen stock
- 16508 Dealing in stolen stock or produce
- 16509 Stealing stock or produce

1660 PRECIOUS STONES OFFENCES

- 16601 Failure to report discovery of precious stones
- 16602 Entering any protection area when the exclusion order is still in force
- 16603 Making false statement in order to apply for dealers license or permit
- 16604 Signing false notes of sale and purchase
- 16605 Dealing in rough or uncut precious stone to keep register of transaction
- 16606 Failure to deliver picked or found precious stone to the police station
- 16607 Dealing in precious stones during night time, Sunday or holidays
- 16608 Making false declaration of discovery of precious stones
- 16609 Placing of precious stones where not naturally found
- 16610 Unlawful dealing in and possession of rough or uncut precious stones
- 16611 Purchases from or sale to unauthorized person
- 16612 Failure to report imported precious stone in the district
- 16613 Unlawful mining

1670 MISCELLANEOUS OFFENCES

- 16701 Abortion
- 16702 Procuring or assisting in abortion
- 16703 Concealment of birth
- 16704 Destroying/Disposing of a dead body
- 16705 Pawn broking offences
- 16706 Offences in connection with rail travel
- 16707 Employment permit offences (relating to non-Batswana national)
- 16708 Idle and disorderly person
- 16711 Cheating
- 16712 Entering dwelling with intent to commit offence
- 16713 Obtaining by false pretences
- 16715 Attempt to commit an offence
- 16716 Unnatural offence
- 16717 Accessory after fact
- 16718 Demanding property with menace
- 16719 Attempt to procure abortion
- 16720 Attempt to commit unnatural offence
- 16721 Issuing cheque with no funds

Private Bag 0024, Gaborone.______ Tel: 3671300 Fax: 3952201Toll Free: 0800 600 200 E-mail: info@statsbots.org.bw Website: http://www.statsbots.org.bw

Crime Statistics Report 2016

ISBN 978-99968-435-9-4 968-435-9-4